

HOLLYWOOD DIPLOMAT RESORT AND SPA

Parking Utilization Study

December 3, 2015



Tables

Table 1: Parking Ratios Approved in the Master Plan	2
Table 2: Existing Parking Supply Summary	2
Table 3: Parking Supply Allocation by Code	3
Table 4: Maximum Daily Peak Parking Occupancy Data by Month	4
Table 5: Parking Adequacy Summary (Excluding Condominium)	6
Table 6: Off-Street Parking Code Review	6
Table 7: Proposed Amendment to Diplomat Planned Development Parking Ratios	7
Table 8: Percentage of Proposed Parking Supply by Land Use	7

Appendices

Appendix A – Existing Requirements and Parking Supply

Appendix B - Parking Occupancy and Event Data

OVERVIEW

Thayer Lodging Group, Inc., through THI VI Diplomat Holdings LLC (Owner), retained the services of Kimley-Horn and Associates, Inc. (Kimley-Horn) to perform a Parking Utilization Study at the Diplomat Resort and Spa (Diplomat), located at 3555 South Ocean Drive in Hollywood, Florida. The Parking Utilization Study evaluated the existing parking supply and demand conditions at the Diplomat to compare and redefine appropriate parking requirements by land use to meet parking demands of the existing and potential future development. The study was conducted in support of the Owner's application to amend the Alternative Parking Standards of the Planned Development Master Plan approved through Ordinance No. O-2000-31, Exhibit D.

Parking utilization data was obtained and reviewed for a four year period, between July 2011 and July 2015. Data was reviewed to identify parking adequacy patterns and verify the amount of parking currently required under normal operating conditions as well as during scheduled events occurring near and at the hotel. Results of this analysis concluded that the adopted parking requirements for the existing land uses associated with the Diplomat are higher than the actual demand generated for this site. The result is a large portion of the site designated for parking under the existing code is underutilized, even during peak times of the year with scheduled events occurring at the hotel.

Findings of this study recommend modifying the parking requirements for the 'Hotel Banquet Facilities' land use parking ratios adopted through Ordinance No. O-2000-31, Exhibit D. The proposed amendment reduces the existing 1 space per 60 square foot (SF), at a 65% accessory use reduction, to a proposed 1 space per 400 SF, with no accessory use reduction. The proposed change would reduce the total required number of parking spaces for the hotel banquet facilities land use from 1,394 spaces to 322 spaces, a difference of 1,072 parking spaces. The reallocation of the existing 1,072 underutilized parking spaces would be available to support future development under the existing code requirements.

The following sections detail the existing conditions evaluation, parking occupancy assessment, and land use code evaluation conducted for this study to support the proposed change.

EXISTING CONDITIONS

EXISTING LAND USES AND PARKING REQUIREMENTS

The existing parking supply for the Diplomat Resort and Spa is divided among multiple parking garages, including two levels of parking beneath the hotel, four levels of parking adjacent to the banquet hall/place of assembly, and eight levels of parking in two garages on the west side of Ocean Drive ("Landing Garages").

The parking beneath the hotel and banquet hall/place of assembly contains valet only parking spaces. The Landing Garages contains approximately 60,000 SF of retail area and provides only self-parking spaces. The resort contains 998 rooms and over 200,000 SF of banquet hall/place of assembly space.

The Diplomat Oceanfront residential tower, located north of the Diplomat Resort and Spa, at 3535 South Ocean Drive, is excluded from this parking study understanding the tower's parking garage is reserved for residents only.

Table 1 summaries the existing land uses and parking requirements within the approved master plan, as part of Ordinance No. O-2000-31, Exhibit D.

Table 1: Parking Ratios Approved in the Master Plan

Use	Size	Standard per Adopted Master Plan	No. of Required Parking Spaces (1)
Hotel	1,000 rooms	0.68 spaces per room (2)	680 Spaces
Hotel Food/Beverage	14,616 SF	1 per 100 SF x 65% (3,4)	95 Spaces
Hotel Nightclub/Lobby Bar	6,593 SF	1 per 60 SF of floor area available for seating or dancing x 65% (4)	71 Spaces
Hotel Offices	15,582 SF	1 space per 250 SF x 65%	41 Spaces
Hotel Banquet Facilities	128,700 SF	1 space per 60 SF of area available for seating x 65%	1,394 Spaces
Retail (west of A1A)	60,639 SF	1 space per 220 SF	276 Spaces
Retail (east of A1A) At Hotel	1,508 SF	1 space per 220 SF x 65%	4 Spaces
Condominiums	135 Units	1.5 spaces per unit plus 1 space per 5 units (guest)	230 Spaces
Total required pa	arking of all uses		2,791
	required parking g condominiums		2,561

Notes to Parking Requirements:

- (1) All amounts rounded to nearest whole number.
- (2) Based upon ITE Parking Generation Manual.
- (3) Footage shown is gross including Kitchen/Circulation area.
- (4) These spaces are accessory uses within the Hotel and are charged at 65% of the normal Hollywood parking standards.
- (5) Includes 67,000 S.F. of leasable area.
- (6) 70% of this parking will be self-park. The ratio of valet to self-park may vary and is subject to Hotel Operations.

EXISTING PARKING SUPPLY

Table 2 is a summary of the existing parking supply matrix provided on Sheet A4.00 Level P-1 Parking floor plans (parking level beneath hotel).

Table 2: Existing Parking Supply Summary

Location	No. of Spaces	No. of Spaces Excluding Condominium Parking
Hotel Parking	326	326
Condo Parking	230	-
Convention Center Parking	735	735
Landing Garages	1,505	1,505
Total	2,796	2,566

For the purposes of this study, the parking supply considered will be based on the existing parking plans excluding condominium parking (Table 2) at a total of 2,566 existing parking spaces, five parking spaces over the required amount. Reference <u>Attachment A – Existing Requirements and Parking Supply</u> for documents related to this section and provided by the Owner.

EXISTING PARKING SUPPLY ALLOCATION BY LAND USE

The primary use at the Diplomat is the hotel and associated commercial/retail amenities. The hotel banquet hall use within the Diplomat is considered an accessory use of the hotel, used primary by event guest staying at the hotel. Per the existing parking requirements, outlined in Table 1 the required number of parking spaces for the hotel banquet hall accounts for over 54% of the total required parking supply for the site.

The percentage of the parking supply allocated specifically to the hotel banquet facility use is representative of a demand more consistent to what would be expected for a primary use rather than an accessory use. Table 3 outlines the percentages of the required parking supply allocated for each land use per the existing code.

Adopted Master Plan No. of Required Percentage of Use Size Unit Parking Rate Parking Spaces (1) Supply by Use 0.68 spaces per 1,000 Rooms 680 Hotel **Spaces** 26.6% room (2) 1 per 100 SF x SF 95 Hotel Food/Beverage 14,616 **Spaces** 3.7% 65% (3,4) 1 per 60 SF of floor area Hotel Nightclub/Lobby SF 6,593 available for 71 **Spaces** 2.8% Bar seating or dancing x 65% (4) 1 space per 250 SF **Hotel Offices** 15,582 41 1.6% **Spaces** SF x 65% 1 space per 60 SF **Hotel Banquet Facilities** 128,700 SF of area available 1,394 **Spaces** 54.4% for seating x 65% 1 space per 220 SF Retail (west of A1A) 60,639 276 10.8% Spaces Retail (east of A1A) at 1 space per 220 SF 1,508 4 **Spaces** 0.2% Hotel SF x 65% Total 2,561 Spaces 100.0%

Table 3: Parking Supply Allocation by Code

PARKING OCCUPANCY ASSESSMENT

Parking management data associated with past hotel occupancy, parking validations, parking revenue, parking garage floor plans, parking supply, employee information, and City of Hollywood approved parking requirements were reviewed as part of the parking occupancy assessment. All daily peak occupancy totals provided by the client and presented within this section represent total parking entry information and do not represent a specific peak occupancy time during the day, only total number of cars parked throughout the entire day. Turnover and exit data for the parking facilities was not available.

Total daily parking occupancy data was provided by AAA Parking for the Landing Garages (self-park) and the hotel and banquet hall parking garages (valet parking) from July 1, 2011 to November 30, 2014. The data excluded employee parking. The current parking operator, Townepark, provided daily parking occupancy data for the Landing Garages and hotel and banquet hall parking garages, inclusive of visitor, employee, and monthly parking, from December 1, 2014 through July 19, 2015.

An employee parking ratio was calculated using the employee parking percentages from the occupancy data provided between December 1, 2014 and July 19, 2015. An employee parking ratio of 30% was applied to the parking data provided for July 1, 2011 through November 30, 2014 to account for the missing employee parking data.

Starting January 1, 2015, Townepark began leasing up to 200 parking spaces to an adjacent property, on a temporary basis, to accommodate displaced parking at the adjacent site. These monthly parking spaces were excluded from the daily peak parking occupancy values understanding they are not associated with resort demand and are provided on a temporary basis.

To determine the maximum daily parking occupancy totals for each month the total number of valet, self-parking and employee parking occupancy counts per day were combined. The highest maximum daily peak parking occupancy by month, recorded between July 2011 and July 2015 was in May 2015, with a total of 1,738 recorded vehicles parking throughout the day. An average maximum daily peak of 1,083 was calculated over the four year period. Table 4 provides a summary by month of the maximum daily peak parking occupancy between July 1, 2011 and July 19, 2015.

Table 4: Maximum Daily Peak Parking Occupancy Data by Month

Year Month Parking Demand by Month 2011 July 1,069 August 941 September 981 October 941 November 1,044 December 1,066 2012 January 930 February 1,064 March 901 April 866 May 1,142 June 970
2011 July 1,069 August 941 September 981 October 941 November 1,044 December 1,066 2012 January 930 February 1,064 March 901 April 866 May 1,142 June 970
August 941 September 981 October 941 November 1,044 December 1,066 2012 January 930 February 1,064 March 901 April 866 May 1,142 June 970
September 981 October 941 November 1,044 December 1,066 2012 January 930 February 1,064 March 901 April 866 May 1,142 June 970
October 941 November 1,044 December 1,066 2012 January 930 February 1,064 March 901 April 866 May 1,142 June 970
November 1,044 December 1,066 2012 January 930 February 1,064 March 901 April 866 May 1,142 June 970
December 1,066 2012 January 930 February 1,064 March 901 April 866 May 1,142 June 970
2012 January 930 February 1,064 March 901 April 866 May 1,142 June 970
February 1,064 March 901 April 866 May 1,142 June 970
March 901 April 866 May 1,142 June 970
April 866 May 1,142 June 970
May 1,142 June 970
June 970
July 1,072
August 1,049
September 1,050
October 849
November 800
December 832
2013 January 830
February 940
March 830
April 1,065
May 1,678
June 1,198
July 1,188
August 1,416
September 992
October 909
November 1,206

	5 .	1 0 1 0
	December	1,048
2014	January	809
	February	873
	March	923
	April	887
	May	1,306
	June	1,139
	July	1,067
	August	1,336
	September	756
	October	982
	November	987
	December	1,417
2015	January	1,114
	February	1,233
	March	1,463
	April	1,431
	May	1,738
	June	1,572
	July	1,167
Average N	Maximum	
Daily Peal		1,083
(July 2011	1-July 2015)	

Days with significantly higher occupancy totals compared to the monthly average of 1,083 were evaluated individually to identify patterns in the demand. Not all recorded daily parking occupancy peaks occurred during known scheduled events at the hotel or during holidays as it would be assumed.

There are several examples within the four year period that demonstrate how the existing parking demand is lower than the required parking supply per code, specifically as it relates to the requirements for the hotel banquet facility. An example of how the parking demand onsite is less than what is required by code though a high attendance event was scheduled is demonstrated April 4-5, 2015. On April 4th and 5th there were two separate events held, one on each day. On April 4th a total of 5,735 people were recorded as using the hotel banquet facility and catering services and on April 5th a total of 1,925 people used the facilities. Both events parked the same number of vehicles, totaling 887 throughout the day, only 35% of the total parking supply.

One of the highest recorded hotel events that included the use of the banquet hall, catering services, and the hotel rooms were at full occupancy within the last four years occurred the week of January 26, 2015. A private conference for the Index group averaged 8,000 attendees over two days. During that week the total number of vehicles parked within one day peaked at 1,114. This assumes all vehicles that parked that day never left, as exit and turnover data was not recorded. This represents a worst case scenario. The total number of vehicles parked for the full day, during this event is lower than the 1,394 spaces required per code for the banquet facility land use, independent of the other uses for this site.

Both examples support the previous description of the banquet facility use on this site as not being the primary parking demand generator but an accessory use to the hotel, though it has the highest number of required parking spaces.

Table 5 provides a summary of parking adequacy comparing the existing parking supply to the required parking, maximum recorded daily peak, and average daily peak parking occupancy.

Table 5: Parking Adequacy Summary (Excluding Condominium)

	No. of Spaces	Parking Surplus
Required Parking	2,561	-
Existing Parking Supply	2,566	5
Maximum Recorded Peak Parking (May 2, 2015)	1,738	828
Average Daily Peak Parking (July 2011 – July 2015)	1,083	1,483

Under the existing parking requirements, even during peak season with the combination of scheduled events at the hotel, assuming all visitors, guests and employees who park stay the entire day there is still a parking supply surplus of 828 to 1,483 spaces minimum underutilized.

Reference <u>Appendix A – Existing Requirements and Parking Supply</u> and <u>Appendix B – Parking Occupancy and Event Data</u> for documents provided by the Owner related to this section.

OFF-STREET PARKING CODE REVIEW

Off-street parking codes within Florida's urban areas, with similar hotel and accessory use convention centers and banquet facility halls were reviewed to identify possible alternative parking generation rates to be applied to the Diplomat's banquet facility land use. City codes reviewed during this assessment included, Fort Lauderdale, Orlando, Naples, Sarasota, Miami Beach, Marco Island, Palm Springs, and Fort Myers. Of the municipalities reviewed, the City of Fort Lauderdale's off-street parking generation rate for the public assembly (Section 47.20) land use, inclusive of auditorium, civic and convention center uses, if applied to the Diplomat would accommodate the existing parking demands while providing flexibility for reallocation of the existing parking spaces for future development. Table 6 provides a comparison of both the City of Fort Lauderdale and City of Orlando off-street parking generation rates for comparable land use categories to the Diplomat's banquet facility use.

Table 6: Off-Street Parking Code Review

City Code	Land Use	Existing SF	Parking Rate	Required number of Spaces
Existing (Hollywood)	Hotel Banquet Facilities	128,700 SF	1 space per 60 SF of area available for seating x 65%	1,394
Fort Lauderdale	Place of assembly	128,700 SF	1 space per 400 SF gfa	322
Orlando	Convention Hall	128,700 SF	3.5-7.5 spaces per 1,000 SF of gfa	450

CONCLUSION

Results of this analysis concluded that the adopted parking requirements for the existing land uses associated with the Diplomat are higher than the actual demand generated for this site. The result is a large portion of the site designated for parking, under the existing code is underutilized, even during peak times of the year.

Findings of this study recommend modifying the parking requirements for the 'Hotel Banquet Facilities' land use parking ratios adopted through Ordinance No. O-2000-31, Exhibit D. The proposed amendment reduces the existing 1 space per 60 square foot (SF), at a 65% accessory use reduction, to a proposed 1 space per 400 SF, with no accessory use reduction. The proposed change would reduce the total required number of parking spaces for the hotel banquet facilities land use from 1,394 spaces to 322 spaces, a difference of 1,072 parking spaces. The reallocation of the existing 1,072 underutilized parking spaces would be available to support future development under the existing code requirements. Table 7 details the proposed amendment to the parking generation rate for the hotel banquet facility at the Diplomat.

Table 7: Proposed Amendment to Diplomat Planned Development Parking Ratios

Use	Size	Standard per Adopted Master Plan	No. of Required Parking Spaces (1)
Hotel	1,000 rooms	0.68 spaces per room	680 Spaces
Hotel Food/Beverage	14,616 SF	1 per 100 SF x 65%	95 Spaces
Hotel Nightclub/Lobby Bar	6,593 SF	1 per 60 SF of floor area available for seating or dancing x 65%	71 Spaces
Hotel Offices	15,582 SF	1 space per 250 SF x 65%	41 Spaces
Hotel Banquet Facilities	128,700 SF	1 space per 400 SF gross floor area	322 Spaces
Retail (west of A1A)	60,639 SF	1 space per 220 SF	276 Spaces
Retail (east of A1A) At Hotel	1,508 SF	1 space per 220 SF x 65%	4 Spaces
Condominiums	135 Units	1.5 spaces per unit plus 1 space per 5 units (guest)	230 Spaces
Total required par	king of all uses		1,719
	equired parking condominiums		1,489

With the proposed parking rate reduction the percentage of the parking supply allocated specifically to the hotel banquet facility use would be adjusted from 54% of the total parking supply to 22%. Table 8 outlines the percentages of the required parking supply allocated for each land use per the proposed parking code.

Table 8: Percentage of Proposed Parking Supply by Land Use

Use	Size	Unit		Required g Spaces	Percentage of Supply by Use
Hotel	1,000	Rooms	680	Spaces	45.7%
Hotel Food/Beverage	14,616	SF	95	Spaces	6.4%
Hotel Nightclub/Lobby Bar	6,593	SF	71	Spaces	4.8%
Hotel Offices	15,582	SF	41	Spaces	2.8%
Hotel Banquet Facilities	128,700	SF	1,394	Spaces	21.6%
Retail (west of A1A)	60,639	SF	276	Spaces	18.5%
Retail (east of A1A) at Hotel	1,508	SF	4	Spaces	0.3%
Total			2,561	Spaces	100.0%

As additional uses are developed onsite, the existing parking supply will continue to be shared among all uses associated with the Diplomat master plan to provide flexibility in managing demands generated at different times of the year by each use.

APPENDIX A

Existing Requirements and Parking Supply

EXCERPT OF EXHIBIT D OF ORDINANCE 0-2000-31

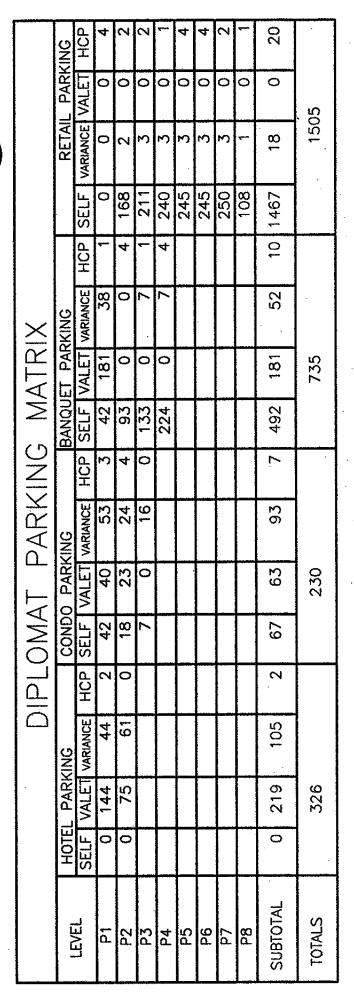
PARKING RATIOS APPROVED IN THE MASTER PLAN

USE	STANDARD PER CITY CODE	PROPOSED ALTERNATIVE STANDARD	NUMBER OF REQUIRED PARKING SPACES (1)
Hotel (1000 Rooms)	1 space per room (key)	.68 spaces per room (2)	680 Spaces
Hotel Food/Beverage (14,616 SF) (3)	1 per 100 SF x 65% (3,4)	Same	95 Spaces
Hotel Nightclub/Lobby Bar (6,593 SF)	1 per 60 SF of floor area available for seating or dancing x 65% (4)	Same	71 Spaces
Hotel Offices (15,582 SF)	1 space per 250 SF X 65%	Same	41 Spaces
Hotel Banquet Facilities (128,700 SF)	1 space per 60 SF of area available for seating X 65%	Same	1,394 Spaces
Retail (west of A1A) (60,639 SF) Gross	1 space per 220 SF	Same	276 Spaces
Retail (east of A1A) At Hotel (1,508 SF)	1 space per 220 SF X 65%	Same	4 Spaces
Condominiums (135 Units)	1.5 spaces per unit plus 1 space per 5 unites (guest)	Same	230 Spaces
Total of Revised Parking Required			2,791 Spaces

NOTES TO PARKING REQUIREMENTS:

- (1) All amounts rounded to nearest whole number.
- (2) Based upon ITE Parking Generation Manual.
- (3) Footage shown is gross including Kitchen/Circulation area.
- (4) These spaces are accessory uses within the Hotel and are charge at 65% of the normal Hollywood parking standards.
- (5) Includes 67,000 S.F. of leasable area.
- (6) 70% of this parking will be self-park. The ratio of valet to self-park may vary and is subject to Hotel Operations.

Attachment "F"



GRAND TOTAL ALL LEVELS : 2796



Debbie M. Orshefsky Tel. (954) 768-8234 Fax (954) 765-1477 OrshefskyD@gtlaw.com

April 23, 2014

Via Email

Mr. Jaye Epstein Director of Community Planning City of Hollywood 2600 Hollywood Boulevard, Room 315 Hollywood, FL 33022-9045

Re: Zoning Verification- Diplomat Hotel and Convention Center and Related Improvements (the "Diplomat")

Dear Jaye:

We are in the process of confirming the current zoning requirements applicable to the property comprising the Diplomat. The Diplomat is comprised of the parcels platted at OR Plat Book 158 Page 16, public records of Broward County, Florida (the "Property"). We are writing this letter to confirm the applicable zoning requirements for the Diplomat, with a particular focus on the applicable parking requirements.

Based upon review of City of Hollywood Commission approvals for the Property (collectively the "Approvals"), please confirm, in writing, the following:

- 1. The Property is zoned PD, as amended by PD amendments listed on the attached list of Approvals (Exhibit "A);
- 2. That the PD Amendment adopted via Ordinance O-2000-31, which includes Exhibit D, the PD Master Development Plan (Amended), reflects the current parking ratios and related requirements for the permitted uses within the Diplomat.

If you should have any questions or comments, please do not hesitate to contact me. Thank you for your prompt attention to this matter.

Very truly yours,

Debble M. Orshefsky, Esq.

Attachment

cc: Andria Wingett

TEL AVIV
TYSONS CORNER

FALL ALTASSEE

ALBARYS AMETITUWAN

ATLANTA

BENTAN

DALLAS

DELAWARE

DORTHARDS REAL HOUSTON

ESSENCE MALE

14 15-2577 11

MIAME

MEW BOOK

OBLANDO.

PHOENIX ROME

SACRAMINITO

SAN FRANCISCO SHANGHAI SILICON VALLO

CHANGE FRITTI

PALM BEACH COUNT ::

NEWVER

WASHINGTON, D.C.

WASHINGTON, D.C. WHILL IT AIM?

PA PRACATION OF A SECURITARY AND A SECUR

(10.0x1) v

EXHIBIT A

DIPLOMAT APPROVALS

Authorization/ Permit	Approval Date	Approval Number	
PD Amendment	6/03/98	Ordinance No. 0-98-13	
Commercial Flex.	6/03/98	Ordinance No. 0-98-13	
Design Review Approval	6/25/98	Resolution No. DR-98-21	
Design Review Approval (Retail)	12/08/98	Resolution No. DR-98-21A	
Design Review Approval (Ped. Bridge/ Beach Access)	4/22/99	Resolution No. DR-98-21B	
Plat Note Amendment	6/16/98	Recorded at BK 28589 PG 0995	
NVAL Amendment	4/06/99	Agreement pending	
Site Plan Approval	4/21/98	Resolution No. R-98-238	
Concurrency/ Vested Rights	4/21/98.	by letter dated 4/22/98	
Variance (Signage)	3/09/00	Resolution No. V 00-16 and letter approval	
Variance (Parking Spaces)	1/06/99	Resolution No. R-99-15	
Major Modification of the Site Plan	6/3/98	R-99-259	
PD Amendment	6/99	Ord. PO-99-17.	
PD Amendment	7/19/2000	Ord. O-2000-31 (PD-2000-26)	



CITY of HOLLYWOOD, FLORIDA

Department of Planning

2600 Hollywood Blvd. • Room 315 • P.O. Box 229045 • Hollywood, Florida 33022-9045 Phone (954) 921-3471 • Fax (954) 921-3347 • www.hollywoodfl.org

Jaye Epstein Director

May 19, 2014

LTR 14-035

GreenbergTraurig Debbie M. Orshefsky 401 East Las Olas Boulevard Suite 2000 Fort Lauderdale, FL 33301

Re:

Zoning Verification - Westin Diplomat Resort and Convention Center, 3555 South Ocean Drive.

To whom it may concern:

The present zoning classification for the above referenced property is Planned Development (PD) District, with a Future Land Use designation of Medium-High Residential. The PD Zoning District is intended to permit larger tracts of land under the unified control to be planned and developed as a whole (as a single operation or an approved series of operations) with a greater amount of flexibility by removing some of the detailed restrictions of conventional zoning. Planned Development Districts are recognized as serving the public interest. All parcels are located within the Hollywood Beach Community Redevelopment Agency. The adjacent property to the north is zoned High Multiple Residential District (RM-25), and to the south are zoned Low Intensity Commercial (C-1) and High Multiple Residential (RM-25).

Enclosed is a copy of Ordinance No.O-2000-31, which includes Exhibit D, the PD Master Development Plan (Amended), reflects the current parking ratios and related requirements for the permitted uses within the Diplomat.

There appears to be no open violation for the subject property. Permit history and violation information may be viewed at www.hollywoodfl.org under "Online Services." For information regarding Certificates of Occupancy contact the Building Division at (954) 921-3311.

Any modifications to the existing structure will require the issuance of Building Permits. The City of Hollywood requires any new construction or change of use to comply with all applicable codes and ordinances including, but not limited to, building occupancy codes, fire department code regulations, applicable zoning and land use laws, landscaping, parking requirements, provisions for applicable sanitary sewer, water, storm drainage and other utilities. A Certificate of Use is required for a new business, relocation of existing business, new owner of business (Transfer of Ownership), and rental of apartment units.

Our Mission: We are dedicated to providing municipal services for our diverse community in an atmosphere of cooperation, courtesy and respect.

We do this by ensuring all who live, work and play in the City of Hollywood enjoy a high quality of life.



CITY of HOLLYWOOD, FLORIDA

Department of Planning

2600 Hollywood Blvd. • Room 315 • P.O. Box 229045 • Hollywood, Florida 33022-9045 Phone (954) 921-3471 • Fax (954) 921-3347 • www.hollywoodfl.org

Jaye Epstein Director

This letter is informational in nature. It should not be interpreted as either support for or opposition to the referenced development. If you have any questions, please contact Karina da Luz at (954) 921-3471.

Sincerely.

Leslie A. Del Monte Planning Manager

Enclosures: Article 4. Section 4.15

Ordinance No. O-2000-31 Copy of the tax roll from Broward County Property Appraiser Aerial photo

Land Use and Zoning map

Print

City of Hollywood Zoning and Land Development Regulations

§ 4.15 PD Planned Development District.

- A. Purpose of (PD) Planned Development District. To permit larger tracts of land under unified control to be planned and developed as a whole (as a single operation or an approved series of operations) with a greater amount of flexibility by removing some of the detailed restrictions of conventional zoning. Planned Developments are recognized as serving the public interest and are encouraged because they:
- 1. Allow diversification of uses, structures and open spaces when not in conflict with existing and permitted land uses on abutting properties;
- 2. Allow mixed uses establishing compatible combinations of residential with commercial and/or office uses and supporting facilities;
 - 3. Promote resort qualities of the City by encouraging planned resort communities;
- 4. Reduce improvement costs through a more efficient use of land and a smaller network of utilities and streets than is possible through application of standards contained in conventional land development regulations;
- 5. Conserve the natural amenities of the land by encouraging the preservation and improvement of scenic and functional open space;
- 6. Provide maximum opportunity for application of innovative site planning concepts to the creation of aesthetically pleasing environments for living on properties of adequate size, shape and location;
- 7. Insure that development will occur according to limitations of land use, site design, population density, building coverage, improvement standards and construction phasing authorized through the approval of a master development plan; and
- 8. Insure that development will occur within the guidelines and intent of the Hollywood Comprehensive Plan. Planned Developments are equally adaptable to new development, redevelopment and conservation of land, water and other City resources.
- B. Definition. A Planned Development is land under unified control, planned and developed as a whole in a single development operation or an approved, programmed series of development operations. It may include principal and accessory uses and structures substantially related to the character of the development itself and the surrounding area of which it is a part. Planned Development Districts are not permitted in the Beach or Downtown Districts of the Community Redevelopment Agency. In the event that a Planned Development within the Beach or Downtown Districts was approved prior to 2012, such originally approved Planned Development may be expanded, subject to the following conditions:
- 1. An expansion of an approved Planned Development shall only be permitted if the proposed expansion is for property that abuts the existing Planned Development, which may include crossover rights-of-way;

- 2. The area of the expansion shall not exceed the area of the originally approved Planned Development; and
- 3. The maximum height (in feet) within the expanded Planned Development shall not exceed the maximum height of the originally approved Planned Development.
- C. Unified control. All land included for the purpose of development within a Planned Development District shall be under the control of the applicant (an individual, partnership or corporation, or group of individuals, partnerships or corporations). The applicant shall present satisfactory legal documents to constitute evidence of the unified control of the entire area within the proposed Planned Development which shall be certified by the Department. The applicant shall agree in the application for rezoning to the following:
- 1. To proceed with the proposed development according to the provisions of these regulations, conditions attached to the rezoning of the land to Planned Development, and the approved master development plan;
- 2. To provide, subsequent to rezoning and prior to the issuance of a building permit, any agreements, contracts, covenants, deed restrictions or sureties as reasonably deemed necessary by the City, and in a form acceptable to the City, to assure that the development proceeds in accordance with prior approvals and to further provide for continuing operation and maintenance of such areas, functions and facilities which are not proposed to be provided, operated, or maintained at public expense;
 - 3. To bind their successors in title to any commitments made as set forth above; and
- 4. If the developer elects to administer common open space through an association or nonprofit corporation, said organization shall conform to the applicable laws of the State of Florida.
- D. Permitted uses. The uses permitted in a Planned Development, as set forth below, must be consistent with the provisions herein, as may be further restricted by the City of Hollywood Comprehensive Plan:
 - 1. All residential uses permitted by the City of Hollywood Comprehensive Plan;
- 2. Business uses located in a Planned Development which is intended to be predominantly residential or intended to meet the neighborhood shopping and service needs of the Planned Development and not the general needs of the surrounding area. Such uses shall be grouped in convenient centers designed as integral, harmonious parts of the Planned Development appropriately buffered and screened from residential uses (whether within or outside the Planned Development) to protect them from unsightliness, noise, odors and other characteristics incompatible with residential uses. Businesses should be pedestrian oriented and accessible to walkways and bicycle paths. The center should consist of neighborhood shopping and personal services consistent with the daily needs of the Planned Development;
- 3. Business uses in a Planned Development which is intended to be predominantly commercial, office or resort to include all commercial uses consistent with Medium High/High Residential, General Business and Office categories of the City of Hollywood Comprehensive Plan;

- 4. Resort uses in a Planned Development may include entertainment and recreational uses permitted in the Central Beach and Recreational districts as well as those uses permitted by the City of Hollywood Comprehensive Plan;
- 5. Uses and structures which are customarily accessory and clearly incidental to principal uses and structures may be permitted, subject to regulations applying thereto; and
- 6. In connection with residential uses in waterfront property, wet dockage or moorage of private pleasure craft shall be permitted subject to regulations applying thereto.
 - E. Land use and design regulations.
- 1. Minimum size of planned development. All Planned Developments shall contain a minimum of ten acres of land under unified control. This minimum may be waived by the City Commission upon the recommendation of the Planning and Development Board.
 - 2. Maximum density.
- a. The total number of dwelling units permitted in a Planned Development shall not exceed the total number of units permitted by the City of Hollywood Comprehensive Plan.
- b. For purposes of this section, a hotel unit shall equal one-half of 1 dwelling unit, and any residential unit shall be equal to 1 dwelling unit and shall be exempt from the provisions of Article 2, § 2.2 and Article 3, § 3.26 of the City of Hollywood Zoning and Land Development Regulations.
 - 3. Minimum lot area, distance between structures, frontage and setbacks.
 - a. No minimum lot size shall be required within a Planned Development.
- b. No minimum distance between structures shall be required within a Planned Development, except as required by the Florida Building Code. The appropriate distance between structures shall be evaluated on an individual development basis by the City Commission, upon recommendation of the Planning and Development Board, after considering the type and character of the building types within a development.
- c. Each dwelling unit or other permitted use shall have access to a public street, either directly or indirectly, via an approach, private road, pedestrian way, court or other area dedicated to public or private use of a common easement guaranteeing access. Permitted uses are not required to front on a dedicated road. The City shall be allowed access on privately owned roads, easements and common open space to insure the police and fire protection of the area, to meet emergency needs, to conduct City services and to generally insure the health, safety and welfare of the residents of the Planned Development.
 - d. There are no required setbacks or yards except for the following:
- 1. Internal streets. There shall be a setback of not less than 25 feet in depth abutting all public road rights-of-way within a Planned Development District.
- 2. External streets. There shall be a peripheral landscaped setback from all external streets of the Planned Development of not less than 25 feet in depth.
- 4. Maximum height of structures. No maximum height of structures shall be required within a Planned Development. The City Commission upon recommendation of the Planning and

Development Board shall determine the appropriate height limitations on an individual development basis after considering the character of the surrounding area, the character of the proposed development, and the goals for community development as stated in the Hollywood Comprehensive Plan.

- 5. Total site coverage. The City Commission upon recommendation of the Planning and Development Board shall determine the appropriate total site coverage on an individual development basis after considering the character and intensity of the proposed development.
- 6. Off-street parking and loading requirements. Off-street parking and loading requirements shall meet all the requirements of Article 7 of the City of Hollywood Zoning and Land Development Regulations unless expressly modified by the City Commission.

7. Landscaping.

- a. All landscaping shall meet the requirements of Article 9 of the City of Hollywood Zoning and Land Development Regulations unless expressly modified by the City Commission.
- b. All undesirable exotic vegetation, including melaleuca, Brazilian pepper, Australian pine or other vegetation deemed undesirable by the Broward County Urban Forester, shall be removed by the applicant according to a schedule approved by the City. However, the City may allow certain undesirable exotic vegetation to remain at the request of the applicant for good cause.
- 8. Underground utilities. Within the Planned Development, all utilities including telephone, television cable and electrical systems shall be installed underground. Primary facilities providing service to the site may be exempted from this requirement. Large transformers shall be placed on the ground and contained within pad mounts, enclosures or vaults. The developer shall provide adequate landscaping with shrubs and plants to screen all utility facilities permitted above ground.
- 9. Internal circulation. A Planned Development shall provide an internal circulation system for use by both motorized and non-motorized transportation modes that is orderly, well oriented to the user, coherent with the structure of use and in balance with the intensity of activity. The circulation system should encourage the safe and convenient use of non-motorized transport modes and dissuade the inefficient or excessive use of the automobile.
- 10. Energy conservation. A Planned Development shall incorporate passive energy conservation measures in its site design in accordance with Chapter 52, South Florida Building Code. Such measures shall include, but need not be limited to, the directional orientation of buildings, the location of windows, minimization of radiant heat absorption and the inclusion of energy-efficient landscaping.
- 11. Use of reclaimed water. A Planned Development shall incorporate the use of reclaimed water in cases where it has been determined by the Utilities Director that the use of reclaimed water is feasible and in the best interest of the City of Hollywood.
- 12. Professional services required. Any plans submitted as a part of a petition for a Planned Development shall certify that the services of competent professionals were utilized in the designing or planning process and shall state their names, businesses and addresses. Plans submitted as part of a petition for a Planned Development must be prepared by either a planner who by reason of his or her education and experience, is qualified to become or is a full member of the American Institute of Certified Planners, or an architect licensed by the State of Florida,

together with a professional engineer registered by the State of Florida and trained in the field of civil engineering, and/or a land surveyor registered by the State of Florida.

- F. Procedures and requirements for rezoning, design, site plans, modifications and variances for a Planned Development.
- 1. Application. An application for a rezoning to Planned Development shall be made only by the owner of the subject property or the owner's authorized agent and processed in the same manner as other applications for rezoning of land except as otherwise provided in these regulations.
 - 2. Application and filing fees.
- a. New applications or applications for major changes to a previously approved master development plan shall be submitted as provided in Article 5 of the City of Hollywood's Zoning and Land Development Regulations and shall be charged a fee amounting to one and one-half times the fee which is charged for an application for a change of zone as established by resolution in accordance with Article 5 of the Zoning and Land Development Regulations.
- b. A filing, as specified in the City Land Development Fee Schedule, shall accompany each request for a minor intermediate revision to a previously approved master development plan. (See also § 4.15.G. herein.)
 - 3. Contents of Master Development Plan.
 - a. Certified boundary survey;
- b. General schematic representation of the land uses with densities, intensities, along with a table of computation which depicts parking, building height and site coverage;
- c. Approximate delineation of internal circulation, with hierarchical classification of streets;
- d. Points of connection of the local streets to the trafficways, including general indication of the necessary improvements to the trafficways to accommodate the local trips generated by the Planned Development;
- e. General location and size of any community facility included within the Planned Development such as parks, schools, fire stations, community center, etc.;
- f. Indication of existing vegetation and all other natural features within the Planned Development together with general plans for the conservation or mitigation thereof;
- g. Schematic depiction of existing and proposed surface water management elements, including wetlands, retention facilities, drainage easement and swales; and
- h. Schematic depiction of the water distribution and wastewater collection facilities and drainage system, including easements.

In addition, the Director may require additional material such as plans, maps and studies which are needed to make findings and determinations that the applicable standards and guidelines have been fully met.

4. Planned Development Site Plan, Design and Modifications. At the time of application for a rezoning to Planned Development which includes the Master Development Plan, the applicant

shall also submit a Design, Site Plan including any modifications and requests for variances, to the Department of Planning and Development Services. The Site Plan must meet the requirements set forth in Article 6 of the Zoning and Land Development Regulations.

- 5. Staff review. Prior to the public hearing before the Planning and Development Board, the staff of the various city departments concerned with Planned Development shall review the application for rezoning, design, site planning any proposed modifications and/or requests for variances for adherence to all applicable requirements. As a result of this review, the applicant may choose to revise the master development plan, design and/or site plan prior to the public hearing before the Planning and Development Board. A revision of this nature shall be permitted at no expense to the developer.
- 6. Consideration by the Planning and Development Board. After the public hearing for rezoning to Planned Development, review of the Design, Site Plan including any modifications or requests for variances, the Board shall make its recommendations to the City Commission. In making its recommendation, the Planning and Development Board shall evaluate whether the plans, maps and documents submitted by the applicant and presented at the public hearing, do or do not meet the intent of this Article 5 and 6 of the Zoning and Land Development Regulations and all other applicable city ordinances. The Board shall also evaluate the suitability of the proposed development in terms of its relationship to the City of Hollywood's Comprehensive Plan and the area surrounding the proposed development and to what extent the development is consistent with adopted goals and objectives for growth and development.
- 7. Consideration by the City Commission. Upon the receipt of the recommendations of the Planning and Development Board, the City Commission shall schedule and conduct a public hearing to consider the petition for rezoning, design, site plan including any modifications and variances, if applicable in accordance with the city's rezoning, design, site plan, modification and variance procedures. The City Commission shall evaluate the proposed development in the same manner as required of the Planning and Development Board.
- 8. Conditions and stipulations. In granting approval for a Planned Development, the Planning and Development Board may recommend, and the City Commission may attach, reasonable conditions, safeguards and stipulations made at the time of approval, which shall be binding upon the applicant or any successors in interest.
 - G. Conformance to approved Master Development Plan and Site Plan.
- 1. Permits. After rezoning to Planned Development District, no permits shall be issued by the city and no development shall commence unless in conformance with the approved Master Development Plan and site plan. The applicant may develop the Planned Development in phases.
- 2. Minor changes. The Director, after receiving staff recommendations, may approve "minor" changes and deviations from the approved master development plan which are in compliance with the provisions and intent of this Article, and which do not depart from the principal concept of the approved master development plan. All other requested changes and deviations shall be referred to the City Commission.
- 3. Substantial changes. The Director may determine that the requested changes and deviations from an approved master development plan constitute a substantial alteration to the character of the development and thus require that the requested changes be reviewed and approved by the City Commission. Substantial changes would include:

- a. A change in the use or character of the Planned Development;
- b. An increase in overall coverage of structures;
- c. An increase in the intensity of use;
- d. An increase in the problems of traffic circulation and public utilities;
- e. A reduction in required open spaces; and
- f. A reduction of off-street parking and loading spaces.
- 4. Transfer of ownership. No land within an approved planned development may be transferred in ownership or in any other way removed from unified control without a written agreement between the city and the parties to which such transfer is made stipulating their understanding and agreement to a condition that such transferred land shall continue, under the full terms and provisions of the planned development approval.

(Ord. O-92-08, passed 2-5-92; Am. Ord. O-94-14, passed 4-6-94; Am. Ord. O-2001-16, passed 5-16-2001; Am. Ord. O-2007-34, passed 12-18-2007; Am. Ord. O-2009-21, passed 7-15-2009; Am. Ord. O-2011-14, passed 5-4-11; Am. Ord. O-2013-01, passed 1-9-13)

ORDINANCE NO. 0-2000 -31

AN ORDINANCE OF THE CITY OF HOLLYWOOD, FLORIDA. AMENDING THE APPROVED PLANNED DEVELOPMENT (PD) MASTER DEVELOPMENT PLAN FOR THE PROPERTY LOCATED AT 3514 AND 3515 SOUTH OCEAN DRIVE (ORIGINALLY APPROVED BY ORDINANCE NO. 0-92-31 AND AMENDED BY ORDINANCE NO. 0-96-13 AND RESOLUTION NO. R-97-212 AND AS AMENDED BY ORDINANCE NOS. 0-98-13 AND 0-99-23); APPROVING THE REDUCTION OF REQUIRED LOADING DOCK SPACES FROM 14 TO 12; AND ACCEPTING A DECLARATION IN LIEU OF THE UNITY TITLE WHICH WAS ORIGINALLY REQUIRED PURSUANT TO ORDINANCE 0-98-13 AND RECORDED IN THE PUBLIC RECORDS BROWARD COUNTY, FLORIDA, IN ORDER FOR THE DEVELOPER TO FACILITATE THE SALE OF THE "CONDOMINIUM PARCEL" WITHIN THE PLANNED DEVELOPMENT: MODIFYING EXHIBIT "G" CONDITIONS TO THE PD MATER PLAN TO PROVIDE FOR THE POSSIBILITY OF THE CREATION OF A COMMUNITY DEVELOPMENT DISTRICT CONTINGENT UPON FUTURE CITY COMMISSION APPROVAL: PROVIDING FOR A SEVERABILITY CLAUSE, A REPEALER CLAUSE AND AN EFFECTIVE DATE.

WHEREAS, the property legally described in Exhibit "A" hereto (the "Property" was rezoned to PD (Planned Development) by Ordinance No. 0-92-13; and

WHEREAS, Ordinance No. θ-92-13 was amended by Ordinance No. 0-96-13 and Resolution No. R-97-212 (Ordinance No. θ-92-13, as amended, is hereinafter referred to as the "Rezoning Ordinance"); and

WHEREAS, the "Rezoning Ordinance" was amended in part by Ordinance 0-98-13 and 0-99-23; and

(Coding: Words in <u>underscored</u> type are additions to existing text, and words in struckthrough type are deletions)

Section 2: That Ordinance No. 0-98-13 which Amended the PD Master Plan for the property located at 3514 and 3515 South Ocean Drive, (originally approved by Ordinance 0-92-31 and amended by Ordinance 0-96-13 and Resolution No. R-97-212 and 0-99-23) shall be further amended to provide as follows:

That the Loading Dock Distribution for the subject property shall be:

<u>Use</u>	# Loading Spaces		
Hotel/Convention Facilities		7	
Retail (Intracoastal)		3	
Condominium		2	
	Total	12	

The PD Master Plan for the subject property is hereby amended as described in Attachment "D" hereto.

Section 3: That the City Commission hereby accepts the Declaration in Lieu of Unity of Title, in substantially the form attached hereto as Exhibit "A", and said Declaration shall be recorded in the Official Public Records of Broward County, Florida, against the Property legally described in Attachment "1" hereto prior to the Release of the Unity of Title described in Section 4 below.

Section 4: That upon the City receiving the requisite Declaration of Restrictions and easement documents as set forth in the Declaration in Lieu of Unity of Title the City shall release the Unity of Title which is recorded in Official Records Book 24819, Page 0990 of the Public Records of Broward County, Florida.

Section 5: That it hereby approves the modification to Exhibit "G" of the PD Master Plan relating to the possible creation of a Community Development District as more specifically set forth in the attached Exhibit "G" which is incorporated herein by reference.

0.92-31

Section 6: That those provisions of Ordinance No. 0-92-13 and as amended by Ordinance No. 0-96-13, Resolution Nos. R-97-212 and as amended by Ordinance No. 0-98-13 and Ordinance No. 0-99-23 which are not amended by this Ordinance shall remain in full force and effect along with all other conditions set forth in Exhibit "G".

Section 7: That all sections or parts of sections of the Code of Ordinances, all ordinances or parts of ordinances, and all resolutions or parts of resolutions in conflict herewith be and the same are hereby repealed to the extent of such conflict.

EXHIBIT "A"

LAND DESCRIPTION DIPLOMAT RESORT AND COUNTRY CLUB PLAT CONDOMINIUM PARCEL – PLAT BOUNDARY PARCEL B-1

A portion of Parcel B, DIPLOMAT RESORT AND COUNTRY CLUB PLAT, according to the plat thereof as recorded in Plat Book 158, Page 16 of the Public Records of Broward County, Florida and being more particularly described as follows:

BEGINNING at the Northwest corner of said Parcel B;

THENCE South 84°52'00" East on the North line of said Parcel B, a distance of 579.81 feet to the Northeast corner of said Parcel B;

THENCE South 02°12'15" West on the East line of said Parcel B, a distance of 117.38 feet;

THENCE South 05°22'00" West on said East line of Parcel B, a distance of 90.46 feet;

THENCE North 84°52'00" West 59.48 feet to a point on the arc of a non-tangent curve concave to the Southwest whose radius point bears North 85°15'39" West;

THENCE Northwesterly on the arc of said curve having a radius of 50.01 feet, through a central angle of 56°51'26" an arc distance of 49.63 feet to a point on the arc of a non-tangent curve concave to the Southwest whose radius point bears South 37°31'23" West;

THENCE Northwesterly on the arc of said curve having a radius of 99.90 feet, through a central angle of 21°12'27" an arc distance of 36.98 feet to a point of non-tangency;

THENCE South 05°08'00" West 14.85 feet;

THENCE South 84°52'00" East 4.00 feet;

THENCE South 05°08'00" West 10.17 feet;

THENCE North 84°52'00" West 4.00 feet;

THENCE South 05°08'00" West 34.82 feet to a point on the arc of a non-tangent curve concave to the North whose radius point bears North 16°04'33" West;

THENCE Westerly on the arc of said curve having a radius of 92.25 feet, through a central angle of 30°32'27" an arc distance of 49.17 feet to a point on the arc of a non-tangent curve concave to the South whose radius point bears South 14°27'32" West:

THENCE Westerly on the arc of said curve having a radius of 117.30 feet, through a central angle of 07°46'32" an arc distance of 15.92 feet to a point of non-tangency;

THENCE South 05°08'00" West 3.83 feet:

THENCE North 84°52'00" West 10.17 feet;

THENCE North 05°08'00" East 4.00 feet:

THENCE North 84°52'00" West 72.39 feet;

THENCE North 39°52'00" West 6.56 feet:

Prepared by: CALVIN, GIORDANO AND ASSOCIATES, INC. Two Oakwood Bivd., Suite 120 Hollywood, Florida 33020 September 29, 1999 4. This description and the accompanying sketch were prepared from DIPLOMAT RESORT AND COUNTRY CLUB PLAT recorded in the Public Records of Broward County, Florida and from plans prepared by Nichols, Brosch, Sandoval & Associates, Inc. of the Diplomat Resort and Country Club Condominium and dated 9-21-99 and does not represent a Boundary Survey.

CALVIN, GIORDANO & ASSOCIATES, INC.

Gregory J. Clements

Professional Surveyor and Mapper Florida Registration Number 4479

EXHIBIT "B"

LAND DESCRIPTION DIPLOMAT CONDOMINIUM RECREATION PARCEL

A portion of Parcel B, DIPLOMAT RESORT AND COUNTRY CLUB PLAT, according to the plat thereof as recorded in Plat Book 158, Page 16 of the Public Records of Broward County, Florida, being more particularly described as follows:

COMMENCE at the Northwest corner of said Parcel B;

THENCE South 84°52'00" East on the North line of said Parcel B, a distance of 540.33 feet;

THENCE South 05°08'00" West 1.00 feet to the POINT OF BEGINNING:

THENCE South 05°08'16" West 206.68 feet;

THENCE North 84°52'00" West 14.00 feet to a point on the arc of a non-tangent curve concave to the Southwest whose radius point bears North 85°15'30" West;

THENCE Northwesterly on the arc of said curve having a radius of 50.01 feet, through a central angle of 56°51'44" an arc distance of 49.63 feet to a point on the arc of a non-tangent curve concave to the Southwest whose radius point bears South 37°31'23" West;

THENCE Northwesterly on the arc of said curve having a radius of 99.90 feet, through a central angle of 21°12'27" an arc distance of 36.98 feet to a point of non-tangency;

THENCE South 05°12'06" West 26.23 feet;

THENCE South 73°34'21" West 11.74 feet to the beginning of a tangent curve concave to the North;

THENCE Westerly on the arc of said curve having a radius of 61.00 feet, through a central angle of 31°05'20" an arc distance of 33.10 feet to a point of reverse curvature with a curve concave to the South;

THENCE Westerly on the arc of said curve having a radius of 144.00 feet, through a central angle of 12°38'46" an arc distance of 31.78 feet to a point on the arc of a non-tangent curve concave to the Southwest whose radius point bears North 77°31'09" West;

THENCE Northwesterly on the arc of said curve having a radius of 12.00 feet, through a central angle of 83°23'27" an arc distance of 17.47 feet to a point of compound curvature with a curve concave to the South;

THENCE Westerly on the arc of said curve having a radius of 100.00 feet through a central angle of 01°47'37" an arc distance of 3.13 feet to a point of non-tangency;

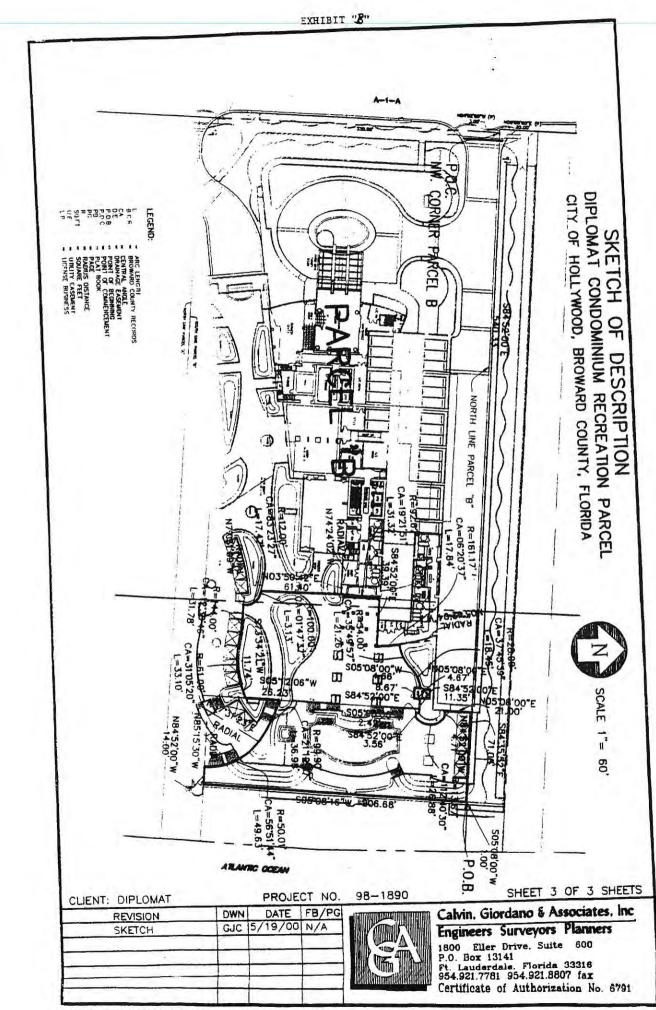
THENCE North 03°50'42" East 61.40 feet to a point on the arc of a non-tangent curve concave to the West whose radius point bears North 74°24'02" West;

THENCE Northerly on the arc of said curve having a radius of 92.67 feet, through a central angle of 19°21'51" an arc distance of 31.32 feet to a point of non-tangency;

THENCE South 84°52'00" East 39.39 feet to a point on the arc of a non-tangent curve concave to the West whose radius point bears North 89°58'08" West:

THENCE Northerly on the arc of said curve having a radius of 161.17 feet, through a central angle of 06°20'37" an arc distance of 17.84 feet to a point on the arc of a non-tangent curve concave to the Northwest whose radius point bears North 05°42'04" West;

Prepared by:
CALVIN, GIORDANO AND ASSOCIATES, INC.
P.O. Box 13141
1800 Eller Drive, Suite 600
Fort Lauderdale, Florida 33316
May 19, 2000
P:\Projects\981890 Diplomat Hotel Engr & Svy\SURVEY\Legal Descriptions\Condo-rec.doc



- (ii) For appropriate easements for parking, drainage and other shared infrastructure within the Subject Property between and among each of the uses constructed or to be constructed upon the Subject Property.
- 2. <u>Covenant Running with the Land</u>. This Declaration on the part of the Owner shall constitute a covenant running with the title to the Subject Property and shall remain in full force and effect and be binding upon the undersigned Owner, and its heirs, successors and assigns unless and until the same is modified or released by the City Commission of the City of Hollywood.
- 3. <u>Term</u>. This Declaration is to run with title to the Subject Property and shall be binding upon the Subject Property for a period of thirty (30) years from the date this Declaration is recorded in the public records of Broward County, after which time it shall be extended automatically for successive periods of ten (10) years each, unless modified, amended or released as provided for herein.
- 4. <u>Modification, Amendment, Release</u>. This Declaration may be modified, amended or released as to the Subject Property, or any portion thereof, by a written instrument executed by the Owner and the City of Hollywood.
- 5. Enforcement. The Owner on behalf of itself and its heirs, successors and assigns to the Subject Property, hereby acknowledges and agrees this Declaration may be enforced by the City by injunctive relief. The prevailing party in any action or suit pertaining to or arising out of this declaration shall be entitled to recover, in addition to costs and disbursements allowed by law, such attorneys' fees as the Court may adjudge to be reasonable. This enforcement provision shall be in addition to any other remedies available at law, in equity or both.
- 6. <u>Election of Remedies</u>. All rights, remedies and privileges granted herein shall be deemed to be cumulative and the exercise of any one or more shall neither be deemed to constitute an election of remedies, nor shall it preclude the party exercising the same from exercising such other additional rights, remedies or privileges.
- 7. **Recording.** This Declaration shall be filed of record in the public records of Broward County, Florida.
- 8. Release of Prior Unity of Title. The City Commission of the City of Hollywood hereby authorizes the City Attorney to provide the Owner with a written release in recordable form of that certain Unity of Title recorded at Official Records Book 28419, Page 0990 in the Public Records of Broward County, Florida, upon the Owner's providing to the City that Declaration of Restrictions and those easements described in paragraph 1.b. above in a form acceptable to the City Attorney.
- 9. <u>Restriction and Encumbrances</u>. Nothing contained herein is intended to prevent or inhibit the recordation of a Declaration of Condominium against a portion of the Subject Property for the proposed 135 condominium units, nor is this Declaration in Lieu of Unity of Title intended to prevent or inhibit the imposition of mortgages or other encumbrances upon all or a portion of the Subject Property.

MODIFICATION TO EXHIBIT "G"

10. In the event that the developer desires to create a Community Development District (CDD), the developer shall petition the City Commission pursuant to Chapter 190, Florida Statutes, requesting the establishment of said CDD. Upon receiving a petition in conformance with Chapter 190, Florida Statutes, the City Commission may consider such a petition in accordance with the procedures set forth in Chapter 190, Florida Statutes. If, in the future, the City Commission approves the creation of a Community Development District (CDD) covering the Diplomat property, then the public components of the project and infrastructure may be constructed and funded through such CDD pursuant to the provisions of Chapter 190, Florida Statutes.

LEGAL AD

NOTICE IS HEREBY GIVEN in accordance with Section 166.041 Florida Statutes that the City Commission of the City of Hollywood, Florida, at a Regular City Commission Meeting, on WEDNESDAY, July 19, 2000, in the City Commission Chambers, Room 219, General Joseph W. Watson Circle, Hollywood, Florida, proposes to consider on second and final reading the following proposed ordinance(s):

<u>Proposed Ordinance</u> - PO-2000-24 - beginning at: 5:30 PM, or as soon thereafter as same can be heard:

AN ORDINANCE OF THE CITY OF HOLLYWOOD, FLORIDA, CREATING CHAPTER 55 OF THE CODE OF ORDINANCES ENTITLED "RIGHTS-OF-WAY CONSTRUCTION AND ADMINISTRATION" TO ESTABLISH THE GENERAL PROCEDURES AND REQUIREMENTS FOR USE OF CITY RIGHTS-OF-WAY; PROVIDING FOR THE REGULATION OF USE AND OCCUPANCY OF RIGHTS-OF-WAY FOR THE PLACEMENT OF TELECOMMUNICATION FACILITIES; AND PROVIDING FOR AN EFFECTIVE DATE.

<u>Proposed Ordinance</u> - PO-2000-25 - beginning at: 5:30 PM, or as soon thereafter as same can be heard:

AN ORDINANCE OF THE CITY OF HOLLYWOOD, FLORIDA, AMENDING SECTIONS 110.50 AND 100.53 OF THE MUNICIPAL CODE OF ORDINANCES RELATED TO OCCUPATIONAL LICENSE FEES AND RATES, AMENDING SECTION 110.56 RELATED TO REFUNDS, AND AMENDING SECTION 110.83 RELATED TO THE POWERS AND DUTIES OF THE OCCUPATIONAL LICENSE INSPECTOR; AND PROVIDING FOR AN EFFECTIVE DATE.

<u>Proposed Ordinance</u> - PO-2000-26 - beginning at: 5:45 PM, or as soon thereafter as same can be heard:

AN ORDINANCE OF THE CITY OF HOLLYWOOD, FLORIDA, AMENDING THE APPROVED PLANNED DEVELOPMENT (PD) MASTER DEVELOPMENT PLAN FOR THE PROPERTY LOCATED AT 3514 AND 3515 SOUTH OCEAN DRIVE (ORIGINALLY APPROVED BY ORDINANCE NO. 0-96-13 AND RESOLUTION NO. R-97-212 AND AS AMENDED BY ORDINANCE NO. 0-98-13 AND 0-99-23); APPROVING THE REDUCTION OR REQUIRED LOADING DOCK SPACES FROM 14 TO 12; ACCEPTING A DECLARATION IN LIEU OF THE UNITY TITLE WHICH WAS ORIGINALLY REQUIRED PURSUANT TO ORDINANCE 0-98-13 AND RECORDED IN THE PUBLIC RECORDS BROWARD COUNTY, FLORIDA, IN ORDER FOR THE DEVELOPER TO FACILITATE THE SALE OF THE "CONDOMINIUM PARCEL" WITHIN THE PLANNED DEVELOPMENT; MODIFYING EXHIBIT "G" CONDITIONS TO THE PD MASTER PLAN TO PROVIDE FOR THE POSSIBILITY OF THE CREATION OF A COMMUNITY DEVELOPMENT DISTRICT CONTINGENT UPON FUTURE CITY COMMISSION APPROVAL; PROVIDING FOR A SEVERABILITY CLAUSE, A REPEALER CLAUSE AND FOR AN EFFECTIVE DATE. (PD-00-02).

The proposed ordinance(s) may be inspected by the public in the Office of the City Clerk, Room 221, General Joseph W. Watson Circle, Hollywood, Florida, between the hours of 8:00 AM and 4:45 PM on any regular working day. Interested parties may appear at the aforesaid time and place and be heard with respect to the proposed ordinance(s).

NOTICE OF PUBLIC HEARING Second Reading

The City of Hollywood City Commission will hold a public hearing in the City Commission Chambers, Room 219, second floor of Hollywood City Hall, located at 2600 Hollywood Boulevard on the following detailed application(s) on Wednesday, July 19, 2000.

FILE NO:

PD-00-02, beginning at 5:45 PM or as soon thereafter as same can

be heard

APPLICANT:

Diplomat Properties, Limited Partnership

LOCATION:

3525, 3555, 3575, 3200, 3210-3690 and 3700 S. Ocean Drive

Amending the Approved Planned Development (PD) Master Development Plan for the Property Located at 3514 and 3515 South Ocean Drive (Originally Approved by Ordinance No. 0-92-31 and Amended by Ordinance No. 0-96-13 and Resolution No. R-97-212 and as Amended by Ordinance No. 0-98-13 and 0-99-23); Approving the Reduction or Required Loading Dock Spaces From 14 to 12; Accepting a Declaration in Lieu of the Unity Title Which was Originally Required Pursuant to Ordinance 0-98-13 and Recorded in the Public Records Broward County, Florida, in Order for the Developer to Facilitate the Sale of the "Condominium Parcel" Within the Planned Development; Modifying Exhibit "G" Conditions to the PD Master Plan to Provide for the Possibility of the Creation of a Community Development District Contingent Upon Future City Commission Approval; Providing for a Severability Clause, a Repealer Clause and for an Effective Date.

Legal description for each of the above petitions is on file in the Community Planning Division.

Comments of any interested party relative to this matter may be submitted in writing and/or presented in person at the meeting. Any person who decides to appeal any decision made by the board, agency or commission with respect to any matter considered at this meeting will need a record of the proceedings, and it will be their responsibility to ensure that a verbatim record of the proceedings is made, which record includes the testimony and evidence upon which the appeal is based. Please call (954) 921-3471 for any questions regarding the above matters.

Two or more members of any other city board, commission, or committee, who are not members of this board may attend this meeting and may, at that time, discuss matters on which foreseeable action may later be taken by their board, commission, or committee.

Persons with disabilities who require reasonable accommodation to participate in city programs and/or services may call the Office of Human Resources three business days in advance at (954) 921-3073 (voice). If an individual is hearing or speech impaired, please call (954) 921-3239 (V-TDD).

Dated this 3rd day of July, 2000.

NOTICE OF PUBLIC HEARING First Reading

The City of Hollywood City Commission will hold a public hearing in the City Commission Chambers, Room 219, second floor of Hollywood City Hall, located at 2600 Hollywood Boulevard on the following detailed application(s) on Wednesday, July 5, 2000.

1. FILE NO:

Z-00-01, beginning at 5:45 PM or as soon thereafter as same can

be heard.

APPLICANT:

Contract Connection, Inc.

LOCATION:

2851 Polk Street

REQUEST:

Zoning change from RM-18 to 0-1 and Application of 5% Flexibility

Rule

2. FILE NO:

PD-00-02, beginning at 5:45 PM or as soon thereafter as same can

be heard

APPLICANT:

Diplomat Properties, Limited Partnership

LOCATION:

3525, 3555, 3575, 3200, 3210-3690 and 3700 S. Ocean Drive

REQUEST:

Diplomat PD Modification and Associated Site Plan Modification.

Legal description for each of the above petitions is on file in the Community Planning Division.

Comments of any interested party relative to this matter may be submitted in writing and/or presented in person at the meeting. Any person who decides to appeal any decision made by the board, agency or commission with respect to any matter considered at this meeting will need a record of the proceedings, and it will be their responsibility to ensure that a verbatim record of the proceedings is made, which record includes the testimony and evidence upon which the appeal is based. Please call (954) 921-3471 for any questions regarding the above matters.

Two or more members of any other city board, commission, or committee, who are not members of this board may attend this meeting and may, at that time, discuss matters on which foreseeable action may later be taken by their board, commission, or committee.

Persons with disabilities who require reasonable accommodation to participate in city programs and/or services may call the Office of Human Resources three business days in advance at (954) 921-3073 (voice). If an individual is hearing or speech impaired, please call (954) 921-3239 (V-TDD).

Not to File Regarding Ordinance No. O-2000-31

There was a scrivener's error regarding Ordinance No. O-2000-31. In various section of this ordinance, Ordinance No. O-92-13 was referenced. This is an incorrect ordinance number, the correct Ordinance No. is O-92-31.

Attached are copies of Ordinances O-92-13 and O-92-31 for reference.

Signed this 2nd day of April 2001.

Patricia A. Cerny

City Clerk

City of Hollywood





Site Address	3555 S OCEAN DRIVE, HOLLYWOOD	ID#	5142 23 17 0010
Property Owner	DIPLOMAT PROPERTIES LTD PRTNR	Millage	0513
	│% CHM	Use	39
Mailing Address	548 CABOT ST BEVERLY MA 01845		

Abbreviated	DIPLOMAT RESORT AND COUNTRY CLUB PLAT 158-16 B PARCEL A LESS RD R/W
Legal	DESC IN OR 31014/124 & POR OF PARCEL B NOT INCLUDED IN THE DIPLOMAT
Description	CONDO SITE PARCEL(1223-17-002)

The just values displayed below were set in compliance with Sec. 193.011, Fla. Stat., and include a reduction for costs of sale and other adjustments required by Sec. 193.011(8).

Clic	ck here to see 201		rty Assessment Valu axable Values to be		v. 1, 2013 tax bill.
Year	Land	Building	Just / Market Value	Assessed / SOH Value	Tax
2014	\$43,363,130	\$167,159,150	\$210,522,280	\$210,522,280	
2013	\$43,363,130	\$165,978,990	\$209,342,120	\$205,603,860	\$4,678,310.25
2012	\$43,363,130	\$143,549,470	\$186,912,600	\$186,912,600	\$4,219,733.20

IMPORTANT: The 2014 values currently shown are "roll over" values from 2013. These numbers will change frequently online as we make various adjustments until they are finalized on June 1. Please check back here AFTER June 1, 2014, to see the actual proposed 2014 assessments and portability values.

	2014 Exemptions and T	axable Values by Tax	ing Authority	
***************************************	County	School Board	Municipal	Independent
Just Value	\$210,522,280	\$210,522,280	\$210,522,280	\$210,522,280
Portability	0	0	0	0
Assessed/SOH	\$210,522,280	\$210,522,280	\$210,522,280	\$210,522,280
Homestead	0	0	0	0
Add. Homestead	0	0	0	0
Wid/Vet/Dis	0	0	0	0
Senior	0	0	0	0
Exempt Type	0	0	0	0
Taxable	\$210,522,280	\$210,522,280	\$210,522,280	\$210,522,280

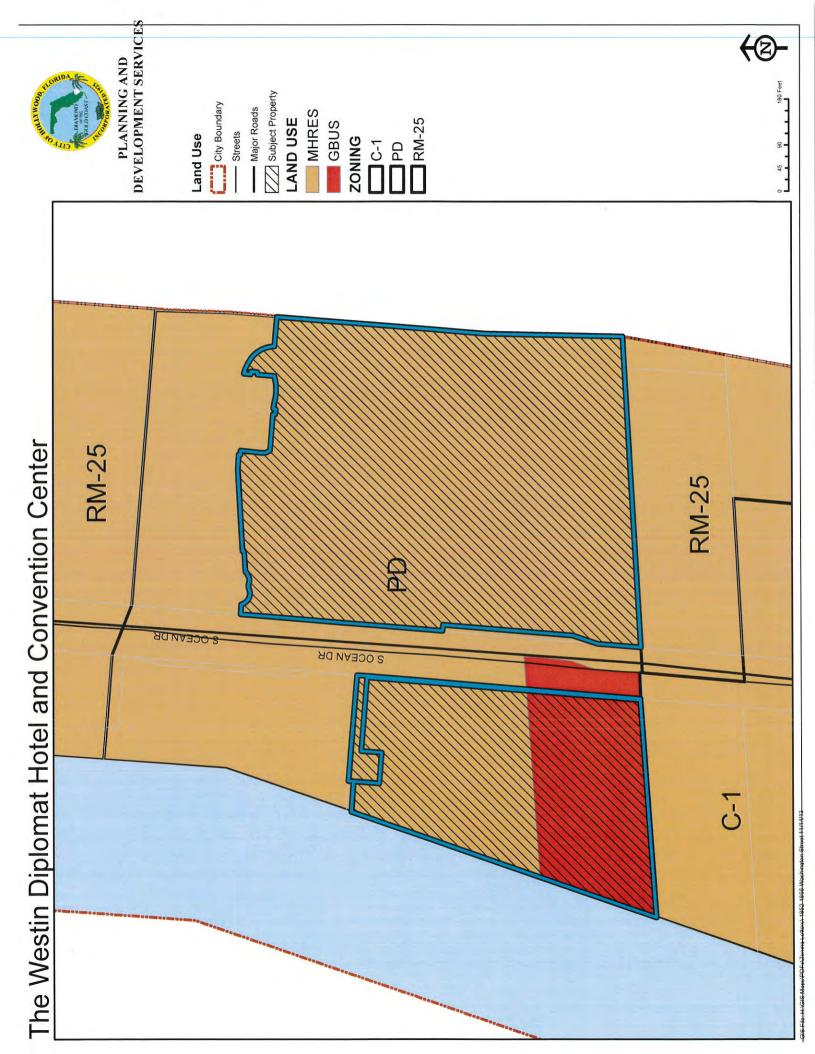
		Sales History		Lar	nd Calculations	
Date	Туре	Price	Book/Page or CIN	Price	Factor	Туре
9/30/1997	SW*	\$11,428,571	27081 / 360	\$100.07	433,328	SF
					/0 0 1	700504
				Adj. Bldg. S.F	. (See Sketch)	709504
Denotes Mu	ılti-Parcel	Sale (See Deed)		U	998	

Special Assessments										
Fire	Garb	Light	Drain	Impr	Safe	Storm	Clean	Misc		

05				
S				
709504				



ated on 5/2/2014 3 05:24 PM using ArciMS 4.0.1. Source. Broward County Property Appraiser



APPENDIX B

Parking Occupancy and Event Data

		Calf Darkad	Valot Darkod	Employee	1		Hotal Event	Local/Social Event	ı
Year	Date	Self Parked Totals	Valet Parked Totals	Employee Parking	Total	Holidays/Event	Hotel Event Banquet Covers	Local/Social Event Catering Covers	Total People
2011	Friday, July 01, 2011	148	21	184	353	Holiday37Everit	Barriquet services	outering covers	Total T copic
2011	Saturday, July 02, 2011	202	250	181	633				
2011	Sunday, July 03, 2011	301	370	175	846				
2011	Monday, July 04, 2011	334	320	158	812	Independence Day			
2011	Tuesday, July 05, 2011	158	393	159	710				
2011	Wednesday, July 06, 2011	92	269	150	511				
2011	Thursday, July 07, 2011	107	208	142	457				
2011	Friday, July 08, 2011	134 235	224 305	160 154	518 694				
2011	Saturday, July 09, 2011 Sunday, July 10, 2011	235	269	170	719				
2011	Monday, July 11, 2011	110	283	176	569				
2011	Tuesday, July 12, 2011	161	264	200	625				
2011	Wednesday, July 13, 2011	214	274	213	701				
2011	Thursday, July 14, 2011	300	308	216	824				
2011	Friday, July 15, 2011	247	492	241	980	LAAIA-Group	3,191	710	3,901
2011	Saturday, July 16, 2011	209	192	196	597	LAAIA-Group	1,032	111	1,143
2011	Sunday, July 17, 2011	258	642	169	1,069	Florida Airport Council			
2011	Monday, July 18, 2011	176	414	189	779				
2011	Tuesday, July 19, 2011	166	405	185	756				
2011	Wednesday, July 20, 2011	189	139	221	549				
2011	Thursday, July 21, 2011 Friday, July 22, 2011	169 289	348 424	216 214	733 927	Herbalife-Catering	1,661	1,680	2 2/1
2011	Saturday, July 23, 2011	289	344	192	831	Herbalife-Catering Herbalife-Catering	360	1,860	3,341 2,220
2011	Sunday, July 24, 2011	508	299	172	979	Herbalife-Catering	300	1,000	2,220
2011	Monday, July 25, 2011	195	269	217	681	bamo outoring			
2011	Tuesday, July 26, 2011	164	295	209	668				
2011	Wednesday, July 27, 2011	158	295	257	710				
2011	Thursday, July 28, 2011	134	231	239	604				
2011	Friday, July 29, 2011	106	147	234	487				
2011	Saturday, July 30, 2011	142	289	198	629				
2011	Sunday, July 31, 2011	147	313	166	626				
2011	Monday, August 01, 2011	57	169	198	424				
2011	Tuesday, August 02, 2011	50	128	213	391				
2011	Wednesday, August 03, 2011	50	125	222	397				
2011	Thursday, August 04, 2011 Friday, August 05, 2011	87 107	147 173	208 180	442 460				
2011	Saturday, August 06, 2011	136	293	173	602				
2011	Sunday, August 07, 2011	152	308	188	648				
2011	Monday, August 08, 2011	142	226	182	550				
2011	Tuesday, August 09, 2011	116	230	185	531				
2011	Wednesday, August 10, 2011	142	258	222	622				
2011	Thursday, August 11, 2011	173	245	187	605				
2011	Friday, August 12, 2011	170	290	196	656				
2011	Saturday, August 13, 2011	240	416	180	836	No records found	50	-	50
2011	Sunday, August 14, 2011	268	498	175	941	No records found	838	-	838
2011	Monday, August 15, 2011	152	338	186	676				
2011	Tuesday, August 16, 2011	177	334	211	722				
2011	Wednesday, August 17, 2011 Thursday, August 18, 2011	155 138	138 231	199 179	492 548				
2011	Friday, August 19, 2011	84	143	179	402				
2011	Saturday, August 19, 2011	180	376	153	709				
2011	Sunday, August 21, 2011	166	213	118	497				
2011	Monday, August 22, 2011	75	130	127	332				
2011	Tuesday, August 23, 2011	99	133	142	374				
2011	Wednesday, August 24, 2011	88	124	160	372	<u> </u>			
2011	Thursday, August 25, 2011	93	145	159	397				
2011	Friday, August 26, 2011	89	160	157	406		ļ		
2011	Saturday, August 27, 2011	231	488	189	908	NOVA-Catering	140	2,807	2,947
2011	Sunday, August 28, 2011	196	285	147	628				
2011	Monday, August 29, 2011 Tuesday, August 30, 2011	192 218	234 208	159 179	585 605				
2011	Wednesday, August 30, 2011	218	208	179	614				
2011	Thursday, September 01, 2011	213	189	183	585				
2011	Friday, September 02, 2011	153	267	178	598				
2011	Saturday, September 03, 2011	268	479	182		Broward County AFL-CIO	-	675	675
2011	Sunday, September 04, 2011	209	372	154	735			3.0	2,0
2011	Monday, September 05, 2011	151	262	138	551	Labor Day			
2011	Tuesday, September 06, 2011	74	105	148	327	·			
2011	Wednesday, September 07, 2011	61	171	167	399	-			
2011	Thursday, September 08, 2011	115	195	175	485				
2011	Friday, September 09, 2011	128	194	173	495				
2011	Saturday, September 10, 2011	120	168	151	439				
2011	Sunday, September 11, 2011	88	230	124	442				
2011	Monday, September 12, 2011	46	150	136	332]

Monday, September 26, 2011 158 376 220 754	ocal/Cocial Fuent	Hotel Event		1	Employee	Valot Darkod	Calf Darkad		
			Holidays/Event	Total				Date	Year
2011 Thursday, September 12, 2011 41 313 344 323 324 321	satering service Total reop	Sanquet severs	rioliday3/Everit		Ŭ				$\overline{}$
Thersday, September 15, 2011 41 134 148 328		+ +						, ·	
Saturday Spelmether 17, 2011 1909 1906 156 459				323	148	134	41		2011
Sunday Spelmer 18, 2011 75 100 100 421								, i	
Monday, September 19, 2011 326 56 227 399									
Tursday Spelmber 20, 2011 439 50 248 331 341 3		1						, ·	
Wednesday, Spelmeber 21, 2011 616 62 246 351								, ·	
Thursday, Spelmenber 22, 2011 56 6.3 204 328		+							
Pristry, September 23, 2011 1916 58 190 367		+ +						, .	
Saturday, Spelmeber 24, 2011 2031 303 3194 760 2011 Suturday, Spelmeber 26, 2011 318 316 220 754 316 320		+						, .	
2011 Sunday, Spettenber 25, 2011 396 414 190 981 Vol Florida Cov. Con. 1.055 202 2011 Monday, Spettenber 27, 2011 177 211 216 594		1							
2011 Wednesday, September 27, 2011 28 504 287 819 291 184 248 249 726 289 28	200 1,25	1,055	Visit Florida Gov. Con.					, ·	
Wednesday, September 28, 2011 33				754	220	376	158	Monday, September 26, 2011	2011
Thursday, September 29, 2011 28 504 287 288 504 287 289								, ·	
Section								, ·	
Saturday, Cotober 01, 2011 353 328 260 941 Kabbalah/Siemens 4,832	0.00	0.005	W 11 11						
Sunday, October 02, 2011 342 300 195 837	8,30							, i	
Monday, October 02, 2011 246 202 212 660	4,83	4,832	Kappaian/Siemens					,	
Tuesday, October 64, 2011 176 181 221 578		+ +							
Description Proceedings Description		+						,	
2011 Thursday, October 06, 2011 79 81 253 418		† †						,	
Saturday, October 09, 2011 128 178 201 507		<u>† </u>							
Sunday October 10, 2011 134 136 162 432								,	
2011 Monday, October 10, 2011 119 129 189 437 (Columbus Day 2011 Tuesday, October 12, 2011 104 126 193 423 2011 Tursday, October 13, 2011 75 121 210 406 2011 Tursday, October 13, 2011 75 121 210 406 2011 Tursday, October 14, 2011 84 351 218 653 2011 Saturday, October 15, 2011 229 327 165 721 2011 Sunday, October 16, 2011 132 188 157 4477 2011 Monday, October 17, 2011 107 168 195 4470 2011 Sutsday, October 18, 2011 63 111 216 390 2011 Mednesday, October 19, 2011 70 377 215 662 2011 Mednesday, October 19, 2011 122 316 227 665 2011 Tursday, October 20, 2011 123 316 227 665 2011 Saturday, October 20, 2011 128 416 208 842 2011 Saturday, October 22, 2011 218 416 208 842 2011 Saturday, October 23, 2011 241 417 166 824 2011 Monday, October 24, 2011 137 340 207 734 2011 Monday, October 25, 2011 168 294 221 683 2011 Monday, October 25, 2011 168 294 221 683 2011 Monday, October 25, 2011 168 294 221 683 2011 Monday, October 28, 2011 168 294 221 683 2011 Monday, October 28, 2011 108 209 2011 316 2011 Monday, October 28, 2011 108 2011 316 2011 Monday, October 29, 2011 202 367 778								,	
Description Tuesday October 12, 2011 141 153 196 490									
2011 Wednesday, October 12, 2011 104 126 193 423			Columbus Day					3	
DOTE Thursday, October 13, 2011 75 121 210 406		+						,	
Dots		+							
2011 Saturday, October 15, 2011 229 327 165 721		+							
2011 Sunday, October 16, 2011 132 188 157 477		+							
Description Tuesday October 19, 2011 63									
2011 Wednesday, October 20, 2011 122 316 227 665				470	195	168	107	Monday, October 17, 2011	2011
2011 Thursday, October 20, 2011 122 316 227 665									
DOTE Friday, October 22, 2011 168 398 228 794 2011 Saturday, October 22, 2011 241 417 166 824 2011 Sunday, October 23, 2011 241 417 166 824 2011 Monday, October 24, 2011 187 340 207 734 2011 Tuesday, October 25, 2011 162 356 226 744 2011 Tuesday, October 26, 2011 162 356 226 744 2011 Tursday, October 27, 2011 277 386 226 889 Southeast 2,415 23; 2011 Friday, October 28, 2011 316 205 215 736 2011 2011 Saturday, October 29, 2011 202 367 178 747 2011 Saturday, October 30, 2011 204 214 138 556 2011 316 205 215 736 2011 2011 Monday, October 31, 2011 106 302 165 573 Hallowen 2011 Tuesday, November 01, 2011 171 159 206 536 2011 204 214 318 556 2011 204 2011 316 302 165 573 Hallowen 2011 Tuesday, November 02, 2011 238 146 225 609 2011 316 302 307								,	
2011 Saturday, October 22, 2011 218 416 208 842		1						,	
2011 Sunday, October 23, 2011 241 417 166 824		-							
2011 Monday, October 24, 2011 187 340 207 734		+							
2011 Tuesday, October 25, 2011 168 294 221 683		+							
2011 Wednesday, October 26, 2011 162 356 226 744 2011 Thursday, October 27, 2011 277 386 226 889 Southeast 2,415 233 2011 Friday, October 28, 2011 316 205 215 736 367 378 374 374 374 374 374 374 374 374 374 374 374 374 374 374 374 374 375		1							
Priday				744	226	356	162	Wednesday, October 26, 2011	2011
2011 Saturday, October 29, 2011 202 367 178 747	232 2,64	2,415	Southeast	889	226	386	277	Thursday, October 27, 2011	2011
2011 Sunday, October 30, 2011 204 214 138 556 2011 Monday, October 31, 2011 106 302 165 573 Halloween									
2011 Monday, October 31, 2011 106 302 165 573 Halloween 2011 Tuesday, November 02, 2011 171 159 206 536 2011 Wednesday, November 02, 2011 238 146 225 609 2011 Thursday, November 03, 2011 216 224 223 663 2011 Friday, November 04, 2011 287 367 249 903 2011 Saturday, November 05, 2011 198 361 215 774 2011 Sunday, November 06, 2011 258 175 173 606 2011 Monday, November 08, 2011 147 156 216 519 2011 Tuesday, November 08, 2011 147 156 624 228 1,006 AAGL Group 6,010 6 2011 Wednesday, November 09, 2011 453 372 219 1,044 AAGL Group 5,638 18° 2011 Friday, November 11, 2011 230 273 212 715									
2011 Tuesday, November 01, 2011 171 159 206 536 2011 Wednesday, November 02, 2011 238 146 225 609 2011 Thursday, November 03, 2011 216 224 223 663 2011 Friday, November 04, 2011 287 367 249 903 2011 Saturday, November 05, 2011 198 361 215 774 2011 Sunday, November 06, 2011 258 175 173 606 2011 Monday, November 07, 2011 147 156 216 519 2011 Tuesday, November 08, 2011 154 624 228 1,006 AAGL Group 6,010 6 2011 Wednesday, November 09, 2011 453 372 219 1,044 AAGL Group 5,638 18 2011 Thursday, November 10, 2011 249 189 204 642 2 2011 Friday, November 11, 2011 230 273 212 715 715 <td></td> <td></td> <td>11.11</td> <td></td> <td></td> <td></td> <td></td> <td></td> <td></td>			11.11						
2011 Wednesday, November 02, 2011 238 146 225 609		-	Halloween					,	
2011 Thursday, November 03, 2011 216 224 223 663 2011 Friday, November 04, 2011 287 367 249 903 2011 Saturday, November 05, 2011 198 361 215 774 2011 Sunday, November 06, 2011 258 175 173 606 2011 Monday, November 07, 2011 147 156 216 519 2011 Tuesday, November 08, 2011 154 624 228 1,006 AAGL Group 6,010 2011 Wednesday, November 09, 2011 453 372 219 1,044 AAGL Group 5,638 18' 2011 Thursday, November 10, 2011 249 189 204 642 228 1,006 AAGL Group 5,638 18' 2011 Thursday, November 10, 2011 249 189 204 642 228 1,006 AAGL Group 5,638 18' 2011 Friday, November 11, 2011 230 273 212 715		+						3.	
2011 Friday, November 04, 2011 287 367 249 903 2011 Saturday, November 05, 2011 198 361 215 774 2011 Sunday, November 06, 2011 258 175 173 606 2011 Monday, November 07, 2011 147 156 216 519 2011 Tuesday, November 08, 2011 154 624 228 1,006 AAGL Group 6,010 6 2011 Wednesday, November 09, 2011 453 372 219 1,044 AAGL Group 5,638 18 2011 Thursday, November 10, 2011 249 189 204 642 22 1,006 AAGL Group 5,638 18 2011 Thursday, November 10, 2011 249 189 204 642 22 1,006 AAGL Group 5,638 18 2011 Friday, November 11, 2011 230 273 212 715 5 775 775 775 775 775 771 77		+						3.	
2011 Saturday, November 05, 2011 198 361 215 774 2011 Sunday, November 06, 2011 258 175 173 606 2011 Monday, November 07, 2011 147 156 216 519 2011 Tuesday, November 08, 2011 154 624 228 1,006 AAGL Group 6,010 6 2011 Wednesday, November 09, 2011 453 372 219 1,044 AAGL Group 5,638 18' 2011 Thursday, November 10, 2011 249 189 204 642 28 1,006 AAGL Group 5,638 18' 2011 Thursday, November 10, 2011 249 189 204 642 20 175 5 5 5638 18' 2011 Friday, November 11, 2011 230 273 212 715 5 7 5 7 11 201 301 321 321 7 7 11 301 301 301 301<		1 1							
2011 Monday, November 07, 2011 147 156 216 519 2011 Tuesday, November 08, 2011 154 624 228 1,006 AAGL Group 6,010 6 2011 Wednesday, November 09, 2011 453 372 219 1,044 AAGL Group 5,638 18 2011 Thursday, November 10, 2011 249 189 204 642 2 2011 Friday, November 11, 2011 230 273 212 715 5 18 2011 Sunday, November 12, 2011 182 319 210 711 18 201 711 19 201		<u> </u>							
2011 Tuesday, November 08, 2011 154 624 228 1,006 AAGL Group 6,010 6 2011 Wednesday, November 09, 2011 453 372 219 1,044 AAGL Group 5,638 18' 2011 Thursday, November 10, 2011 249 189 204 642									
2011 Wednesday, November 09, 2011 453 372 219 1,044 AAGL Group 5,638 18° 2011 Thursday, November 10, 2011 249 189 204 642 642 2011 Friday, November 11, 2011 230 273 212 715 5 2011 Saturday, November 12, 2011 182 319 210 711 5 2011 Sunday, November 13, 2011 240 240 177 657 5 2011 Monday, November 14, 2011 206 264 201 671 5 2011 Tuesday, November 15, 2011 265 354 221 840 6 2011 Wednesday, November 16, 2011 438 327 193 958 Phocuswright 6,113 60 2011 Thursday, November 18, 2011 372 412 215 999 Everst 1,568 50 2011 Saturday, November 19, 2011 249 498 209 956 1,035		 							
2011 Thursday, November 10, 2011 249 189 204 642 2011 Friday, November 11, 2011 230 273 212 715 2011 Saturday, November 12, 2011 182 319 210 711 2011 Sunday, November 13, 2011 240 240 177 657 2011 Monday, November 14, 2011 206 264 201 671 2011 Tuesday, November 15, 2011 265 354 221 840 2011 Wednesday, November 16, 2011 438 327 193 958 Phocuswright 6,113 60 2011 Thursday, November 17, 2011 400 370 237 1,007 Diamond AAA 4,569 512 2011 Friday, November 18, 2011 372 412 215 999 Everst 1,568 504 2011 Saturday, November 19, 2011 249 498 209 956 1,035 886 2011 Sunday, November 20, 2011 220 <td>6 6,01</td> <td></td> <td></td> <td></td> <td></td> <td></td> <td></td> <td>3.</td> <td></td>	6 6,01							3.	
2011 Friday, November 11, 2011 230 273 212 715 2011 Saturday, November 12, 2011 182 319 210 711 2011 Sunday, November 13, 2011 240 240 177 657 2011 Monday, November 14, 2011 206 264 201 671 2011 Tuesday, November 15, 2011 265 354 221 840 2011 Wednesday, November 16, 2011 438 327 193 958 Phocuswright 6,113 60 2011 Thursday, November 17, 2011 400 370 237 1,007 Diamond AAA 4,569 512 2011 Friday, November 18, 2011 372 412 215 999 Everst 1,568 504 2011 Saturday, November 19, 2011 249 498 209 956 1,035 886 2011 Sunday, November 20, 2011 220 248 149 617 617 617 617 617 617	181 5,81	5,638	AAGL Group						
2011 Saturday, November 12, 2011 182 319 210 711 2011 Sunday, November 13, 2011 240 240 177 657 2011 Monday, November 14, 2011 206 264 201 671 2011 Tuesday, November 15, 2011 265 354 221 840 2011 Wednesday, November 16, 2011 438 327 193 958 Phocuswright 6,113 66 2011 Thursday, November 17, 2011 400 370 237 1,007 Diamond AAA 4,569 512 2011 Friday, November 18, 2011 372 412 215 999 Everst 1,568 504 2011 Sunday, November 19, 2011 249 498 209 956 1,035 886 2011 Sunday, November 20, 2011 220 248 149 617 142 451 451 451 142 451 142 451 142 451 144 451 148		+						,	
2011 Sunday, November 13, 2011 240 240 177 657 2011 Monday, November 14, 2011 206 264 201 671 2011 Tuesday, November 15, 2011 265 354 221 840 2011 Wednesday, November 16, 2011 438 327 193 958 Phocuswright 6,113 66 2011 Thursday, November 17, 2011 400 370 237 1,007 Diamond AAA 4,569 512 2011 Friday, November 18, 2011 372 412 215 999 Everst 1,568 504 2011 Saturday, November 19, 2011 249 498 209 956 1,035 886 2011 Sunday, November 20, 2011 220 248 149 617 142 451 142 451 142 451 142 451 148 148 148 148 148 148 148 148 148 148 148 148 148		+ +							
2011 Monday, November 14, 2011 206 264 201 671 2011 Tuesday, November 15, 2011 265 354 221 840 2011 Wednesday, November 16, 2011 438 327 193 958 Phocuswright 6,113 60 2011 Thursday, November 17, 2011 400 370 237 1,007 Diamond AAA 4,569 512 2011 Friday, November 18, 2011 372 412 215 999 Everst 1,568 50 2011 Saturday, November 19, 2011 249 498 209 956 1,035 886 2011 Sunday, November 20, 2011 220 248 149 617 142 451 142 451 142 451 142 451 142 451 143 144 145 145 146 146 146 147 146 147 147 147 148 146 147 147 148 148 148		+							
2011 Tuesday, November 15, 2011 265 354 221 840 2011 Wednesday, November 16, 2011 438 327 193 958 Phocuswright 6,113 6(2011 Thursday, November 17, 2011 400 370 237 1,007 Diamond AAA 4,569 512 2011 Friday, November 18, 2011 372 412 215 999 Everst 1,568 50 2011 Saturday, November 19, 2011 249 498 209 956 1,035 886 2011 Sunday, November 20, 2011 220 248 149 617 142 451 142 451 144 1451 142 451 144 1451 144 1451 144 1451 144 1451 <td></td> <td>†</td> <td></td> <td></td> <td></td> <td></td> <td></td> <td></td> <td></td>		†							
2011 Thursday, November 17, 2011 400 370 237 1,007 Diamond AAA 4,569 512 2011 Friday, November 18, 2011 372 412 215 999 Everst 1,568 504 2011 Saturday, November 19, 2011 249 498 209 956 1,035 889 2011 Sunday, November 20, 2011 220 248 149 617 451 451 451 451 461		<u> </u>							
2011 Friday, November 18, 2011 372 412 215 999 Everst 1,568 504 2011 Saturday, November 19, 2011 249 498 209 956 1,035 886 2011 Sunday, November 20, 2011 220 248 149 617	60 6,17		•						
2011 Saturday, November 19, 2011 249 498 209 956 1,035 886 2011 Sunday, November 20, 2011 220 248 149 617 2011 Monday, November 21, 2011 138 171 142 451 2011 Tuesday, November 22, 2011 99 237 152 488	512 5,08								
2011 Sunday, November 20, 2011 220 248 149 617 2011 Monday, November 21, 2011 138 171 142 451 2011 Tuesday, November 22, 2011 99 237 152 488	504 2,07		Everst						
2011 Monday, November 21, 2011 138 171 142 451 2011 Tuesday, November 22, 2011 99 237 152 488	889 1,92	1,035							
2011 Tuesday, November 22, 2011 99 237 152 488		1							
		+						3.	
2011 Wednesday, November 23, 2011 108 225 158 491		+ +							
2011 Thursday, November 24, 2011 150 345 144 639 Thanksgiving Day		+	Thanksgiving Dav						
2011 Friday, November 25, 2011 203 349 161 713		1 1	· · · · · · · · · · · · · · · · · · ·						

Date Date Totals			Self Parked	Valet Parked	Employee			Hotel Event	Local/Social Event	
Startedge, November 22, 2011 199 275 176 640 170	Year	Date				Total	Holidays/Event			Total People
2011 Sunday, November 27, 2011 1997 245 136 560	-		189	275				·	3	
Descriptor Proceedings Proceedings Proceedings Proceedings Procedings Procedings Procedings Procedings Proceedings Procedings Procedings	2011	Sunday, November 27, 2011	159		136	540				
Wednesday, November 30, 2011 150 309 279 678 580		ž .								
Description										
Friday December 02, 2011 468 327 227 5992 medex 3.749 555		, , , , , , , , , , , , , , , , , , , ,					Ima o alou	2 400	Γ/	2.4/4
2011 Sahurity, December 07, 2011 286 302 294 881 2011 Sunday, December 05, 2011 294 1196 107 627 2011 1040 2011		,								2,464 4,274
2011 Monday, December 04, 2011 924 196 167 627 2011 Monday, December 05, 2011 93 112 202 407 2011 Weinstey, December 06, 2011 97 138 209 428 2011 Weinstey, December 07, 2011 66 147 215 428 2011 Thurdsy, December 18, 2011 172 206 195 428 2011 Thurdsy, December 18, 2011 172 206 195 429 2011 Thurdsy, December 18, 2011 185 187 207 208 195 429 2011 Monday, December 18, 2011 185 187 207 208 195 187 208 208 208 208 208 208 208 208 208 208		,					intedex	3,707	303	4,214
2011 Weekey, December 06, 2011 77 138 209 448 2011 Weekey, December 07, 2011 66 147 215 266 2011 Firstsy, December 08, 2011 72 206 195 4473 2011 Firstsy, December 10, 2011 152 206 195 4473 2011 Stardsy, December 10, 2011 197 365 206 766 2011 Saturdsy, December 11, 2011 197 365 206 766 2011 Saturdsy, December 12, 2011 197 365 206 766 2011 Menday, December 12, 2011 225 117 195 337 1461 2011 Menday, December 12, 2011 225 117 195 337 147 2011 Through, December 12, 2011 227 197 198 198 198 198 198 198 198 198 198 198										
Wednesdy, December 07, 2011 66 147 215 448	2011			112	202					
Thursday, December 08, 2011 172 206 195 473 2011 Friday, December 09, 2011 197 366 200 708 2011										
Property Property		j								
2011 Saturday, December 10, 2011 197 396 205 768		,								
2011 Sunday, December 13, 2011 2015 227 91 216 534		ì								
Monday, December 12, 2011 225 117 196 537		,								
Wednesday, December 14, 2011 129 196 186 550 187	2011	,	225	117	195	537				
Thursday December 15, 2011 160 159 168 487	2011	,			216					
2011 Striday, December 16, 2011 148 216 185 549										
Saturday, December 17, 2011 164 474 204 842		3 · · · ·								
2011 Sunday, December 18, 2011 130 307 159 596		,						+		
Monday, December 19, 2011 122 229 140 492 141 259 171 172		,						+		
2011 Mednesdy, December 20, 2011 141 247 141 529								1		
Date		, · · · · · · · · · · · · · · · · · · ·								
2011 Setrotary December 23, 2011 133 275 167 575 276	2011	Wednesday, December 21, 2011	111		164	463				
2011 Saturday, December 24, 2011 161 441 158 760 Christmas Day Eve										
2011 Sunday, December 25, 2011 190 424 144 758 Cristmas Day Day		, · · · · ·					0			
Monday, December 26, 2011 221 442 141 804										
2011 Tuesday, December 27, 2011 123 132 172 527		,					Christmas Day Day			
186		,								
Dots Friday, December 30, 2011 201 350 206 757		,								
2012 Sunday, January 01, 2012 278 378 157 813 New Years Eve 190 705	2011	Thursday, December 29, 2011	171	693	202	1,066	Orange Bowl	145		145
2012 Sunday, January 02, 2012 278 378 157 813 New Years 150 460						_				
DOTE Monday, January 02, 2012 210 333 173 716	-	3								895
Description		, ,					New Years	150	460	610
Description								+		
2012 Thursday, January 06, 2012 256 238 170 664							Orange Bowl	615		615
2012 Saturday, January 07, 2012 129 356 175 660		, ,					orango bom	0.0		0.10
2012 Sunday, January 08, 2012 270 282 126 678	2012			238		664				
2012 Monday, January 09, 2012 120 195 145 460		, ,								
2012 Tuesday, January 10, 2012 144 181 162 487										
2012 Wednesday, January 11, 2012 94 149 167 410 413 414 413 413 414 413 414 413 414 413 414 414 415 413 414 415 413 414 415 413 414 415		<i>y y</i> .						-		
2012 Thursday, January 12, 2012 100 166 177 443		, ,								
2012 Friday, January 13, 2012 146 376 177 699 2012 Saturday, January 14, 2012 225 379 180 784 2012 Sunday, January 15, 2012 165 306 157 628 2012 Monday, January 17, 2012 179 227 206 598 Martin Luther King Day 2012 Tuesday, January 18, 2012 105 225 211 541 2012 Wednesday, January 18, 2012 105 225 211 541 2012 Thursday, January 18, 2012 170 340 236 746 2012 Friday, January 27, 2012 170 340 236 746 2012 Saturday, January 27, 2012 133 432 228 793 2012 Sunday, January 22, 2012 146 359 199 703 2012 Monday, January 23, 2012 145 92 211 448 2012 Tuesday, January 24, 2012 153 511 228 892		, ,								
2012 Saturday, January 14, 2012 225 379 180 784 2012 Sunday, January 15, 2012 165 306 157 628 2012 Monday, January 16, 2012 132 260 206 598 Martin Luther King Day 2012 Tuesday, January 17, 2012 179 227 206 612 2012 Wednesday, January 18, 2012 105 225 211 541 2012 Trirasday, January 19, 2012 126 316 214 656 2012 Friday, January 21, 2012 133 432 228 793 2012 Saturday, January 21, 2012 133 432 228 793 2012 Sunday, January 22, 2012 146 359 198 703 2012 Monday, January 23, 2012 145 92 211 448 2012 Tuesday, January 24, 2012 153 511 228 892 Index-Group Depart 5,133 95 2012 Thursday, January 25, 2012										
2012 Monday, January 16, 2012 132 260 206 598 Martin Luther King Day 2012 Tuesday, January 17, 2012 179 227 206 612 2012 Wednesday, January 18, 2012 105 225 211 541 2012 Thursday, January 19, 2012 126 316 214 656 2012 Friday, January 20, 2012 170 340 236 746 2012 Saturday, January 21, 2012 133 432 228 793 2012 Sunday, January 22, 2012 146 359 198 703 2012 Monday, January 23, 2012 145 92 211 448 2012 Tuesday, January 24, 2012 153 511 228 892 Index-Group Depart 5,133 95 2012 Wednesday, January 24, 2012 151 191 213 555 Arrival-Group 2012 Thursday, January 26, 2012 62 115 229 406 46 2012		, ,	225		180	784				
2012 Tuesday, January 17, 2012 179 227 206 612 2012 Wednesday, January 18, 2012 105 225 211 541 2012 Thursday, January 19, 2012 126 316 214 656 2012 Friday, January 20, 2012 170 340 236 746 2012 Saturday, January 21, 2012 133 432 228 793 2012 Sunday, January 22, 2012 146 359 198 703 2012 Monday, January 23, 2012 145 92 211 448 2012 Tuesday, January 24, 2012 153 511 228 892 Index-Group Depart 5,133 95 2012 Wednesday, January 24, 2012 151 191 213 555 Arrival-Group 2012 Thursday, January 26, 2012 62 115 229 406 9 2012 Friday, January 27, 2012 48 97 241 386 9 2012 Sunday, January 28, 201										
2012 Wednesday, January 18, 2012 105 225 211 541 2012 Thursday, January 19, 2012 126 316 214 656 2012 Friday, January 20, 2012 170 340 236 746 2012 Saturday, January 21, 2012 133 432 228 793 2012 Sunday, January 22, 2012 146 359 198 703 2012 Monday, January 23, 2012 145 92 211 448 2012 Tuesday, January 24, 2012 153 511 228 892 Index-Group Depart 5,133 95 2012 Wednesday, January 24, 2012 151 191 213 555 Arrival-Group 2012 Wednesday, January 26, 2012 62 115 229 406 2012 Friday, January 27, 2012 48 97 241 386 2012 Saturday, January 28, 2012 115 106 256 477 2012 Sunday, January 30, 2012 72 <							Martin Luther King Day	1		
2012 Thursday, January 19, 2012 126 316 214 656 2012 Friday, January 20, 2012 170 340 236 746 2012 Saturday, January 21, 2012 133 432 228 793 2012 Sunday, January 22, 2012 146 359 198 703 2012 Monday, January 23, 2012 145 92 211 448 2012 Tuesday, January 24, 2012 153 511 228 892 Index-Group Depart 5,133 95 2012 Wednesday, January 25, 2012 151 191 213 555 Arrival-Group 2012 Thursday, January 26, 2012 62 115 229 406 2012 Friday, January 27, 2012 48 97 241 386 2012 Saturday, January 28, 2012 115 106 256 477 2012 Sunday, January 30, 2012 72 144 200 416 161 399 2012 Tuesday, January 31, 2		, ,						+		
2012 Friday, January 20, 2012 170 340 236 746 2012 Saturday, January 21, 2012 133 432 228 793 2012 Sunday, January 22, 2012 146 359 198 703 2012 Monday, January 23, 2012 145 92 211 448 2012 Tuesday, January 24, 2012 153 511 228 892 Index-Group Depart 5,133 95 2012 Wednesday, January 25, 2012 151 191 213 555 Arrival-Group 101 102 102 102 103 104 1								+		
2012 Saturday, January 21, 2012 133 432 228 793 2012 Sunday, January 22, 2012 146 359 198 703 2012 Monday, January 23, 2012 145 92 211 448 2012 Tuesday, January 24, 2012 153 511 228 892 Index-Group Depart 5,133 95 2012 Wednesday, January 25, 2012 151 191 213 555 Arrival-Group 2012 Thursday, January 26, 2012 62 115 229 406 2012 Friday, January 27, 2012 48 97 241 386 2012 Saturday, January 28, 2012 115 106 256 477 2012 Sunday, January 29, 2012 92 146 161 399 2012 Monday, January 30, 2012 72 144 200 416 2012 Tuesday, January 31, 2012 81 110 234 425 2012 Wednesday, February 01, 2012 76 2		, ,								
2012 Sunday, January 22, 2012 146 359 198 703 2012 Monday, January 23, 2012 145 92 211 448 2012 Tuesday, January 24, 2012 153 511 228 892 Index-Group Depart 5,133 95 2012 Wednesday, January 25, 2012 151 191 213 555 Arrival-Group 2012 Thursday, January 26, 2012 62 115 229 406 2012 Friday, January 27, 2012 48 97 241 386 2012 Friday, January 28, 2012 115 106 256 477 2012 Sunday, January 28, 2012 92 146 161 399 2012 Monday, January 30, 2012 72 144 200 416 2012 Tuesday, January 31, 2012 81 110 234 425 2012 Wednesday, February 01, 2012 76 223 214 513 2012 Thursday, February 03, 2012 99 129								1		
2012 Tuesday, January 24, 2012 153 511 228 892 Index-Group Depart 5,133 95 2012 Wednesday, January 25, 2012 151 191 213 555 Arrival-Group 2012 Thursday, January 27, 2012 48 97 241 386 98 99	2012	Sunday, January 22, 2012	146	359	198	703				
2012 Wednesday, January 25, 2012 151 191 213 555 Arrival-Group 2012 Thursday, January 26, 2012 62 115 229 406 2012 Friday, January 27, 2012 48 97 241 386 2012 Saturday, January 28, 2012 115 106 256 477 2012 Sunday, January 29, 2012 92 146 161 399 2012 Monday, January 30, 2012 72 144 200 416 2012 Tuesday, January 31, 2012 81 110 234 425 2012 Wednesday, February 01, 2012 76 223 214 513 2012 Thursday, February 02, 2012 103 142 241 486 2012 Friday, February 03, 2012 99 129 231 459 2012 Saturday, February 04, 2012 79 104 215 398 2012 Sunday, February 05, 2012 71 71 215 357										
2012 Thursday, January 26, 2012 62 115 229 406 2012 Friday, January 27, 2012 48 97 241 386 2012 Saturday, January 28, 2012 115 106 256 477 2012 Sunday, January 29, 2012 92 146 161 399 2012 Monday, January 30, 2012 72 144 200 416 2012 Tuesday, January 31, 2012 81 110 234 425 2012 Wednesday, February 01, 2012 76 223 214 513 2012 Thursday, February 02, 2012 103 142 241 486 2012 Friday, February 03, 2012 99 129 231 459 2012 Saturday, February 04, 2012 79 104 215 398 2012 Sunday, February 05, 2012 71 71 215 357 2012 Monday, February 06, 2012 115 72 243 430								5,133	95	5,228
2012 Friday, January 27, 2012 48 97 241 386 2012 Saturday, January 28, 2012 115 106 256 477 2012 Sunday, January 29, 2012 92 146 161 399 2012 Monday, January 30, 2012 72 144 200 416 2012 Tuesday, January 31, 2012 81 110 234 425 2012 Wednesday, February 01, 2012 76 223 214 513 2012 Thursday, February 02, 2012 103 142 241 486 2012 Friday, February 03, 2012 99 129 231 459 2012 Saturday, February 04, 2012 79 104 215 398 2012 Sunday, February 05, 2012 71 71 215 357 2012 Monday, February 06, 2012 115 72 243 430							Arrivai-Group	+		
2012 Saturday, January 28, 2012 115 106 256 477 2012 Sunday, January 29, 2012 92 146 161 399 2012 Monday, January 30, 2012 72 144 200 416 2012 Tuesday, January 31, 2012 81 110 234 425 2012 Wednesday, February 01, 2012 76 223 214 513 2012 Thursday, February 02, 2012 103 142 241 486 2012 Friday, February 03, 2012 99 129 231 459 2012 Saturday, February 04, 2012 79 104 215 398 2012 Sunday, February 05, 2012 71 71 215 357 2012 Monday, February 06, 2012 115 72 243 430		, ,						+		
2012 Sunday, January 29, 2012 92 146 161 399 2012 Monday, January 30, 2012 72 144 200 416 2012 Tuesday, January 31, 2012 81 110 234 425 2012 Wednesday, February 01, 2012 76 223 214 513 2012 Thursday, February 02, 2012 103 142 241 486 2012 Friday, February 03, 2012 99 129 231 459 2012 Saturday, February 04, 2012 79 104 215 398 2012 Sunday, February 05, 2012 71 71 215 357 2012 Monday, February 06, 2012 115 72 243 430										
2012 Monday, January 30, 2012 72 144 200 416 2012 Tuesday, January 31, 2012 81 110 234 425 2012 Wednesday, February 01, 2012 76 223 214 513 2012 Thursday, February 02, 2012 103 142 241 486 2012 Friday, February 03, 2012 99 129 231 459 2012 Saturday, February 04, 2012 79 104 215 398 2012 Sunday, February 05, 2012 71 71 215 357 2012 Monday, February 06, 2012 115 72 243 430		, ,						1		
2012 Wednesday, February 01, 2012 76 223 214 513 2012 Thursday, February 02, 2012 103 142 241 486 2012 Friday, February 03, 2012 99 129 231 459 2012 Saturday, February 04, 2012 79 104 215 398 2012 Sunday, February 05, 2012 71 71 215 357 2012 Monday, February 06, 2012 115 72 243 430		, ,				416				
2012 Thursday, February 02, 2012 103 142 241 486 2012 Friday, February 03, 2012 99 129 231 459 2012 Saturday, February 04, 2012 79 104 215 398 2012 Sunday, February 05, 2012 71 71 215 357 2012 Monday, February 06, 2012 115 72 243 430		, ,								
2012 Friday, February 03, 2012 99 129 231 459 2012 Saturday, February 04, 2012 79 104 215 398 2012 Sunday, February 05, 2012 71 71 215 357 2012 Monday, February 06, 2012 115 72 243 430		, ,								
2012 Saturday, February 04, 2012 79 104 215 398 2012 Sunday, February 05, 2012 71 71 215 357 2012 Monday, February 06, 2012 115 72 243 430								+		
2012 Sunday, February 05, 2012 71 71 215 357 2012 Monday, February 06, 2012 115 72 243 430		j j								
2012 Monday, February 06, 2012 115 72 243 430		, ,						+		
		y . y .						1		
[2012] Tuesday, February 07, 2012] 52 74 224 350	2012	Tuesday, February 07, 2012	52	74	224	350				

		Self Parked	Valet Parked	Employee	1		Hotel Event	Local/Social Event	
Year	Date	Totals	Totals	Parking	Total	Holidays/Event	Banquet Covers	Catering Covers	Total People
2012	Wednesday, February 08, 2012	102	196	228	526		·	J	
2012	Thursday, February 09, 2012	133	241	212	586				
2012	Friday, February 10, 2012	168	141	222	531				
2012	Saturday, February 11, 2012	225	441	198	864				
2012	Sunday, February 12, 2012 Monday, February 13, 2012	253 107	280 254	170 185	703 546				
2012	Tuesday, February 14, 2012	138	243	210	591	Valentines Day			
2012	Wednesday, February 15, 2012	176	267	235	678	valentines day			
2012	Thursday, February 16, 2012	194	367	241	802				
2012	Friday, February 17, 2012	456	371	230	1,057	No records found	2,410	60	2,470
2012	Saturday, February 18, 2012	242	591	231	1,064	Love & Hope-Catering	830	1,626	2,456
2012	Sunday, February 19, 2012	178	470	166	814				
2012	Monday, February 20, 2012 Tuesday, February 21, 2012	185 167	428 316	180 210	793 693	President's Day			
2012	Wednesday, February 22, 2012	121	265	220	606				
2012	Thursday, February 23, 2012	155	220	230	605				
2012	Friday, February 24, 2012	161	83	254	498				
2012	Saturday, February 25, 2012	146	292	225	663				
2012	Sunday, February 26, 2012	95	250	216	561				
2012	Monday, February 27, 2012	53	104	250	407				
2012	Tuesday, February 28, 2012 Wednesday, February 29, 2012	67 103	165 143	253 239	485 485				
2012	Thursday, March 01, 2012	134	206	232	572				
2012	Friday, March 02, 2012	172	350	262	784				
2012	Saturday, March 03, 2012	178	324	228	730				
2012	Sunday, March 04, 2012	173	288	187	648				_
2012	Monday, March 05, 2012	128	217	220	565				
2012	Tuesday, March 06, 2012	145	169	247	561				
2012	Wednesday, March 07, 2012 Thursday, March 08, 2012	339 91	162 234	246	747 557				
2012	Friday, March 09, 2012	182	234	232 263	680				
2012	Saturday, March 10, 2012	169	269	215	653				
2012	Sunday, March 11, 2012	210	321	173	704				
2012	Monday, March 12, 2012	194	460	194	848	No records found	1,148	42	1,190
2012	Tuesday, March 13, 2012	188	251	208	647				
2012	Wednesday, March 14, 2012	209	261	223	693				
2012	Thursday, March 15, 2012	214	332	211	757				
2012	Friday, March 16, 2012 Saturday, March 17, 2012	260 220	306 300	235 207	801 727				
2012	Sunday, March 18, 2012	209	363	182	754				
2012	Monday, March 19, 2012	277	232	236	745				
2012	Tuesday, March 20, 2012	230	218	225	673				
2012	Wednesday, March 21, 2012	151	228	225	604				
2012	Thursday, March 22, 2012	138	243	251	632				
2012	Friday, March 23, 2012	201	336 459	218	755 874	No records found	140	4/4	(04
2012	Saturday, March 24, 2012 Sunday, March 25, 2012	217 155	356	198 158	669	No records found	140	464	604
2012	Monday, March 26, 2012	63	165	121	349				
2012	Tuesday, March 27, 2012	57	139	140	336				
2012	Wednesday, March 28, 2012	113	195	153	461				
2012	Thursday, March 29, 2012	136	160	177	473			-	
2012	Friday, March 30, 2012	176	518	207	901	No records found	646	11	657
2012	Saturday, March 31, 2012 Sunday, April 01, 2012	223 227	429 369	220 180	872 776	NOVA Dinner-Catering	792	1,462	2,254
2012	Monday, April 02, 2012	199	369	191	751				
2012	Tuesday, April 03, 2012	306	357	203		ACEDS-Group	1,352		1,352
2012	Wednesday, April 04, 2012	207	339	161	707		.,532		.,002
2012	Thursday, April 05, 2012	185	354	201	740				
2012	Friday, April 06, 2012	207	361	201	769				
2012	Saturday, April 07, 2012	221	412	160	793	F + 0 +	1		
2012	Sunday, April 08, 2012 Monday, April 09, 2012	230 189	349 350	175 183	754 722	Easter Sunday	+		
2012	Tuesday, April 10, 2012	189	350	211	746				
2012	Wednesday, April 11, 2012	178	330	193	701				
2012	Thursday, April 12, 2012	190	343	203	736				
2012	Friday, April 13, 2012	211	364	215	790		<u> </u>		
2012	Saturday, April 14, 2012	212	356	214	782				
2012	Sunday, April 15, 2012	121	178	255	554				
2012	Monday, April 16, 2012	65	64	237	366				
2012 2012	Tuesday, April 17, 2012 Wednesday, April 18, 2012	56 123	54 151	282 253	392 527				
2012	Thursday, April 19, 2012	186	300	224	710				
2012	Friday, April 20, 2012	117	198	238	553				
2012	Saturday, April 21, 2012	169	299	238	706				

	Self Parked Valet Parked Employee Hotel Event Local/Social Event				1				
Year	Date	Totals	Totals	Parking	Total	Holidays/Event	Banquet Covers	Catering Covers	Total People
2012	Sunday, April 22, 2012	228	322	196	746	Holiday37 Everit	Bunquet oovers	outering oovers	Total Leople
2012	Monday, April 23, 2012	147	214	225	586				
2012	Tuesday, April 24, 2012	152	211	234	597				
2012	Wednesday, April 25, 2012	155	243	163	561				
2012	Thursday, April 26, 2012	143	246	216	605				
2012 2012	Friday, April 27, 2012 Saturday, April 28, 2012	171 215	245 277	229 233	645 725				
2012	Saturday, April 28, 2012 Sunday, April 29, 2012	215	277	176	716				
2012	Monday, April 30, 2012	147	261	198	606				
2012	Tuesday, May 01, 2012	153	209	225	587				
2012	Wednesday, May 02, 2012	95	255	228	578				
2012	Thursday, May 03, 2012	280	334	223	837				
2012	Friday, May 04, 2012	204	361	225	790				
2012	Saturday, May 05, 2012 Sunday, May 06, 2012	227 200	285 307	240 181	752 688				
2012	Monday, May 07, 2012	145	220	200	565				
2012	Tuesday, May 08, 2012	146	181	222	549				
2012	Wednesday, May 09, 2012	140	214	235	589				
2012	Thursday, May 10, 2012	152	181	210	543				
2012	Friday, May 11, 2012	129	281	225	635				
2012	Saturday, May 12, 2012	153	185	222	560	Mathania D	-		
2012 2012	Sunday, May 13, 2012 Monday, May 14, 2012	188 142	330 73	163 199	681 414	Mother's Day	 		
2012	Tuesday, May 14, 2012	167	185	230	582		1		
2012	Wednesday, May 16, 2012	145	290	227	662				
2012	Thursday, May 17, 2012	135	207	222	564				
2012	Friday, May 18, 2012	201	413	230	844				
2012	Saturday, May 19, 2012	227	352	232	811				
2012	Sunday, May 20, 2012	175	445	186	806				
2012	Monday, May 21, 2012 Tuesday, May 22, 2012	113 128	174 184	181 178	468 490				
2012	Wednesday, May 23, 2012	134	192	170	490				
2012	Thursday, May 24, 2012	199	353	176	728				
2012	Friday, May 25, 2012	296	236	245		NOVA-Catering			
2012	Saturday, May 26, 2012	332	586	224	1,142	Weddings-Catering	60	1,240	1,300
2012	Sunday, May 27, 2012	384	473	193	1,050	Memorial Day - Weekend	210	692	902
2012	Monday, May 28, 2012	225	334	170	729	Memorial Day			
2012	Tuesday, May 29, 2012	88 88	165	151 162	404 563				
2012	Wednesday, May 30, 2012 Thursday, May 31, 2012	127	313 259	194	580				
2012	Friday, June 01, 2012	213	261	213	687				
2012	Saturday, June 02, 2012	333	411	189	933	No records found	2,071	250	2,321
2012	Sunday, June 03, 2012	197	223	153	573				
2012	Monday, June 04, 2012	70	116	154	340				
2012	Tuesday, June 05, 2012	73	145	208	426	Develope Corres	0.470		0.470
2012 2012	Wednesday, June 06, 2012 Thursday, June 07, 2012	318 317	407 182	245 250	970 749	Pershing-Group	8,472	-	8,472
2012	Friday, June 08, 2012	190	365	227	782				
2012	Saturday, June 09, 2012	297	346	213		No records found	1,150	1,782	2,932
2012	Sunday, June 10, 2012	240	383	195		No records found	1,092	892	1,984
2012	Monday, June 11, 2012	150	205	197	552				
2012	Tuesday, June 12, 2012	119	152	191	462				
2012	Wednesday, June 13, 2012	121	212	184	517		-		
2012 2012	Thursday, June 14, 2012 Friday, June 15, 2012	111 168	250 194	211 196	572 558				
2012	Saturday, June 15, 2012	243	366	162	771		 		
2012	Sunday, June 17, 2012	196	359	138	693	Father's Day			
2012	Monday, June 18, 2012	146	215	176	537				
2012	Tuesday, June 19, 2012	105	183	182	470				
2012	Wednesday, June 20, 2012	110	119	202	431				
2012	Thursday, June 21, 2012	112	110	222	444				
2012 2012	Friday, June 22, 2012 Saturday, June 23, 2012	128 167	408 294	221 188	757 649				
2012	Saturday, June 23, 2012 Sunday, June 24, 2012	99	162	149	410				
2012	Monday, June 25, 2012	70	130	190	390				
2012	Tuesday, June 26, 2012	65	162	220	447				
2012	Wednesday, June 27, 2012	114	173	208	495				
2012	Thursday, June 28, 2012	156	230	162	548				
2012	Friday, June 29, 2012	146	267	167	580				
2012	Saturday, June 30, 2012 Sunday, July 01, 2012	174 234	258 354	155 138	587 726				
2012	Monday, July 02, 2012	154	239	138	541				
2012	Tuesday, July 03, 2012	216	136	170	522				
			427	180		Independence Day	1		

		Colf Dowlood	Valot Darkad	Emandavias	1		Hotal Front	Least/Casial Fuent	
Year	Date	Self Parked Totals	Valet Parked Totals	Employee Parking	Total	Holidays/Event	Hotel Event Banquet Covers	Local/Social Event Catering Covers	Total People
2012	Thursday, July 05, 2012	215	315	195	725	riolidays/Everit	Banquet covers	catering covers	Total Feople
2012	Friday, July 06, 2012	202	346	181	729				
2012	Saturday, July 07, 2012	237	412	179	828				
2012	Sunday, July 08, 2012	251	249	163	663				
2012	Monday, July 09, 2012	217	271	159	647				
2012	Tuesday, July 10, 2012	205	285	171	661				
2012	Wednesday, July 11, 2012	142	215	176	533				
2012	Thursday, July 12, 2012	148	300	189	637				
2012	Friday, July 13, 2012	195	382	198	775				
2012	Sunday, July 15, 2012	185	361	212	758				
2012	Monday, July 16, 2012	112 103	167 186	159 177	438 466				
2012	Tuesday, July 17, 2012 Wednesday, July 18, 2012	138	279	205	622				
2012	Thursday, July 19, 2012	148	214	203	563				
2012	Friday, July 20, 2012	206	270	218	694				
2012	Saturday, July 21, 2012	238	348	188	774				
2012	Sunday, July 22, 2012	159	376	184	719				
2012	Monday, July 23, 2012	139	279	183	601				
2012	Tuesday, July 24, 2012	145	240	207	592				
2012	Wednesday, July 25, 2012	209	136	196	541				
2012	Thursday, July 26, 2012	157	412	204	773				
2012	Friday, July 27, 2012	163	442	207	812	-			
2012	Saturday, July 28, 2012	213	422	190	825				
2012	Sunday, July 29, 2012	196	622	143	961	No records found	780		780
2012	Monday, July 30, 2012	144	433	144	721		1		
2012	Tuesday, July 31, 2012	129	144	137	410		ļ		
2012	Wednesday, August 01, 2012	123	237	144	504				
2012	Thursday, August 02, 2012	121 145	245 267	150 161	516 573				
2012	Friday, August 03, 2012 Saturday, August 04, 2012	217	345	152	714				
2012	Sunday, August 04, 2012 Sunday, August 05, 2012	203	432	153	714				
2012	Monday, August 06, 2012	180	311	166	657				
2012	Tuesday, August 07, 2012	229	326	179	734				
2012	Wednesday, August 08, 2012	263	300	175	738				
2012	Thursday, August 09, 2012	153	246	166	565				
2012	Friday, August 10, 2012	147	262	170	579				
2012	Saturday, August 11, 2012	187	440	140	767				
2012	Sunday, August 12, 2012	150	236	103	489				
2012	Monday, August 13, 2012	101	307	124	532				
2012	Tuesday, August 14, 2012	100	235	124	459				
2012	Wednesday, August 15, 2012	112	224	116	452				
2012	Thursday, August 16, 2012	130	225	134	489				
2012 2012	Friday, August 17, 2012 Saturday, August 18, 2012	162 248	284 307	135 131	581 686				
2012	Sunday, August 19, 2012	146	214	10	370				
2012	Monday, August 20, 2012	93	151	121	365				
2012	Tuesday, August 21, 2012	99	162	137	398				
2012	Wednesday, August 22, 2012	142	318	163	623				
2012	Thursday, August 23, 2012	191	372	197	760				
2012	Friday, August 24, 2012	281	577	191	1,049	Florida League-Group	6,336		6,336
2012	Saturday, August 25, 2012	278	292	159	729				
2012	Sunday, August 26, 2012	67	131	109	307			-	
2012	Monday, August 27, 2012	87	127	130	344				
2012	Tuesday, August 28, 2012	93	132	156	381				
2012	Wednesday, August 29, 2012	125	310	148	583		ļ		
2012	Thursday, August 30, 2012	85	216	141	442		1		
2012	Friday, August 31, 2012	105	220	155	480		1		
2012 2012	Saturday, September 01, 2012 Sunday, September 02, 2012	285 308	336 592	178 150	799	No records found	1	88	88
2012	Monday, September 02, 2012	308 178	257	137		Labor Day	+	88	88
2012	Tuesday, September 04, 2012	89	188	137	421	Labor Day	+		
2012	Wednesday, September 05, 2012	155	299	163	617				
2012	Thursday, September 06, 2012	195	306	176	677				
2012	Friday, September 07, 2012	149	189	171	509				
2012	Saturday, September 08, 2012	125	90	147	362				
2012	Sunday, September 09, 2012	138	192	150	480				
2012	Monday, September 10, 2012	180	288	190	658				
2012	Tuesday, September 11, 2012	171	179	195	545				
2012	Wednesday, September 12, 2012	197	104	169	470				
2012	Thursday, September 13, 2012	106	119	145	370			-	
2012	Friday, September 14, 2012	85	123	155	363				
2012	Saturday, September 15, 2012	142	317	164	623				
2012	Sunday, September 16, 2012	84	277	164	525				
2012	Monday, September 17, 2012	68	245	182	495				

	Self Parked Valet Parked Employee Hotel Event Local/Social Event						1		
Year	Date	Totals	Totals	Parking	Total	Holidays/Event	Banquet Covers	Catering Covers	Total People
2012	Tuesday, September 18, 2012	65	245	171	481	Holidays/Everit	Bariquet covers	Catering Covers	Total Feople
2012	Wednesday, September 19, 2012	88	245	196	529				
2012	Thursday, September 20, 2012	83	205	180	468				
2012	Friday, September 21, 2012	86	217	158	461				
2012	Saturday, September 22, 2012	110	589	168	867				
2012	Sunday, September 23, 2012	92	200	139	431				
2012	Monday, September 24, 2012	84	174	167	425				
2012	Tuesday, September 25, 2012	144	154	167	465				
2012	Wednesday, September 26, 2012	202	290	163	655				
2012	Thursday, September 27, 2012	146	196	162	504				
2012	Friday, September 28, 2012	140 179	242 375	153 147	535 701				
2012	Saturday, September 29, 2012 Sunday, September 30, 2012	214	274	159	647				
2012	Monday, October 01, 2012	132	185	174	491				
2012	Tuesday, October 02, 2012	141	166	179	486				
2012	Wednesday, October 03, 2012	139	112	174	425				
2012	Thursday, October 04, 2012	77	111	157	345				
2012	Friday, October 05, 2012	122	224	163	509				
2012	Saturday, October 06, 2012	165	259	164	588				
2012	Sunday, October 07, 2012	158	157	158	473				
2012	Monday, October 08, 2012	115	204	159	478	Columbus Day			
2012	Tuesday, October 09, 2012	78	150	177	405				
2012	Wednesday, October 10, 2012	82	145	189	416		<u> </u>		
2012	Thursday, October 11, 2012	99	155	200	454				
2012	Friday, October 12, 2012	119	165	189	473				
2012	Saturday, October 13, 2012	126	237	180	543				
2012	Sunday, October 14, 2012 Monday, October 15, 2012	126 175	167 156	177 195	470 526				
2012	Tuesday, October 16, 2012	175	170	179	526				
2012	Wednesday, October 17, 2012	158	189	208	555				
2012	Thursday, October 17, 2012	147	171	198	516				
2012	Friday, October 19, 2012	126	241	195	562				
2012	Saturday, October 20, 2012	197	266	192	655				
2012	Sunday, October 21, 2012	196	206	173	575				
2012	Monday, October 22, 2012	189	168	189	546				
2012	Tuesday, October 23, 2012	175	227	216	618				
2012	Wednesday, October 24, 2012	282	231	207	720				
2012	Thursday, October 25, 2012	306	348	195		Medical Tourism Group	4,024	57	4,081
2012	Friday, October 26, 2012	280	293	201	774	Medical Tourism Group			1 000
2012	Saturday, October 27, 2012	342	279	195	816 522	Medical Tourism Group	408	814	1,222
2012	Sunday, October 28, 2012 Monday, October 29, 2012	134	215	173					
2012		100	00	202					
2012		180	90	203	473				
	Tuesday, October 30, 2012	328	152	203	473 683	Halloween			
	Tuesday, October 30, 2012 Wednesday, October 31, 2012	328 153	152 233	203 201	473 683 587	Halloween			
2012	Tuesday, October 30, 2012 Wednesday, October 31, 2012 Thursday, November 01, 2012	328 153 137	152 233 212	203 201 202	473 683 587 551	Halloween			
	Tuesday, October 30, 2012 Wednesday, October 31, 2012 Thursday, November 01, 2012 Friday, November 02, 2012	328 153	152 233	203 201	473 683 587	Halloween			
2012 2012 2012	Tuesday, October 30, 2012 Wednesday, October 31, 2012 Thursday, November 01, 2012	328 153 137 154	152 233 212 235	203 201 202 222	473 683 587 551 611	Halloween			
2012 2012	Tuesday, October 30, 2012 Wednesday, October 31, 2012 Thursday, November 01, 2012 Friday, November 02, 2012 Saturday, November 03, 2012	328 153 137 154 161	152 233 212 235 310	203 201 202 222 187	473 683 587 551 611 658	Halloween			
2012 2012 2012 2012 2012 2012	Tuesday, October 30, 2012 Wednesday, October 31, 2012 Thursday, November 01, 2012 Friday, November 02, 2012 Saturday, November 03, 2012 Sunday, November 04, 2012 Monday, November 05, 2012 Tuesday, November 06, 2012	328 153 137 154 161 141 128 208	152 233 212 235 310 144 376 263	203 201 202 222 227 187 162	473 683 587 551 611 658 447	Halloween			
2012 20	Tuesday, October 30, 2012 Wednesday, October 31, 2012 Thursday, November 01, 2012 Friday, November 02, 2012 Saturday, November 03, 2012 Sunday, November 04, 2012 Monday, November 05, 2012 Tuesday, November 06, 2012 Wednesday, November 07, 2012	328 153 137 154 161 141 128 208 251	152 233 212 235 310 144 376 263 337	203 201 202 222 187 162 189 203 212	473 683 587 551 611 658 447 693 674	Halloween Show East/ECOG-Group	2,136	427	2,563
2012 2012 2012 2012 2012 2012 2012 2012	Tuesday, October 30, 2012 Wednesday, October 31, 2012 Thursday, November 01, 2012 Friday, November 02, 2012 Saturday, November 03, 2012 Sunday, November 04, 2012 Monday, November 05, 2012 Tuesday, November 06, 2012 Wednesday, November 07, 2012 Thursday, November 07, 2012 Thursday, November 08, 2012	328 153 137 154 161 141 128 208 251	152 233 212 235 310 144 376 263 337 281	203 201 202 222 187 162 189 203 212	473 683 587 551 611 658 447 693 674 800		2,136	427	2,563
2012 2012 2012 2012 2012 2012 2012 2012	Tuesday, October 30, 2012 Wednesday, October 31, 2012 Thursday, November 01, 2012 Friday, November 02, 2012 Saturday, November 03, 2012 Sunday, November 04, 2012 Monday, November 05, 2012 Tuesday, November 06, 2012 Wednesday, November 07, 2012 Thursday, November 08, 2012 Friday, November 08, 2012	328 153 137 154 161 141 128 208 251 187	152 233 212 235 310 144 376 263 337 281	203 201 202 222 187 162 189 203 212 222 231	473 683 587 551 611 658 447 693 674 800 690 564		2,136	427	2,563
2012 2012 2012 2012 2012 2012 2012 2012	Tuesday, October 30, 2012 Wednesday, October 31, 2012 Thursday, November 01, 2012 Friday, November 02, 2012 Saturday, November 03, 2012 Sunday, November 04, 2012 Monday, November 05, 2012 Tuesday, November 06, 2012 Wednesday, November 07, 2012 Thursday, November 08, 2012 Friday, November 08, 2012 Friday, November 09, 2012 Saturday, November 09, 2012	328 153 137 154 161 141 128 208 251 187 134	152 233 212 235 310 144 376 263 337 281 199	203 201 202 222 187 162 189 203 212 222 231 211	473 683 587 551 611 658 447 693 674 800 690 564	Show East/ECOG-Group	2,136	427	2,563
2012 2012 2012 2012 2012 2012 2012 2012	Tuesday, October 30, 2012 Wednesday, October 31, 2012 Thursday, November 01, 2012 Friday, November 02, 2012 Saturday, November 03, 2012 Sunday, November 04, 2012 Monday, November 05, 2012 Tuesday, November 06, 2012 Wednesday, November 07, 2012 Thursday, November 08, 2012 Friday, November 08, 2012 Friday, November 09, 2012 Saturday, November 10, 2012 Saturday, November 10, 2012 Sunday, November 11, 2012	328 153 137 154 161 141 128 208 251 187 134 123	152 233 212 235 310 144 376 263 337 281 199 149	203 201 202 222 187 162 203 212 222 231 211 175	473 683 587 551 611 658 447 693 674 800 690 564 483		2,136	427	2,563
2012 2012 2012 2012 2012 2012 2012 2012	Tuesday, October 30, 2012 Wednesday, October 31, 2012 Thursday, November 01, 2012 Friday, November 02, 2012 Saturday, November 03, 2012 Sunday, November 04, 2012 Monday, November 05, 2012 Tuesday, November 06, 2012 Wednesday, November 07, 2012 Thursday, November 08, 2012 Friday, November 09, 2012 Saturday, November 09, 2012 Saturday, November 10, 2012 Sunday, November 11, 2012 Monday, November 11, 2012 Monday, November 12, 2012	328 153 137 154 161 141 128 208 251 187 134 123 105	152 233 212 235 310 144 376 263 337 281 199 149	203 201 202 222 187 162 203 212 222 231 211 175 196	473 683 587 551 611 658 447 693 674 800 690 564 483 440	Show East/ECOG-Group	2,136	427	2,563
2012 2012 2012 2012 2012 2012 2012 2012	Tuesday, October 30, 2012 Wednesday, October 31, 2012 Thursday, November 01, 2012 Friday, November 02, 2012 Saturday, November 03, 2012 Sunday, November 04, 2012 Monday, November 05, 2012 Tuesday, November 06, 2012 Wednesday, November 07, 2012 Thursday, November 08, 2012 Friday, November 09, 2012 Saturday, November 10, 2012 Saturday, November 11, 2012 Monday, November 11, 2012 Monday, November 12, 2012 Tuesday, November 13, 2012	328 153 137 154 161 141 128 208 251 187 134 123 105 111	152 233 212 235 310 144 376 263 337 281 199 149 160 199 221	203 201 202 222 187 162 189 203 212 222 231 211 175 196 215	473 683 587 551 611 658 447 693 674 800 564 483 440 506	Show East/ECOG-Group	2,136	427	2,563
2012 2012 2012 2012 2012 2012 2012 2012	Tuesday, October 30, 2012 Wednesday, October 31, 2012 Thursday, November 01, 2012 Friday, November 02, 2012 Saturday, November 03, 2012 Sunday, November 04, 2012 Monday, November 05, 2012 Tuesday, November 06, 2012 Wednesday, November 07, 2012 Thursday, November 08, 2012 Friday, November 09, 2012 Saturday, November 10, 2012 Sunday, November 11, 2012 Monday, November 11, 2012 Monday, November 12, 2012 Tuesday, November 13, 2012 Wednesday, November 13, 2012 Wednesday, November 13, 2012	328 153 137 154 161 141 128 208 251 187 134 123 105 111 161	152 233 212 235 310 144 376 263 337 281 199 149 160 199 221	203 201 202 222 187 162 189 203 212 222 231 211 175 196 215 231	473 683 587 551 611 658 447 693 674 800 660 564 483 440 506	Show East/ECOG-Group	2,136	427	2,563
2012 2012 2012 2012 2012 2012 2012 2012	Tuesday, October 30, 2012 Wednesday, October 31, 2012 Thursday, November 01, 2012 Friday, November 02, 2012 Saturday, November 03, 2012 Sunday, November 04, 2012 Monday, November 05, 2012 Tuesday, November 06, 2012 Wednesday, November 07, 2012 Thursday, November 08, 2012 Friday, November 08, 2012 Friday, November 10, 2012 Saturday, November 11, 2012 Monday, November 12, 2012 Tuesday, November 12, 2012 Tuesday, November 13, 2012 Wednesday, November 13, 2012 Wednesday, November 14, 2012 Thursday, November 14, 2012	328 153 137 154 161 141 128 208 251 187 134 123 105 111 161 110	152 233 212 235 310 144 376 263 337 281 199 149 160 199 221 271	203 201 202 222 187 162 189 203 212 222 231 211 175 196 215 231 218	473 683 587 551 611 658 447 693 674 800 690 564 483 440 506 597 612	Show East/ECOG-Group	2,136	427	2,563
2012 2012 2012 2012 2012 2012 2012 2012	Tuesday, October 30, 2012 Wednesday, October 31, 2012 Thursday, November 01, 2012 Friday, November 02, 2012 Saturday, November 03, 2012 Sunday, November 04, 2012 Monday, November 05, 2012 Tuesday, November 06, 2012 Wednesday, November 07, 2012 Thursday, November 08, 2012 Friday, November 09, 2012 Saturday, November 10, 2012 Sunday, November 11, 2012 Monday, November 11, 2012 Monday, November 12, 2012 Tuesday, November 13, 2012 Wednesday, November 13, 2012 Wednesday, November 13, 2012	328 153 137 154 161 141 128 208 251 187 134 123 105 111 161	152 233 212 235 310 144 376 263 337 281 199 149 160 199 221	203 201 202 222 187 162 189 203 212 222 231 211 175 196 215 231	473 683 587 551 611 658 447 693 674 800 660 564 483 440 506	Show East/ECOG-Group	2,136	427	2,563
2012 2012 2012 2012 2012 2012 2012 2012	Tuesday, October 30, 2012 Wednesday, October 31, 2012 Thursday, November 01, 2012 Friday, November 02, 2012 Saturday, November 03, 2012 Sunday, November 04, 2012 Monday, November 05, 2012 Tuesday, November 06, 2012 Wednesday, November 07, 2012 Thursday, November 08, 2012 Friday, November 09, 2012 Saturday, November 10, 2012 Sunday, November 11, 2012 Monday, November 12, 2012 Tuesday, November 13, 2012 Wednesday, November 13, 2012 Wednesday, November 15, 2012 Thursday, November 15, 2012 Thursday, November 15, 2012 Friday, November 15, 2012	328 153 137 154 161 141 128 208 251 187 134 123 105 111 161 110 177	152 233 212 235 310 144 376 263 337 281 199 149 160 199 221 271 252	203 201 202 222 187 162 189 203 212 222 231 211 175 196 215 231 218 205	473 683 587 551 611 658 447 693 674 800 690 564 483 440 506 597 612 647	Show East/ECOG-Group	2,136	427	2,563
2012 2012 2012 2012 2012 2012 2012 2012	Tuesday, October 30, 2012 Wednesday, October 31, 2012 Thursday, November 01, 2012 Friday, November 02, 2012 Saturday, November 03, 2012 Sunday, November 03, 2012 Monday, November 05, 2012 Tuesday, November 06, 2012 Wednesday, November 07, 2012 Thursday, November 08, 2012 Friday, November 09, 2012 Saturday, November 10, 2012 Sunday, November 11, 2012 Monday, November 11, 2012 Monday, November 13, 2012 Tuesday, November 13, 2012 Wednesday, November 14, 2012 Thursday, November 15, 2012 Thursday, November 15, 2012 Friday, November 16, 2012 Saturday, November 16, 2012 Saturday, November 16, 2012 Saturday, November 16, 2012	328 153 137 154 161 141 128 208 251 187 134 123 105 111 161 110 177 171	152 233 212 235 310 144 376 263 337 281 199 149 160 199 221 271 252 272	203 201 202 222 187 162 189 203 212 222 231 211 175 196 215 231 218 205 193	473 683 587 551 611 658 447 693 674 800 690 564 483 440 506 597 612 647 648 651 401	Show East/ECOG-Group	2,136	427	2,563
2012 2012 2012 2012 2012 2012 2012 2012	Tuesday, October 30, 2012 Wednesday, October 31, 2012 Thursday, November 01, 2012 Friday, November 02, 2012 Saturday, November 03, 2012 Sunday, November 04, 2012 Monday, November 06, 2012 Tuesday, November 06, 2012 Wednesday, November 07, 2012 Thursday, November 07, 2012 Thursday, November 09, 2012 Saturday, November 10, 2012 Sunday, November 11, 2012 Monday, November 11, 2012 Monday, November 12, 2012 Tuesday, November 13, 2012 Tuesday, November 14, 2012 Thursday, November 15, 2012 Friday, November 16, 2012 Friday, November 16, 2012 Saturday, November 17, 2012 Saturday, November 17, 2012 Saturday, November 17, 2012	328 153 137 154 161 141 128 208 251 187 134 123 105 111 161 177 171 160 93	152 233 212 235 310 144 376 263 337 281 199 149 160 199 221 271 252 272 272 278 168 135	203 201 202 222 187 162 189 203 212 222 231 175 196 215 231 218 205 219 219 211 211 215 219 219 211 211 215 217 218 218 219 219 219 219 219 210 210 210 210 210 210 210 210	473 683 587 551 611 693 674 800 690 564 443 440 506 597 612 647 648 651 401 328	Show East/ECOG-Group	2,136	427	2,563
2012 2012 2012 2012 2012 2012 2012 2012	Tuesday, October 30, 2012 Wednesday, October 31, 2012 Thursday, November 01, 2012 Friday, November 02, 2012 Saturday, November 03, 2012 Sunday, November 04, 2012 Monday, November 05, 2012 Tuesday, November 06, 2012 Wednesday, November 07, 2012 Thursday, November 08, 2012 Friday, November 09, 2012 Saturday, November 10, 2012 Sunday, November 10, 2012 Sunday, November 11, 2012 Monday, November 12, 2012 Tuesday, November 13, 2012 Wednesday, November 14, 2012 Thursday, November 15, 2012 Friday, November 16, 2012 Saturday, November 16, 2012 Saturday, November 18, 2012 Sunday, November 18, 2012 Sunday, November 18, 2012 Monday, November 18, 2012 Monday, November 19, 2012 Tuesday, November 19, 2012 Tuesday, November 19, 2012 Wednesday, November 20, 2012 Wednesday, November 20, 2012	328 153 137 154 161 141 128 208 251 187 134 123 105 111 161 110 177 171 160 93 60 101 70	152 233 212 235 310 144 376 263 337 281 199 149 160 199 221 271 252 272 298 168 135 125	203 201 202 222 187 162 189 203 212 222 231 211 175 196 215 231 218 205 193 140 133 145	473 683 587 551 611 693 674 800 690 564 480 506 597 612 647 648 651 401 328 371	Show East/ECOG-Group Veterans Day	2,136	427	2,563
2012 2012 2012 2012 2012 2012 2012 2012	Tuesday, October 30, 2012 Wednesday, October 31, 2012 Thursday, November 01, 2012 Friday, November 02, 2012 Saturday, November 03, 2012 Sunday, November 03, 2012 Monday, November 05, 2012 Tuesday, November 06, 2012 Wednesday, November 07, 2012 Thursday, November 08, 2012 Friday, November 09, 2012 Saturday, November 10, 2012 Sunday, November 11, 2012 Monday, November 12, 2012 Tuesday, November 13, 2012 Wednesday, November 15, 2012 Truesday, November 17, 2012 Tuesday, November 17, 2012 Sunday, November 17, 2012 Saturday, November 18, 2012 Friday, November 17, 2012 Sunday, November 18, 2012 Sunday, November 19, 2012 Wednesday, November 19, 2012 Uruesday, November 19, 2012 Wednesday, November 19, 2012 Wednesday, November 20, 2012 Wednesday, November 20, 2012 Wednesday, November 21, 2012 Thursday, November 21, 2012	328 153 137 154 161 141 128 208 251 187 134 123 105 111 161 110 177 171 160 93 60 101 70 60	152 233 212 235 310 144 376 263 337 281 199 149 160 199 221 271 252 272 298 168 135 135	203 201 202 222 187 162 189 203 212 222 231 211 175 196 215 231 218 205 193 194 194 195 196 197 197 197 198 199 199 199 199 199 199 199	473 683 587 551 611 658 447 693 674 800 690 564 483 440 506 647 648 651 401 328 371 364 400	Show East/ECOG-Group	2,136	427	2,563
2012 2012 2012 2012 2012 2012 2012 2012	Tuesday, October 30, 2012 Wednesday, October 31, 2012 Thursday, November 01, 2012 Friday, November 02, 2012 Saturday, November 03, 2012 Sunday, November 03, 2012 Monday, November 05, 2012 Tuesday, November 06, 2012 Wednesday, November 07, 2012 Thursday, November 08, 2012 Friday, November 09, 2012 Saturday, November 10, 2012 Sunday, November 11, 2012 Monday, November 12, 2012 Tuesday, November 13, 2012 Wednesday, November 15, 2012 Triesday, November 16, 2012 Thursday, November 17, 2012 Saturday, November 17, 2012 Saturday, November 17, 2012 Saturday, November 17, 2012 Sunday, November 18, 2012 Monday, November 19, 2012 Wednesday, November 19, 2012 Useday, November 19, 2012 Wednesday, November 19, 2012 Wednesday, November 21, 2012 Thursday, November 21, 2012 Thursday, November 21, 2012 Thursday, November 22, 2012 Friday, November 22, 2012	328 153 137 154 161 141 128 208 251 187 134 123 105 111 161 110 177 171 160 93 60 101 70 60 105	152 233 212 235 310 144 376 263 337 281 199 149 160 199 221 271 252 272 298 168 135 125 137	203 201 202 222 187 162 189 203 211 212 222 231 211 175 196 215 231 218 205 193 140 133 145 157 180	473 683 587 551 611 658 447 693 674 800 690 564 483 440 506 597 612 647 648 651 401 328 371 364 400	Show East/ECOG-Group Veterans Day	2,136	427	2,563
2012 2012 2012 2012 2012 2012 2012 2012	Tuesday, October 30, 2012 Wednesday, October 31, 2012 Thursday, November 01, 2012 Friday, November 02, 2012 Saturday, November 03, 2012 Sunday, November 03, 2012 Monday, November 05, 2012 Tuesday, November 06, 2012 Wednesday, November 07, 2012 Thursday, November 08, 2012 Friday, November 09, 2012 Saturday, November 10, 2012 Sunday, November 11, 2012 Monday, November 12, 2012 Tuesday, November 13, 2012 Wednesday, November 14, 2012 Tuesday, November 15, 2012 Triday, November 16, 2012 Thursday, November 17, 2012 Saturday, November 17, 2012 Saturday, November 18, 2012 Monday, November 19, 2012 Tuesday, November 20, 2012 Thursday, November 22, 2012 Thursday, November 22, 2012 Friday, November 23, 2012 Saturday, November 23, 2012 Saturday, November 23, 2012	328 153 137 154 161 141 128 208 251 187 134 123 105 111 161 110 177 171 160 93 60 101 70 60 105 69	152 233 212 235 310 144 376 263 337 281 199 149 160 199 221 271 252 272 298 168 135 125 137 160	203 201 202 222 187 162 189 203 211 212 222 231 211 175 196 215 231 218 205 193 140 133 133 145 157 180 184 205	473 683 587 551 611 658 447 693 674 800 690 564 483 440 597 612 647 648 651 401 328 371 364 400 470	Show East/ECOG-Group Veterans Day	2,136	427	2,563
2012 2012 2012 2012 2012 2012 2012 2012	Tuesday, October 30, 2012 Wednesday, October 31, 2012 Thursday, November 01, 2012 Friday, November 02, 2012 Saturday, November 03, 2012 Sunday, November 03, 2012 Monday, November 05, 2012 Tuesday, November 06, 2012 Wednesday, November 07, 2012 Thursday, November 08, 2012 Friday, November 09, 2012 Saturday, November 09, 2012 Saturday, November 10, 2012 Sunday, November 11, 2012 Monday, November 12, 2012 Tuesday, November 13, 2012 Wednesday, November 14, 2012 Tuesday, November 15, 2012 Thursday, November 15, 2012 Friday, November 16, 2012 Saturday, November 17, 2012 Sunday, November 18, 2012 Monday, November 19, 2012 Tuesday, November 19, 2012 Tuesday, November 19, 2012 Tuesday, November 20, 2012 Wednesday, November 20, 2012 Thursday, November 20, 2012 Thursday, November 22, 2012 Friday, November 23, 2012 Saturday, November 24, 2012 Sunday, November 24, 2012	328 153 137 154 161 141 128 208 251 187 134 123 105 111 161 110 177 171 160 93 60 101 105 69 136	152 233 212 235 310 144 376 263 337 281 199 149 160 199 221 271 252 272 298 168 135 125 137 160 181	203 201 202 222 187 162 189 203 211 212 222 231 211 175 196 215 231 218 205 193 140 133 145 157 180 184 205 149	473 683 587 551 611 658 447 693 674 800 690 596 440 506 597 612 647 648 651 401 328 371 364 470 470	Show East/ECOG-Group Veterans Day	2,136	427	2,563
2012 2012 2012 2012 2012 2012 2012 2012	Tuesday, October 30, 2012 Wednesday, October 31, 2012 Friday, November 01, 2012 Friday, November 02, 2012 Saturday, November 03, 2012 Sunday, November 05, 2012 Monday, November 05, 2012 Tuesday, November 06, 2012 Wednesday, November 07, 2012 Thursday, November 08, 2012 Friday, November 09, 2012 Saturday, November 09, 2012 Saturday, November 11, 2012 Monday, November 11, 2012 Monday, November 12, 2012 Tuesday, November 13, 2012 Wednesday, November 14, 2012 Thursday, November 15, 2012 Friday, November 16, 2012 Friday, November 17, 2012 Saturday, November 17, 2012 Sunday, November 19, 2012 Sunday, November 19, 2012 Tuesday, November 19, 2012 Tuesday, November 20, 2012 Wednesday, November 20, 2012 Wednesday, November 21, 2012 Thursday, November 22, 2012 Friday, November 23, 2012 Friday, November 23, 2012 Saturday, November 24, 2012 Sunday, November 24, 2012	328 153 137 154 161 141 128 208 251 187 134 105 111 161 110 177 171 160 93 60 101 70 60 105 69 136 69	152 233 212 235 310 144 376 263 337 281 199 149 160 199 221 271 252 272 272 298 168 135 125 137 160 181	203 201 202 222 231 211 175 196 215 231 218 215 231 218 215 205 193 140 133 145 157 180 184 205 149	473 683 587 551 611 693 674 800 690 564 483 440 506 597 612 647 648 328 371 364 400 400 451 389	Show East/ECOG-Group Veterans Day	2,136	427	2,563
2012 2012 2012 2012 2012 2012 2012 2012	Tuesday, October 30, 2012 Wednesday, October 31, 2012 Friday, November 01, 2012 Friday, November 02, 2012 Saturday, November 03, 2012 Sunday, November 05, 2012 Monday, November 05, 2012 Tuesday, November 06, 2012 Wednesday, November 07, 2012 Thursday, November 08, 2012 Friday, November 09, 2012 Saturday, November 09, 2012 Saturday, November 11, 2012 Monday, November 11, 2012 Monday, November 12, 2012 Tuesday, November 13, 2012 Wednesday, November 14, 2012 Truesday, November 15, 2012 Friday, November 16, 2012 Friday, November 16, 2012 Sunday, November 17, 2012 Sunday, November 19, 2012 Tuesday, November 19, 2012 Tuesday, November 20, 2012 Wednesday, November 20, 2012 Wednesday, November 20, 2012 Tuesday, November 21, 2012 Thursday, November 22, 2012 Friday, November 23, 2012 Saturday, November 23, 2012 Sunday, November 24, 2012 Sunday, November 25, 2012 Monday, November 26, 2012 Monday, November 26, 2012 Tuesday, November 26, 2012	328 153 137 154 161 141 128 208 251 187 134 123 105 111 161 110 177 171 160 93 60 101 70 60 105 69 136 64 120	152 233 212 235 310 144 376 263 337 281 199 149 160 199 221 271 252 272 298 168 135 125 137 160 181 177	203 201 202 222 287 187 162 189 203 212 222 231 211 175 196 215 231 218 205 193 1440 133 145 157 180 184 205 149 156	473 683 587 551 611 693 674 800 690 564 483 440 506 597 612 647 648 651 401 328 371 364 400 470 470	Show East/ECOG-Group Veterans Day	2,136	427	2,563
2012 2012 2012 2012 2012 2012 2012 2012	Tuesday, October 30, 2012 Wednesday, October 31, 2012 Friday, November 01, 2012 Friday, November 02, 2012 Saturday, November 03, 2012 Sunday, November 04, 2012 Monday, November 05, 2012 Tuesday, November 06, 2012 Wednesday, November 07, 2012 Thursday, November 08, 2012 Friday, November 09, 2012 Saturday, November 10, 2012 Sunday, November 10, 2012 Monday, November 11, 2012 Monday, November 13, 2012 Tuesday, November 13, 2012 Wednesday, November 14, 2012 Tuesday, November 15, 2012 Friday, November 16, 2012 Saturday, November 17, 2012 Sunday, November 17, 2012 Sunday, November 18, 2012 Sunday, November 19, 2012 Tuesday, November 19, 2012 Tuesday, November 20, 2012 Wednesday, November 20, 2012 Wednesday, November 21, 2012 Thursday, November 22, 2012 Friday, November 23, 2012 Saturday, November 23, 2012 Saturday, November 24, 2012 Sunday, November 25, 2012 Monday, November 26, 2012 Tuesday, November 27, 2012 Wednesday, November 27, 2012	328 153 137 154 161 141 128 208 251 187 134 123 105 111 161 110 177 171 160 101 70 60 105 69 136 64 120 124	152 233 212 235 310 144 376 263 337 281 199 149 160 199 221 271 252 272 298 168 135 125 137 160 181 177 104	203 201 202 222 187 162 189 203 211 211 175 196 215 231 218 205 193 140 133 145 157 180 184 205 149 156 195 202	473 683 587 551 611 693 674 800 690 564 483 440 506 597 612 647 648 651 401 328 371 364 400 470 451 389 378 525	Show East/ECOG-Group Veterans Day	2,136	427	2,563
2012 2012 2012 2012 2012 2012 2012 2012	Tuesday, October 30, 2012 Wednesday, October 31, 2012 Friday, November 01, 2012 Friday, November 02, 2012 Saturday, November 03, 2012 Sunday, November 05, 2012 Monday, November 05, 2012 Tuesday, November 06, 2012 Wednesday, November 07, 2012 Thursday, November 08, 2012 Friday, November 09, 2012 Saturday, November 09, 2012 Saturday, November 11, 2012 Monday, November 11, 2012 Monday, November 12, 2012 Tuesday, November 13, 2012 Wednesday, November 14, 2012 Truesday, November 15, 2012 Friday, November 16, 2012 Friday, November 16, 2012 Sunday, November 17, 2012 Sunday, November 19, 2012 Tuesday, November 19, 2012 Tuesday, November 20, 2012 Wednesday, November 20, 2012 Wednesday, November 20, 2012 Tuesday, November 21, 2012 Thursday, November 22, 2012 Friday, November 23, 2012 Saturday, November 23, 2012 Sunday, November 24, 2012 Sunday, November 25, 2012 Monday, November 26, 2012 Monday, November 26, 2012 Tuesday, November 26, 2012	328 153 137 154 161 141 128 208 251 187 134 123 105 111 161 110 177 171 160 93 60 101 70 60 105 69 136 64 120	152 233 212 235 310 144 376 263 337 281 199 149 160 199 221 271 252 272 298 168 135 125 137 160 181 177	203 201 202 222 287 187 162 189 203 212 222 231 211 175 196 215 231 218 205 193 1440 133 145 157 180 184 205 149 156	473 683 587 551 611 693 674 800 690 564 483 440 506 597 612 647 648 651 401 328 371 364 400 470 470	Show East/ECOG-Group Veterans Day	2,136	427	2,56

Secretary Secretary Colors Secretary Secretary Colors Secretary Colors Secretary Colors Secretary Colors Colors			Calf Darkad	Valot Darkod	Employee			Hotal Event	Local/Social Event	
Standay, December 10, 2012 119 316 170 569 170	Year	Date				Total	Holidays/Event			Total People
Survey December 10, 2019 116 117 118 117 118 117 118 117 118	-						Hondays/ Event			Total Teople
December 1,000 14										
2012 Thursday December 05, 2012 184 123 212 440 2012 Thursday December 05, 2012 161 205 188 388 297 702 Various statering events 131 3,290 3,411 2012	2012	Monday, December 03, 2012			204	431				
Description		,								
2012 Sarburg December 07, 2012 198 308 209 309 309 302 301 302 301 302 301 302 301 302 301 302 301 302 301 302		•								
Starturis, December 02, 2012 1012 2020 135 307		,					•	121	2 200	2 /11
2012 Montago, December 10, 2012 100		, · · · ·					various catering events	131	3,200	3,411
2012 Surday December 12, 2012 40 143 1863 388										
2012 Murden, December 12, 2012 1419 111 199 442		,	55			289				
Description Common Commo	2012									
2012 Starton December 14, 2012 2230 229 688		,								
2012 Salurdigo, December 15, 2012 232 779 797 608										
2012 Sundsy, December 10, 2012 73 66 130 221										
Monday, December 17, 2012 592 595 131 238		,								
2012 Wednesday, December 19, 2012 09 141 149 356		,								
Thursday, December 20, 2012 1012 103 109 434 109 1012 1013 1015 10										
2012 Strutday, December 21, 2012 112 275 187 574	2012	Wednesday, December 19, 2012	108	157	152	417				
Saturday, December 22, 2012 2015 197 324 191 672										
Sunday, December 23, 2012 295 167 678		, · · · ·								
Monday, December 24, 2012 138 362 157 577 (Phristmas Eve		,						+		
2012 Tuesday December 25, 2012 130 404 197 721 197							Christmas Eve	+		
2012 Mednesday December 26, 2012 139 404 187 721 152 733 152 732 152 733 153 154 152 733 152 733 153 154 152 733 154 152 733 154 152 733 154 152 733 154 152 733 154 152 733 154 152 733 154 152 733 154 152 733 154 152 733 154 152 733 154 152 733 154 152 733 154		,								
Thursday, December 27, 2012 154 427 152 733 197		,					.			
Saturday, December 29, 2012 319 442 175 756	2012	Thursday, December 27, 2012	154	427	152	733				
Sunday December 30, 2012 132 360 167 659		5 · · · ·					Orange Bowl	197		197
Monday, December 31, 2012		, · · · ·								
Tuesday, January 01, 2013 72		•					Nous Voore Fue	012	45	057
2013 Wednesday, January 102, 2013 125 267 197 589	-	3								
2013		, , ,					ivew rears/ orange bown	1,023	340	1,303
Saturday, January 05, 2013 204 427 199 830		, ,								
2013 Sunday, January 06, 2013 201 385 204 790	2013	Friday, January 04, 2013	149	430	202	781				
Monday, January 07, 2013 162		, ,								
2013 Tuesday, January 08, 2013 141 421 185 747 164 358 2013 Thursday, January 10, 2013 51 142 159 352 2013 Friday, January 11, 2013 83 182 157 422 422 422 423 424 424 425		, ,								
2013 Wednesday, January 10, 2013 47		, ,								
Thursday January 10, 2013		, ,								
Price Pric										
2013 Saturday, January 12, 2013 35 63 169 267		, , ,								
2013 Monday, January 14, 2013 98 156 195 449	2013		35	63	169	267				
2013 Tuesday, January 15, 2013 121 156 153 430										
2013 Wednesday, January 16, 2013 107 144 232 483 200 453 301 3013 Thursday, January 17, 2013 119 134 200 453 301 3013 Friday, January 18, 2013 111 249 178 538 3013 3014 3014 3015 3014 3015 3014 3015 3014 3015 3014 3015 3014 3015 3014 3015 3014 3015 3014 3015 3014 3015 3014 3015 3014 3015 3014 3015 3014 3015 3014 3015 3014 3015 3014 3015		, ,								
2013										
2013		,· , ·								
2013										
2013 Sunday, January 20, 2013 217 368 154 739 No records found 1,066 1,066		j. j .								
2013 Tuesday, January 22, 2013 131 261 222 614 2013 Wednesday, January 23, 2013 84 234 216 534 2013 Thursday, January 24, 2013 90 98 225 413 2013 Friday, January 25, 2013 108 358 197 663 2013 Saturday, January 26, 2013 139 454 194 787 Catholic Health 857 958 1,815 2013 Sunday, January 27, 2013 155 265 165 585 58 58 1,815 2013 Monday, January 28, 2013 154 337 195 686 686 68 <td></td> <td></td> <td></td> <td>368</td> <td></td> <td>739</td> <td></td> <td>1,066</td> <td></td> <td>1,066</td>				368		739		1,066		1,066
2013 Wednesday, January 24, 2013 84 234 216 534 2013 Thursday, January 24, 2013 90 98 225 413 2013 Friday, January 25, 2013 108 358 197 663 2013 Saturday, January 26, 2013 139 454 194 787 Catholic Health 857 958 1,815 2013 Sunday, January 27, 2013 155 265 165 585 58 58 58 59 1,815 585 59 58 58 50 58 50 58 50 58 50 58 50 50 58 50 50 58 50 50 58 50 50 58 50 5		, ,					Martin Luther King Day			
2013 Thursday, January 24, 2013 90 98 225 413 2013 Friday, January 25, 2013 108 358 197 663 2013 Saturday, January 26, 2013 139 454 194 787 Catholic Health 857 958 1,815 2013 Sunday, January 27, 2013 155 265 165 585 2013 Monday, January 28, 2013 154 337 195 686 2013 Tuesday, January 29, 2013 160 356 209 725 2013 Wednesday, January 30, 2013 163 340 215 718 2013 Thursday, January 31, 2013 218 322 206 746 GSK 2,563 360 2,923 2013 Friday, February 01, 2013 125 291 214 630 <		, ,								
2013 Friday, January 25, 2013 108 358 197 663 2013 Saturday, January 26, 2013 139 454 194 787 Catholic Health 857 958 1,815 2013 Sunday, January 27, 2013 155 265 165 585		j								
2013 Saturday, January 20, 2013 139 454 194 787 Catholic Health 857 958 1,815 2013 Sunday, January 27, 2013 155 265 165 585 2013 Monday, January 28, 2013 154 337 195 686 2013 Tuesday, January 30, 2013 160 356 209 725 2013 Wednesday, January 31, 2013 163 340 215 718 2013 Thursday, January 31, 2013 218 322 206 746 GSK 2,563 360 2,923 2013 Friday, February 01, 2013 125 291 214 630 2013 Saturday, February 02, 2013 216 315 206 737 2013 Sunday, February 03, 2013 152 214 174 540 <td< td=""><td></td><td></td><td></td><td></td><td></td><td></td><td></td><td></td><td></td><td></td></td<>										
2013 Sunday, January 27, 2013 155 265 165 585 2013 Monday, January 28, 2013 154 337 195 686 2013 Tuesday, January 29, 2013 160 356 209 725 2013 Wednesday, January 30, 2013 163 340 215 718 2013 Thursday, January 31, 2013 218 322 206 746 GSK 2,563 360 2,923 2013 Friday, February 01, 2013 125 291 214 630 360 2,923 2013 Saturday, February 02, 2013 216 315 206 737 37							Catholic Health	857	958	1.815
2013 Monday, January 28, 2013 154 337 195 686 2013 Tuesday, January 29, 2013 160 356 209 725 2013 Wednesday, January 30, 2013 163 340 215 718 2013 Thursday, January 31, 2013 218 322 206 746 GSK 2,563 360 2,923 2013 Friday, February 01, 2013 125 291 214 630								337	,00	.,0.0
2013 Wednesday, January 30, 2013 163 340 215 718 2013 Thursday, January 31, 2013 218 322 206 746 GSK 2,563 360 2,923 2013 Friday, February 01, 2013 125 291 214 630 360 2,923 2013 Saturday, February 02, 2013 216 315 206 737 38 38 39 39 39 39 39 32		Monday, January 28, 2013		337	195					
2013 Thursday, January 31, 2013 218 322 206 746 GSK 2,563 360 2,923 2013 Friday, February 01, 2013 125 291 214 630		, ,								
2013 Friday, February 01, 2013 125 291 214 630 2013 Saturday, February 02, 2013 216 315 206 737 2013 Sunday, February 03, 2013 152 214 174 540 2013 Monday, February 04, 2013 132 184 210 526 2013 Tuesday, February 05, 2013 152 101 218 471 2013 Wednesday, February 06, 2013 120 89 224 433 2013 Thursday, February 07, 2013 63 282 254 599 2013 Friday, February 08, 2013 61 145 256 462 2013 Saturday, February 09, 2013 65 145 245 455 2013 Sunday, February 10, 2013 67 182 191 440 2013 Monday, February 11, 2013 149 259 209 617							001/			
2013 Saturday, February 02, 2013 216 315 206 737 2013 Sunday, February 03, 2013 152 214 174 540 2013 Monday, February 04, 2013 132 184 210 526 2013 Tuesday, February 05, 2013 152 101 218 471 2013 Wednesday, February 06, 2013 120 89 224 433 2013 Thursday, February 07, 2013 63 282 254 599 2013 Friday, February 08, 2013 61 145 256 462 2013 Saturday, February 09, 2013 65 145 245 455 2013 Sunday, February 10, 2013 67 182 191 440 2013 Monday, February 11, 2013 149 259 209 617		j. j .					G5K	2,563	360	2,923
2013 Sunday, February 03, 2013 152 214 174 540 2013 Monday, February 04, 2013 132 184 210 526 2013 Tuesday, February 05, 2013 152 101 218 471 2013 Wednesday, February 06, 2013 120 89 224 433 2013 Thursday, February 07, 2013 63 282 254 599 2013 Friday, February 08, 2013 61 145 256 462 2013 Saturday, February 09, 2013 65 145 245 455 2013 Sunday, February 10, 2013 67 182 191 440 2013 Monday, February 11, 2013 149 259 209 617										
2013 Monday, February 04, 2013 132 184 210 526 2013 Tuesday, February 05, 2013 152 101 218 471 2013 Wednesday, February 06, 2013 120 89 224 433 2013 Thursday, February 07, 2013 63 282 254 599 2013 Friday, February 08, 2013 61 145 256 462 2013 Saturday, February 09, 2013 65 145 245 455 2013 Sunday, February 10, 2013 67 182 191 440 2013 Monday, February 11, 2013 149 259 209 617	-	, ,								
2013 Tuesday, February 05, 2013 152 101 218 471 2013 Wednesday, February 06, 2013 120 89 224 433 2013 Thursday, February 07, 2013 63 282 254 599 2013 Friday, February 08, 2013 61 145 256 462 2013 Saturday, February 09, 2013 65 145 245 455 2013 Sunday, February 10, 2013 67 182 191 440 2013 Monday, February 11, 2013 149 259 209 617		, ,								
2013 Thursday, February 07, 2013 63 282 254 599 2013 Friday, February 08, 2013 61 145 256 462 2013 Saturday, February 09, 2013 65 145 245 455 2013 Sunday, February 10, 2013 67 182 191 440 2013 Monday, February 11, 2013 149 259 209 617						471				
2013 Friday, February 08, 2013 61 145 256 462 2013 Saturday, February 09, 2013 65 145 245 455 2013 Sunday, February 10, 2013 67 182 191 440 2013 Monday, February 11, 2013 149 259 209 617		, ,							-	
2013 Saturday, February 09, 2013 65 145 245 455 2013 Sunday, February 10, 2013 67 182 191 440 2013 Monday, February 11, 2013 149 259 209 617		, ,								
2013 Sunday, February 10, 2013 67 182 191 440 2013 Monday, February 11, 2013 149 259 209 617		, ,								
2013 Monday, February 11, 2013 149 259 209 617										
	2013	Tuesday, February 12, 2013	152	287	225	664				

		Self Parked	Valet Parked	Employee			Hotel Event	Local/Social Event	
Year	Date	Totals	Totals	Parking	Total	Holidays/Event	Banquet Covers	Catering Covers	Total People
2013	Wednesday, February 13, 2013	122	300	219	641		·	J	
2013	Thursday, February 14, 2013	132	309	207	648	Valentines Day			
2013	Friday, February 15, 2013	144	340	195	679				
2013	Saturday, February 16, 2013	169	305	193	667				
2013	Sunday, February 17, 2013	114	318	189	621				
2013	Monday, February 18, 2013 Tuesday, February 19, 2013	169 86	408 256	204 207	781 549	President's Day			
2013	Wednesday, February 20, 2013	104	112	210	426				
2013	Thursday, February 21, 2013	72	178	229	479				
2013	Friday, February 22, 2013	108	278	217	603				
2013	Saturday, February 23, 2013	140	335	190	665				
2013	Sunday, February 24, 2013	103	135	199	437				
2013	Monday, February 25, 2013	61	105	237	403				
2013	Tuesday, February 26, 2013 Wednesday, February 27, 2013	72 79	178 273	223 230	473 582				
2013	Thursday, February 28, 2013	355	341	244	940	Friends of Defense	3,709	1,870	5,579
2013	Friday, March 01, 2013	193	243	226	662	THERE'S OF BETCHSE	5,707	1,070	0,017
2013	Saturday, March 02, 2013	180	263	211	654				
2013	Sunday, March 03, 2013	105	235	178	518				
2013	Monday, March 04, 2013	75	191	195	461				
2013	Tuesday, March 05, 2013	77	99	206	382				
2013	Wednesday, March 06, 2013 Thursday, March 07, 2013	107 116	212 218	235 216	554 550		+		
2013	Friday, March 08, 2013	417	62	216	690		+		
2013	Saturday, March 09, 2013	108	124	193	425				
2013	Sunday, March 10, 2013	114	143	194	451				
2013	Monday, March 11, 2013	128	157	222	507				
2013	Tuesday, March 12, 2013	123	142	230	495				
2013	Wednesday, March 13, 2013	177	434	219	830	NCCN Group	3,543	418	3,961
2013	Thursday, March 14, 2013	340	228	200	768 708				
2013	Friday, March 15, 2013 Saturday, March 16, 2013	213 203	289 262	206 191	656				
2013	Sunday, March 17, 2013	168	268	169	605				
2013	Monday, March 18, 2013	197	274	189	660				
2013	Tuesday, March 19, 2013	182	241	208	631				
2013	Wednesday, March 20, 2013	156	216	189	561				
2013	Thursday, March 21, 2013	112	217	183	512				
2013	Friday, March 22, 2013	104	212	181	497				
2013	Saturday, March 23, 2013 Sunday, March 24, 2013	79 93	177 176	182 191	438 460				
2013	Monday, March 25, 2013	108	189	204	501				
2013	Tuesday, March 26, 2013	85	314	208	607				
2013	Wednesday, March 27, 2013	117	328	222	667				
2013	Thursday, March 28, 2013	131	418	196		No records found	58	121	179
2013	Friday, March 29, 2013	121	510	185	816	No records found			
2013	Saturday, March 30, 2013	141	444	169	754	Factor Cundou			
2013 2013	Sunday, March 31, 2013 Monday, April 01, 2013	134 87	376 226	169 159	679 472	Easter Sunday			
2013	Tuesday, April 02, 2013	101	162	171	434				
2013	Wednesday, April 03, 2013	96	195	216	507				
2013	Thursday, April 04, 2013	170	177	229	576				
2013	Friday, April 05, 2013	103	217	228	548				
2013	Saturday, April 06, 2013	99	259	220	578				
2013	Sunday, April 07, 2013	126	165	195	486				1
2013	Monday, April 08, 2013 Tuesday, April 09, 2013	284 308	346 522	244 235	874 1,065	Smith Bucklin	3,383	45	3,428
2013	Wednesday, April 10, 2013	269	402	242	913	Smith Bucklin	4,478	75	4,553
2013	Thursday, April 11, 2013	117	342	217	676		.,.,,	,,,	.,230
2013	Friday, April 12, 2013	217	292	235	744				
2013	Saturday, April 13, 2013	212	430	223	865				
2013	Sunday, April 14, 2013	149	442	168	759				
2013	Monday, April 15, 2013 Tuesday, April 16, 2013	117 124	266	191 199	574 589				
2013	Wednesday, April 16, 2013	75	266 189	205	469		+		
2013	Thursday, April 18, 2013	97	239	203	547				
2013	Friday, April 19, 2013	70	122	214	406				
2013	Saturday, April 20, 2013	104	174	218	496				
2013	Sunday, April 21, 2013	79	126	164	369				
2013	Monday, April 22, 2013	74	169	184	427				
2013	Tuesday, April 23, 2013	92	187	208	487				
2013	Wednesday, April 24, 2013 Thursday, April 25, 2013	111 166	256 259	208 195	575 620		+		
	Friday, April 26, 2013	138	299	178	615		-		
2013	Friday April 76 7013	148		1 /×	חוח				

Date	—		Solf Darkod	Valot Darkod	Employee			Hotal Event	Local/Social Event	
Samurlay, April 22, 2013 150 280 195 615 197 198 197 198 197 198 197 198 197 198 197 198 197 198 1	√ear	Date	Self Parked Totals	Valet Parked Totals	Employee Parking	Total	Holidays/Event	Hotel Event Banquet Covers	Local/Social Event	Total People
Moneyay, April 30, 2013 126 297 1796 615 1797 1798 1797 1798 1797 1798 1797 1798 1798 1799 1797 1799					Ŭ		Holiday37Everit	Buriquet oovers	outering oovers	Total Leople
2013										
2013	2013		157	289	207	653				
2013		, ,								
2013 Sahurday, May 04, 2013 222 337 203 882										
2013 Sunday, May 65, 2013 217 348 173 738										
2013		, ,								
2013 Verdended, Mys 97, 2013 139 296 206 641										
2013 Wednesdey, May 98, 2013 153 2256 213 602										
Pricisy, May 10, 2013 188 2265 211 664	2013	Wednesday, May 08, 2013	153	236	213	602				
2013										
2013										
Monday, May 13, 2013 122 287 204 013							Mother's Day			
Tuesday May 14, 2013							Mother's Day			
2013										
2013										
Saturday, Mey 18, 2013 270 379 216 865	2013	Thursday, May 16, 2013	153	260	212	625				
2013 Sunday, May 19, 2013 158 382 175 715										
Monday, Mey 20, 2013 104 345 194 643										
Tuesday, May 21, 2013										
2013										
Thursday, May 23, 2013										
Price Pric										
2013 Sunday, May 26, 2013 777 708 193 1678 Wedding (350 Guest) 30 1,69										
2013 Monday, May 27, 2013 279 352 180 811 Memorial Day	2013				247	1,147	Cypress Prom & Wedding			
2013 Tuesday, May 28, 2013 127 241 202 570								30	1,691	1,721
Description							Memorial Day			
2013										
2013		, ,								
2013 Saturday, June 01, 2013 176 262 187 625										
2013 Monday, June 03, 2013 34 184 182 400	2013		176	262	187	625				
2013 Tuesday, June 04, 2013 133 159 211 503		Sunday, June 02, 2013								
Dots Wednesday, June 05, 2013 311 307 235 852		j								
2013		j								
2013		,					Porching Drivo	10 220	12	10,251
Dots Saturday, June 08, 2013 201 267 185 653							reisiling Drive	10,239	12	10,231
2013										
Tuesday, June 11, 2013 132 155 196 483 409 483 409 483 409 409 401		,								
2013 Wednesday, June 12, 2013 73 138 198 409	2013	Monday, June 10, 2013	73	146	206	425				
2013										
2013										
2013										
2013 Sunday, June 16, 2013 269 567 145 981 Father's Day 2013 Monday, June 17, 2013 115 252 159 526 2013 Tuesday, June 18, 2013 113 182 175 470 2013 Wednesday, June 19, 2013 84 213 179 476 2013 Thursday, June 20, 2013 93 113 181 387 2013 Friday, June 21, 2013 176 427 171 774 2013 Saturday, June 22, 2013 243 421 160 824 2013 Sunday, June 23, 2013 238 272 162 672 2013 Monday, June 24, 2013 180 132 184 496 2013 Tuesday, June 25, 2013 111 172 212 495 2013 Tuesday, June 26, 2013 200 164 223 587 2013 Thursday, June 27, 2013 138 229 213 580 2013							Florida Democrat Conv	20	1 837	1,857
2013 Monday, June 17, 2013 115 252 159 526 2013 Tuesday, June 18, 2013 113 182 175 470 2013 Wednesday, June 19, 2013 84 213 179 476 2013 Thursday, June 20, 2013 93 113 181 387 2013 Friday, June 21, 2013 176 427 171 774 2013 Saturday, June 22, 2013 243 421 160 824 2013 Sunday, June 23, 2013 238 272 162 672 2013 Monday, June 24, 2013 180 132 184 496 2013 Tuesday, June 25, 2013 111 172 212 495 2013 Wednesday, June 26, 2013 200 164 223 587 2013 Thursday, June 27, 2013 138 229 213 580 2013 Friday, June 28, 2013 267 364 187 818 2013 Saturday, June 29, 20		5 · · ·						20	1,007	1,007
2013 Tuesday, June 18, 2013 113 182 175 470 2013 Wednesday, June 19, 2013 84 213 179 476 2013 Thursday, June 20, 2013 93 113 181 387 2013 Friday, June 21, 2013 176 427 171 774 2013 Saturday, June 22, 2013 243 421 160 824 2013 Sunday, June 23, 2013 238 272 162 672 2013 Monday, June 24, 2013 180 132 184 496 2013 Tuesday, June 25, 2013 111 172 212 495 2013 Wednesday, June 26, 2013 200 164 223 587 2013 Thursday, June 27, 2013 138 229 213 580 2013 Friday, June 28, 2013 267 364 187 818 2013 Friday, June 29, 2013 272 539 179 990 General Federation W. 1,301							. ,			
2013 Thursday, June 20, 2013 93 113 181 387 2013 Friday, June 21, 2013 176 427 171 774 2013 Saturday, June 22, 2013 243 421 160 824 2013 Sunday, June 23, 2013 238 272 162 672 2013 Monday, June 24, 2013 180 132 184 496 2013 Tuesday, June 25, 2013 111 172 212 495 2013 Wednesday, June 26, 2013 200 164 223 587 2013 Thursday, June 27, 2013 138 229 213 580 2013 Thursday, June 27, 2013 138 229 213 580 2013 Friday, June 28, 2013 267 364 187 818 2013 Saturday, June 29, 2013 272 539 179 990 General Federation W. 1,301 2 2013 Sunday, July 01, 2013 137 269 171 5		Tuesday, June 18, 2013		182	175					
2013 Friday, June 21, 2013 176 427 171 774 2013 Saturday, June 22, 2013 243 421 160 824 2013 Sunday, June 23, 2013 238 272 162 672 2013 Monday, June 24, 2013 180 132 184 496 2013 Tuesday, June 25, 2013 111 172 212 495 2013 Wednesday, June 26, 2013 200 164 223 587 2013 Thursday, June 27, 2013 138 229 213 580 2013 Friday, June 28, 2013 267 364 187 818 2013 Saturday, June 29, 2013 272 539 179 990 General Federation W. 1,301 2 2013 Saturday, June 30, 2013 377 425 164 966 2013 Monday, July 01, 2013 137 269 171 577 2013 Tuesday, July 02, 2013 129 209 185 5		j								
2013 Saturday, June 22, 2013 243 421 160 824 2013 Sunday, June 23, 2013 238 272 162 672 2013 Monday, June 24, 2013 180 132 184 496 2013 Tuesday, June 25, 2013 111 172 212 495 2013 Wednesday, June 26, 2013 200 164 223 587 2013 Thursday, June 28, 2013 138 229 213 580 2013 Friday, June 28, 2013 267 364 187 818 2013 Saturday, June 29, 2013 272 539 179 990 General Federation W. 1,301 2 2013 Saturday, June 30, 2013 377 425 164 966 2013 Monday, July 01, 2013 137 269 171 577 2013 Tuesday, July 02, 2013 129 209 185 523 2013 Tuesday, July 03, 2013 146 260 172								+		
2013 Sunday, June 23, 2013 238 272 162 672 2013 Monday, June 24, 2013 180 132 184 496 2013 Tuesday, June 25, 2013 111 172 212 495 2013 Wednesday, June 26, 2013 200 164 223 587 2013 Thursday, June 27, 2013 138 229 213 580 2013 Friday, June 28, 2013 267 364 187 818 2013 Saturday, June 29, 2013 272 539 179 990 General Federation W. 1,301 2 2013 Sunday, June 30, 2013 377 425 164 966 2013 Monday, July 01, 2013 137 269 171 577 2013 Tuesday, July 02, 2013 129 209 185 523 2013 Thursday, July 03, 2013 146 260 172 578 2		,								
2013 Monday, June 24, 2013 180 132 184 496 2013 Tuesday, June 25, 2013 111 172 212 495 2013 Wednesday, June 26, 2013 200 164 223 587 2013 Thursday, June 27, 2013 138 229 213 580 2013 Friday, June 28, 2013 267 364 187 818 2013 Saturday, June 29, 2013 272 539 179 990 General Federation W. 1,301 2 2013 Sunday, June 30, 2013 377 425 164 966 966 2013 Monday, July 01, 2013 137 269 171 577 7 2013 Tuesday, July 02, 2013 129 209 185 523 523 2013 Wednesday, July 03, 2013 146 260 172 578 578 2013 Thursday, July 04, 2013 518 490 180 1,188 Holiday Traci Lynn 1,165		Sunday June 22, 2013								
2013 Tuesday, June 25, 2013 111 172 212 495 2013 Wednesday, June 26, 2013 200 164 223 587 2013 Thursday, June 27, 2013 138 229 213 580 2013 Friday, June 28, 2013 267 364 187 818 2013 Saturday, June 29, 2013 272 539 179 990 General Federation W. 1,301 2 2013 Sunday, June 30, 2013 377 425 164 966 164 966 171 577 172 173 174										
2013 Wednesday, June 26, 2013 200 164 223 587 2013 Thursday, June 27, 2013 138 229 213 580 2013 Friday, June 28, 2013 267 364 187 818 2013 Saturday, June 29, 2013 272 539 179 990 General Federation W. 1,301 2 2013 Sunday, June 30, 2013 377 425 164 966 4										
2013 Friday, June 28, 2013 267 364 187 818 2013 Saturday, June 29, 2013 272 539 179 990 General Federation W. 1,301 2 2013 Sunday, June 30, 2013 377 425 164 966 2013 Monday, July 01, 2013 137 269 171 577 2013 Tuesday, July 02, 2013 129 209 185 523 2013 Wednesday, July 03, 2013 146 260 172 578 2013 Thursday, July 04, 2013 518 490 180 1,188 Holiday Traci Lynn 150 2013 Friday, July 05, 2013 358 495 195 1,048 Holiday Traci Lynn 1,165 2013 Saturday, July 06, 2013 263 521 188 972 Holiday Traci Lynn 2013 Sunday, July 07, 2013 172 222 155 549 2013 Monday, July 08, 2013 104 202 160 466		Wednesday, June 26, 2013								
2013 Saturday, June 29, 2013 272 539 179 990 General Federation W. 1,301 2 2013 Sunday, June 30, 2013 377 425 164 966 2013 Monday, July 01, 2013 137 269 171 577 2013 Tuesday, July 02, 2013 129 209 185 523 2013 Wednesday, July 03, 2013 146 260 172 578 2013 Thursday, July 04, 2013 518 490 180 1,188 Holiday Traci Lynn 150 2013 Friday, July 05, 2013 358 495 195 1,048 Holiday Traci Lynn 1,165 2013 Saturday, July 06, 2013 263 521 188 972 Holiday Traci Lynn 2013 Sunday, July 07, 2013 172 222 155 549 2013 Monday, July 08, 2013 104 202 160 466		,						<u> </u>		
2013 Sunday, June 30, 2013 377 425 164 966 2013 Monday, July 01, 2013 137 269 171 577 2013 Tuesday, July 02, 2013 129 209 185 523 2013 Wednesday, July 03, 2013 146 260 172 578 2013 Thursday, July 04, 2013 518 490 180 1,188 Holiday Traci Lynn 150 2013 Friday, July 05, 2013 358 495 195 1,048 Holiday Traci Lynn 1,165 2013 Saturday, July 06, 2013 263 521 188 972 Holiday Traci Lynn 2013 Sunday, July 07, 2013 172 222 155 549 2013 Monday, July 08, 2013 104 202 160 466							Conoral Fodovation 147	1 201	^	1 225
2013 Monday, July 01, 2013 137 269 171 577 2013 Tuesday, July 02, 2013 129 209 185 523 2013 Wednesday, July 03, 2013 146 260 172 578 2013 Thursday, July 04, 2013 518 490 180 1,188 Holiday Traci Lynn 150 2013 Friday, July 05, 2013 358 495 195 1,048 Holiday Traci Lynn 1,165 2013 Saturday, July 06, 2013 263 521 188 972 Holiday Traci Lynn 2013 Sunday, July 07, 2013 172 222 155 549 2013 Monday, July 08, 2013 104 202 160 466							General Federation W.	1,301	24	1,325
2013 Tuesday, July 02, 2013 129 209 185 523 2013 Wednesday, July 03, 2013 146 260 172 578 2013 Thursday, July 04, 2013 518 490 180 1,188 Holiday Traci Lynn 150 2013 Friday, July 05, 2013 358 495 195 1,048 Holiday Traci Lynn 1,165 2013 Saturday, July 06, 2013 263 521 188 972 Holiday Traci Lynn 2013 Sunday, July 07, 2013 172 222 155 549 2013 Monday, July 08, 2013 104 202 160 466		,								
2013 Wednesday, July 03, 2013 146 260 172 578 2013 Thursday, July 04, 2013 518 490 180 1,188 Holiday Traci Lynn 150 2013 Friday, July 05, 2013 358 495 195 1,048 Holiday Traci Lynn 1,165 2013 Saturday, July 06, 2013 263 521 188 972 Holiday Traci Lynn 2013 Sunday, July 07, 2013 172 222 155 549 2013 Monday, July 08, 2013 104 202 160 466										
2013 Thursday, July 04, 2013 518 490 180 1,188 Holiday Traci Lynn 150 2013 Friday, July 05, 2013 358 495 195 1,048 Holiday Traci Lynn 1,165 2013 Saturday, July 06, 2013 263 521 188 972 Holiday Traci Lynn 2013 Sunday, July 07, 2013 172 222 155 549 2013 Monday, July 08, 2013 104 202 160 466		, ,								
2013 Saturday, July 06, 2013 263 521 188 972 Holiday Traci Lynn 2013 Sunday, July 07, 2013 172 222 155 549 2013 Monday, July 08, 2013 104 202 160 466		Thursday, July 04, 2013	518				Holiday Traci Lynn	150		150
2013 Sunday, July 07, 2013 172 222 155 549 2013 Monday, July 08, 2013 104 202 160 466							, ,	1,165	-	1,165
2013 Monday, July 08, 2013 104 202 160 466		, ,					Holiday Traci Lynn			
j. j. i										
120121 Tuesday July 00 20121 171 227 101 500 1					160 181	466 589				
2013 Tuesday, July 09, 2013 171 237 181 589 2013 Wednesday, July 10, 2013 189 296 200 685								+		

Totals								1	I	_
Principle Prin	V	Data	Self Parked	Valet Parked	Employee	Takal	Hallalana (Freeza)	Hotel Event	Local/Social Event	T-4-I DI-
Firely July 12, 2013 594	-				Ŭ		Holidays/Event	Banquet Covers	Catering Covers	Total People
2013 Saturday, July 12, 2013 226 347 161 754 2013 2013 2013 2014 2013 113 324 3113 564 2013 2013 2013 2014 2013 2014 2014 2015 2016 178 1100 480 2013 2013 2014 2014 2015 201										
Standays, July 14, 2011 113 324 131 568		, ,								
Monday, July 15, 2013 106 107 148 441 161										
Tuesday, July 12, 2013										
Section Sect	-	, ,								
2013										
Standard										
Saturday, July 20, 2013 394 302 183 897		, ,								
Sunday, July 20, 2013 1197 330 149 662										
Monday July 22, 2013 118 224 136 594										
Tuesday, July 23, 2013 167 201 199 647										
2013	_									
Thursday, July 25, 2013 254 303 177 734										
Printy July 26, 2013 254 303 177 734		, ,								
Saturday, July 20, 2013 251 336 195 746										
Sunday, July 28, 2013 251 336 159 746		, ,								
Monday, July 29, 2013	-									
Tuesday, July 30, 2013 155 243 198 596										
2013 Wednesday, July 31, 2013 137 161 190 488										
2013								<u> </u>		
2013 Sturday, August 02, 2013 221 262 157, 630								<u> </u>		
Saturday, August 03, 2013 100 367 148 615										
2013 Sunday, August 04, 2013 238 207 160 605										
2013		3 0								
Tuesday, August 16, 2013										
2013 Tursday, August 107, 2013 479 333 192 1,004		<u> </u>								
2013							Florida Healthcare	950	216	1,166
Firlishy, August 10, 2013 171 43 161 376		<u> </u>								
Saturday, August 10, 2013										
2013 Sunday, August 12, 2013 160 363 178 701	2013	Friday, August 09, 2013								
Monday August 12, 2013	2013	Saturday, August 10, 2013	211	596	172	979				
Tursday, August 13, 2013	2013	Sunday, August 11, 2013	181		167	791				
2013 Thursday, August 15, 2013 149 326 160 635	2013	Monday, August 12, 2013	160	363	178	701				
Display	2013	Tuesday, August 13, 2013			190	681				
Display	2013	Wednesday, August 14, 2013	182	268	174	624				
2013 Saturday, August 17, 2013 351 381 157 889	2013	Thursday, August 15, 2013	149	326	160	635				
2013 Sunday, August 18, 2013 302 373 148 823	2013	Friday, August 16, 2013	302	519	162	983				
D013	2013	Saturday, August 17, 2013	351	381	157	889				
Dots Tuesday, August 21, 2013 252 258 164 674	2013		302	373	148	823				
2013 Wednesday, August 21, 2013 162 231 173 566	2013	Monday, August 19, 2013	250	193	160	603				
DOTS Thursday, August 22, 2013 184 252 162 598	2013	Tuesday, August 20, 2013	252	258	164	674				
2013	2013	Wednesday, August 21, 2013	162	231	173	566				
2013	2013	Thursday, August 22, 2013	184	252	162	598				
2013 Sunday, August 25, 2013 159 250 123 532	2013	Friday, August 23, 2013	244	268	150	662				
2013 Monday, August 26, 2013 104 242 134 480	2013	Saturday, August 24, 2013	218	344	135	697				
Tuesday, August 27, 2013 90 204 145 439	2013	Sunday, August 25, 2013	159	250	123	532				
2013 Wednesday, August 28, 2013 149 220 162 531	2013	Monday, August 26, 2013	104	242	134	480				
2013 Wednesday, August 28, 2013 149 220 162 531			90			439				
2013 Thursday, August 29, 2013 202 254 189 645 2013 Friday, August 30, 2013 445 339 200 984 2013 Saturday, August 31, 2013 646 436 200 1,282 Florida Marine 1,555 585 2013 Sunday, September 01, 2013 490 340 162 992 Florida Marine 808 2013 Monday, September 02, 2013 181 155 147 483 Labor Day 2013 Tuesday, September 03, 2013 146 167 174 487 2013 Wednesday, September 04, 2013 147 202 181 530 562 562 562 562 562 562 562 562 562 562 563 562 564 564 564 564 564 564 564 564 564 564 562 564 564 564 564 562 564 564 564 564 564 564 564 <td></td>										
2013 Friday, August 30, 2013 445 339 200 984 2013 Saturday, August 31, 2013 646 436 200 1,282 Florida Marine 1,555 585 2013 Sunday, September 02, 2013 490 340 162 992 Florida Marine 808 2013 Monday, September 02, 2013 181 155 147 483 Labor Day 2013 Tuesday, September 03, 2013 146 167 174 487 2013 Wednesday, September 04, 2013 147 202 181 530 2013 Thursday, September 05, 2013 155 224 183 562 2013 Friday, September 06, 2013 187 290 180 657 2013 Saturday, September 06, 2013 187 290 180 657 2013 Sunday, September 08, 2013 97 133 109 339 2013 Monday, September 10, 2013 60 81 109 250 2013<		3 0	202							
2013 Saturday, August 31, 2013 646 436 200 1,282 Florida Marine 1,555 585 2013 Sunday, September 01, 2013 490 340 162 992 Florida Marine 808 2013 Monday, September 02, 2013 181 155 147 483 Labor Day 2013 Tuesday, September 03, 2013 146 167 174 487 2013 Wednesday, September 04, 2013 147 202 181 530 2013 Thursday, September 05, 2013 155 224 183 562 2013 Friday, September 06, 2013 187 290 180 657 2013 Saturday, September 07, 2013 180 331 168 679 2013 Monday, September 08, 2013 97 133 109 339 2013 Monday, September 10, 2013 60 81 109 250 2013 Thursday, September 11, 2013 59 100 116 275 2		3 0								
2013 Sunday, September 01, 2013 490 340 162 992 Florida Marine 808 2013 Monday, September 02, 2013 181 155 147 483 Labor Day 2013 Tuesday, September 03, 2013 146 167 174 487 2013 Wednesday, September 04, 2013 147 202 181 530 2013 Thursday, September 05, 2013 155 224 183 562 2013 Friday, September 06, 2013 187 290 180 657 2013 Saturday, September 07, 2013 180 331 168 679 2013 Sunday, September 08, 2013 97 133 109 339 2013 Monday, September 09, 2013 50 80 106 236 2013 Monday, September 10, 2013 60 81 109 250 2013 Wednesday, September 11, 2013 59 100 116 275 2013 Thursday, September 12, 2013 60		, ,					Florida Marine	1,555	585	2,140
2013 Monday, September 02, 2013 181 155 147 483 Labor Day 2013 Tuesday, September 03, 2013 146 167 174 487 2013 Wednesday, September 04, 2013 147 202 181 530 2013 Thursday, September 05, 2013 155 224 183 562 2013 Friday, September 06, 2013 187 290 180 657 2013 Saturday, September 07, 2013 180 331 168 679 2013 Sunday, September 08, 2013 97 133 109 339 2013 Monday, September 09, 2013 50 80 106 236 2013 Tuesday, September 10, 2013 60 81 109 250 2013 Wednesday, September 11, 2013 59 100 116 275 2013 Thursday, September 13, 2013 60 100 120 280 2013 Friday, September 13, 2013 107 265 143 5										808
2013 Tuesday, September 03, 2013 146 167 174 487 2013 Wednesday, September 04, 2013 147 202 181 530 2013 Thursday, September 05, 2013 155 224 183 562 2013 Friday, September 06, 2013 187 290 180 657 2013 Saturday, September 07, 2013 180 331 166 679 2013 Sunday, September 08, 2013 97 133 109 339 2013 Monday, September 09, 2013 50 80 106 236 2013 Tuesday, September 10, 2013 60 81 109 250 2013 Wednesday, September 11, 2013 59 100 116 275 2013 Thursday, September 13, 2013 107 265 143 515 2013 Friday, September 14, 2013 134 199 124 457 2013 Sunday, September 15, 2013 80 121 99 300										
2013 Wednesday, September 04, 2013 147 202 181 530 2013 Thursday, September 05, 2013 155 224 183 562 2013 Friday, September 06, 2013 187 290 180 657 2013 Saturday, September 07, 2013 180 331 168 679 2013 Sunday, September 08, 2013 97 133 109 339 2013 Monday, September 09, 2013 50 80 106 236 2013 Tuesday, September 10, 2013 60 81 109 250 2013 Wednesday, September 11, 2013 59 100 116 275 2013 Thursday, September 12, 2013 60 100 120 280 2013 Friday, September 13, 2013 107 265 143 515 2013 Friday, September 14, 2013 134 199 124 457 2013 Saturday, September 15, 2013 80 121 99 300 2013 Monday, September 16, 2013 54 99 110 263							-			
2013 Thursday, September 05, 2013 155 224 183 562 2013 Friday, September 06, 2013 187 290 180 657 2013 Saturday, September 07, 2013 180 331 168 679 2013 Sunday, September 08, 2013 97 133 109 339 2013 Monday, September 09, 2013 50 80 106 236 2013 Tuesday, September 10, 2013 60 81 109 250 2013 Wednesday, September 11, 2013 59 100 116 275 2013 Thursday, September 12, 2013 60 100 120 280 2013 Friday, September 13, 2013 107 265 143 515 2013 Friday, September 14, 2013 134 199 124 457 2013 Sunday, September 15, 2013 80 121 99 300 2013 Monday, September 16, 2013 54 99 110 263	-	7 ,								
2013 Friday, September 06, 2013 187 290 180 657 2013 Saturday, September 07, 2013 180 331 168 679 2013 Sunday, September 08, 2013 97 133 109 339 2013 Monday, September 09, 2013 50 80 106 236 2013 Tuesday, September 10, 2013 60 81 109 250 2013 Wednesday, September 11, 2013 59 100 116 275 2013 Thursday, September 12, 2013 60 100 120 280 2013 Friday, September 13, 2013 107 265 143 515 2013 Saturday, September 14, 2013 134 199 124 457 2013 Sunday, September 15, 2013 80 121 99 300 2013 Monday, September 16, 2013 54 99 110 263 2013 Tuesday, September 17, 2013 46 112 123 281										
2013 Saturday, September 07, 2013 180 331 168 679 2013 Sunday, September 08, 2013 97 133 109 339 2013 Monday, September 09, 2013 50 80 106 236 2013 Tuesday, September 10, 2013 60 81 109 250 2013 Wednesday, September 11, 2013 59 100 116 275 2013 Thursday, September 12, 2013 60 100 120 280 2013 Friday, September 13, 2013 107 265 143 515 2013 Saturday, September 14, 2013 134 199 124 457 2013 Sunday, September 15, 2013 80 121 99 300 2013 Monday, September 16, 2013 54 99 110 263 2013 Tuesday, September 17, 2013 46 112 123 281 2013 Wednesday, September 18, 2013 60 135 129 324 2013 Thursday, September 19, 2013 58 110 134 302	-	3. 1								
2013 Sunday, September 08, 2013 97 133 109 339 2013 Monday, September 09, 2013 50 80 106 236 2013 Tuesday, September 10, 2013 60 81 109 250 2013 Wednesday, September 11, 2013 59 100 116 275 2013 Thursday, September 12, 2013 60 100 120 280 2013 Friday, September 13, 2013 107 265 143 515 2013 Saturday, September 14, 2013 134 199 124 457 2013 Sunday, September 15, 2013 80 121 99 300 2013 Monday, September 16, 2013 54 99 110 263 2013 Tuesday, September 17, 2013 46 112 123 281 2013 Wednesday, September 18, 2013 60 135 129 324 2013 Thursday, September 19, 2013 58 110 134 302 2013 Friday, September 20, 2013 93 190 145 428										
2013 Monday, September 09, 2013 50 80 106 236 2013 Tuesday, September 10, 2013 60 81 109 250 2013 Wednesday, September 11, 2013 59 100 116 275 2013 Thursday, September 12, 2013 60 100 120 280 2013 Friday, September 13, 2013 107 265 143 515 2013 Saturday, September 14, 2013 134 199 124 457 2013 Sunday, September 15, 2013 80 121 99 300 2013 Monday, September 16, 2013 54 99 110 263 2013 Tuesday, September 17, 2013 46 112 123 281 2013 Wednesday, September 18, 2013 60 135 129 324 2013 Thursday, September 19, 2013 58 110 134 302 2013 Friday, September 20, 2013 93 190 145 428 2013 Saturday, September 21, 2013 159 289 136 584		, ·								
2013 Tuesday, September 10, 2013 60 81 109 250 2013 Wednesday, September 11, 2013 59 100 116 275 2013 Thursday, September 12, 2013 60 100 120 280 2013 Friday, September 13, 2013 107 265 143 515 2013 Saturday, September 14, 2013 134 199 124 457 2013 Sunday, September 15, 2013 80 121 99 300 2013 Monday, September 16, 2013 54 99 110 263 2013 Tuesday, September 17, 2013 46 112 123 281 2013 Wednesday, September 18, 2013 60 135 129 324 2013 Thursday, September 19, 2013 58 110 134 302 2013 Friday, September 20, 2013 93 190 145 428 2013 Saturday, September 21, 2013 159 289 136 584										
2013 Wednesday, September 11, 2013 59 100 116 275 2013 Thursday, September 12, 2013 60 100 120 280 2013 Friday, September 13, 2013 107 265 143 515 2013 Saturday, September 14, 2013 134 199 124 457 2013 Sunday, September 15, 2013 80 121 99 300 2013 Monday, September 16, 2013 54 99 110 263 2013 Tuesday, September 17, 2013 46 112 123 281 2013 Wednesday, September 18, 2013 60 135 129 324 2013 Thursday, September 19, 2013 58 110 134 302 2013 Friday, September 20, 2013 93 190 145 428 2013 Saturday, September 21, 2013 159 289 136 584	-	7 1								
2013 Thursday, September 12, 2013 60 100 120 280 2013 Friday, September 13, 2013 107 265 143 515 2013 Saturday, September 14, 2013 134 199 124 457 2013 Sunday, September 15, 2013 80 121 99 300 2013 Monday, September 16, 2013 54 99 110 263 2013 Tuesday, September 17, 2013 46 112 123 281 2013 Wednesday, September 18, 2013 60 135 129 324 2013 Thursday, September 19, 2013 58 110 134 302 2013 Friday, September 20, 2013 93 190 145 428 2013 Saturday, September 21, 2013 159 289 136 584		, ·								
2013 Friday, September 13, 2013 107 265 143 515 2013 Saturday, September 14, 2013 134 199 124 457 2013 Sunday, September 15, 2013 80 121 99 300 2013 Monday, September 16, 2013 54 99 110 263 2013 Tuesday, September 17, 2013 46 112 123 281 2013 Wednesday, September 18, 2013 60 135 129 324 2013 Thursday, September 19, 2013 58 110 134 302 2013 Friday, September 20, 2013 93 190 145 428 2013 Saturday, September 21, 2013 159 289 136 584										
2013 Saturday, September 14, 2013 134 199 124 457 2013 Sunday, September 15, 2013 80 121 99 300 2013 Monday, September 16, 2013 54 99 110 263 2013 Tuesday, September 17, 2013 46 112 123 281 2013 Wednesday, September 18, 2013 60 135 129 324 2013 Thursday, September 19, 2013 58 110 134 302 2013 Friday, September 20, 2013 93 190 145 428 2013 Saturday, September 21, 2013 159 289 136 584		7 ,								
2013 Sunday, September 15, 2013 80 121 99 300 2013 Monday, September 16, 2013 54 99 110 263 2013 Tuesday, September 17, 2013 46 112 123 281 2013 Wednesday, September 18, 2013 60 135 129 324 2013 Thursday, September 19, 2013 58 110 134 302 2013 Friday, September 20, 2013 93 190 145 428 2013 Saturday, September 21, 2013 159 289 136 584										
2013 Monday, September 16, 2013 54 99 110 263 2013 Tuesday, September 17, 2013 46 112 123 281 2013 Wednesday, September 18, 2013 60 135 129 324 2013 Thursday, September 19, 2013 58 110 134 302 2013 Friday, September 20, 2013 93 190 145 428 2013 Saturday, September 21, 2013 159 289 136 584		, ·						1		<u> </u>
2013 Tuesday, September 17, 2013 46 112 123 281 2013 Wednesday, September 18, 2013 60 135 129 324 2013 Thursday, September 19, 2013 58 110 134 302 2013 Friday, September 20, 2013 93 190 145 428 2013 Saturday, September 21, 2013 159 289 136 584	-	7 ,								
2013 Wednesday, September 18, 2013 60 135 129 324 2013 Thursday, September 19, 2013 58 110 134 302 2013 Friday, September 20, 2013 93 190 145 428 2013 Saturday, September 21, 2013 159 289 136 584		, ·						1		
2013 Thursday, September 19, 2013 58 110 134 302 2013 Friday, September 20, 2013 93 190 145 428 2013 Saturday, September 21, 2013 159 289 136 584		, ,						+		
2013 Friday, September 20, 2013 93 190 145 428 2013 Saturday, September 21, 2013 159 289 136 584								+		
2013 Saturday, September 21, 2013 159 289 136 584		, ,						+		
		, ,								
2013 Sunday, September 22, 2013 145 195 164 504								+		

		Calf Darkad	Valot Darkod	Employee			Hotal Fuant	Local/Coolal Event	1
Year	Date	Self Parked Totals	Valet Parked Totals	Employee Parking	Total	Holidays/Event	Hotel Event Banquet Covers	Local/Social Event Catering Covers	Total People
2013	Monday, September 23, 2013	137	176	190	503	Holidays/ Everit	Bariquet covers	Catching Covers	Total Feople
2013	Tuesday, September 24, 2013	136	144	204	484				
2013	Wednesday, September 25, 2013	119	175	192	486				
2013	Thursday, September 26, 2013	308	253	193	754	Quirch Food			
2013	Friday, September 27, 2013	230	443	175	848	Quirch Food			
2013	Saturday, September 28, 2013	255	380	164	799	Quirch Food			
2013	Sunday, September 29, 2013	217	308	158	683				
2013	Monday, September 30, 2013	120	210	177	507				
2013	Tuesday, October 01, 2013	102	114	195	411				
2013	Wednesday, October 02, 2013	65	225	182	472				
2013	Thursday, October 03, 2013	77	126	155	358				
2013	Friday, October 04, 2013	115	207	150	472				
2013	Saturday, October 05, 2013	151	388	138	677				
2013	Sunday, October 06, 2013 Monday, October 07, 2013	152 137	251 213	158 191	561 541				
2013	Tuesday, October 08, 2013	271	328	202	801				
2013	Wednesday, October 09, 2013	252	278	219	749				
2013	Thursday, October 10, 2013	137	217	192	546				
2013	Friday, October 11, 2013	269	225	193	687				
2013	Saturday, October 12, 2013	205	299	159	663				
2013	Sunday, October 13, 2013	156	275	139	570				
2013	Monday, October 14, 2013	84	201	173	458	Columbus Day			
2013	Tuesday, October 15, 2013	48	145	199	392				
2013	Wednesday, October 16, 2013	65	150	193	408				
2013	Thursday, October 17, 2013	87	265	193	545				
2013	Friday, October 18, 2013	113	174	188	475				
2013	Saturday, October 19, 2013	165	279	168	612				
2013	Sunday, October 20, 2013	120	268	149	537				
2013	Monday, October 21, 2013	123	250	186	559				
2013	Tuesday, October 22, 2013	152	269	209	630				
2013	Wednesday, October 23, 2013 Thursday, October 24, 2013	191 230	284 308	212 220	687 758				
2013	Friday, October 25, 2013	219	468	222	909	Show East	2,070	1,461	3,531
2013	Saturday, October 26, 2013	206	270	175	651	SHOW Last	2,070	1,401	3,031
2013	Sunday, October 27, 2013	301	226	128	655				
2013	Monday, October 28, 2013	110	153	141	404				
2013	Tuesday, October 29, 2013	83	213	153	449				
2013	Wednesday, October 30, 2013	124	183	143	450				
2013	Thursday, October 31, 2013	231	257	148	636	Halloween			
2013	Friday, November 01, 2013	407	329	171	907				
2013	Saturday, November 02, 2013	451	585	170	1,206	Yoga/Usana group	731	462	1,193
2013	Sunday, November 03, 2013	392	209	156	757				
2013	Monday, November 04, 2013	87	319	196	602				
2013	Tuesday, November 05, 2013	95	159	216	470				
2013	Wednesday, November 06, 2013 Thursday, November 07, 2013	104 103	177 201	203 214	484 518				
2013	Friday, November 08, 2013	162	285	209	656				
2013	Saturday, November 09, 2013	192	288	209	689				
2013	Sunday, November 10, 2013	135	189	174	498				
2013	Monday, November 11, 2013	100	430	189		Veterans Day			
2013	Tuesday, November 12, 2013	122	292	208	622				
2013	Wednesday, November 13, 2013	111	184	212	507				
2013	Thursday, November 14, 2013	144	172	226	542				
2013	Friday, November 15, 2013	97	196	211	504				
2013	Saturday, November 16, 2013	178	341	225	744				
2013	Sunday, November 17, 2013	124	252	170	546				
2013	Monday, November 18, 2013	144	190	184	518				
2013	Tuesday, November 19, 2013	131	263	220	614				
2013	Wednesday, November 20, 2013	210	266	222	698				
2013	Thursday, November 21, 2013	160	193	213	566				
2013	Friday, November 22, 2013 Saturday, November 23, 2013	171 113	181 243	189 205	541 561				
2013	Sunday, November 23, 2013 Sunday, November 24, 2013	163	184	192	539				
2013	Monday, November 25, 2013	97	344	167	608				
2013	Tuesday, November 26, 2013	68	142	155	365				
2013	Wednesday, November 27, 2013	96	180	141	417				
2013	Thursday, November 28, 2013	110	148	131	389	Thanksgiving			
2013	Friday, November 29, 2013	157	318	137	612	, , , , , , , , , , , , , , , , , , ,			
2013	Saturday, November 30, 2013	149	253	135	537				
2013	Sunday, December 01, 2013	125	267	118	510				
2013	Monday, December 02, 2013	47	201	156	404	-		-	
2013	Tuesday, December 03, 2013	77	168	176	421				
2013 2013	Wednesday, December 04, 2013	86	194	185	465				
	Thursday, December 05, 2013	102	221	198	521				

		Solf Darkod	Valot Parkod	Employee	1		Hotal Event	Local/Social Event	
Year	Date	Self Parked Totals	Valet Parked Totals	Employee Parking	Total	Holidays/Event	Hotel Event Banquet Covers	Local/Social Event Catering Covers	Total People
2013	Friday, December 06, 2013	178	271	211	660	Holiday37Everit	Bariquet severe	outering covers	Total Leopic
2013	Saturday, December 07, 2013	272	369	185	826				
2013	Sunday, December 08, 2013	136	155	189	480				
2013	Monday, December 09, 2013	196	114	201	511				
2013	Tuesday, December 10, 2013	133	100	207	440				
2013	Wednesday, December 11, 2013	138	107	214	459				
2013	Thursday, December 12, 2013	214	198	234	646				
2013	Friday, December 13, 2013	237	233	243	713	Inc. a dec.	4.754	072	F (27
2013	Saturday, December 14, 2013 Sunday, December 15, 2013	553 94	297 155	198 152	1,048 401	Imedex	4,654	973	5,627
2013	Monday, December 16, 2013	90	185	150	425				
2013	Tuesday, December 17, 2013	70	164	148	382				
2013	Wednesday, December 18, 2013	149	195	143	487				
2013	Thursday, December 19, 2013	170	188	135	493				
2013	Friday, December 20, 2013	159	228	149	536				
2013	Saturday, December 21, 2013	208	317	157	682				
2013	Sunday, December 22, 2013	158	252	129	539				
2013	Monday, December 23, 2013	147	253	147	547				
2013	Tuesday, December 24, 2013	164	339	157	660	Christmas Eve			
2013	Wednesday, December 25, 2013	345	381	150	876	Christmas			
2013	Thursday, December 26, 2013	181	367	177	725				
2013 2013	Friday, December 27, 2013 Saturday, December 28, 2013	167 151	381 360	182 173	730 684				
2013	Sunday, December 29, 2013	155	376	173	701				
2013	Monday, December 30, 2013	199	351	178	728				
2013	Tuesday, December 31, 2013	214	372	206	792	New Years Eve			
2014	Wednesday, January 01, 2014	137	313	169	619	New Years			
2014	Thursday, January 02, 2014	137	293	195	625				
2014	Friday, January 03, 2014	131	290	197	618				
2014	Saturday, January 04, 2014	161	252	169	582				
2014	Sunday, January 05, 2014	85	127	181	393				
2014	Monday, January 06, 2014	45	118	213	376				
2014	Tuesday, January 07, 2014	82	158	202	442				
2014	Wednesday, January 08, 2014	131	182	208	521				
2014	Thursday, January 09, 2014	186	232	225	643				
2014	Friday, January 10, 2014	147 227	212 395	221 187	580	Zara ta Thras Craun	1 200	1/72	2.001
2014 2014	Saturday, January 11, 2014 Sunday, January 12, 2014	111	247	148	809 506	Zero to Three Group	1,209	1,672	2,881
2014	Monday, January 13, 2014	163	227	186	576				
2014	Tuesday, January 14, 2014	105	243	199	547				
2014	Wednesday, January 15, 2014	153	289	217	659				
2014	Thursday, January 16, 2014	203	327	213		No records found	3,028		3,028
2014	Friday, January 17, 2014	197	373	206	776	No records found	2,028	222	2,250
2014	Saturday, January 18, 2014	150	337	210	697				
2014	Sunday, January 19, 2014	180	287	200	667				
2014	Monday, January 20, 2014	78	196	221	495	Martin Luther King Day			
2014	Tuesday, January 21, 2014	69	188	212	469				
2014	Wednesday, January 22, 2014	57	183	188	428				
2014 2014	Thursday, January 23, 2014 Friday, January 24, 2014	54 81	118 168	218	390 494				
2014	Saturday, January 25, 2014	104	176	245 242	522				
2014	Sunday, January 26, 2014	325	132	199	656				
2014	Monday, January 27, 2014	186	257	233	676				
2014	Tuesday, January 28, 2014	151	174	247	572				
2014	Wednesday, January 29, 2014	120	236	224	580				
2014	Thursday, January 30, 2014	109	242	218	569				
2014	Friday, January 31, 2014	125	276	194	595				
2014	Saturday, February 01, 2014	167	338	171	676				
2014	Sunday, February 02, 2014	134	266	139	539				
2014	Monday, February 03, 2014	103	234	187	524				
2014	Tuesday, February 04, 2014 Wednesday, February 05, 2014	55 104	250 269	230 205	535 578				
2014	Thursday, February 05, 2014	57	269	205	578				
2014	Friday, February 07, 2014	104	288	210	602				
2014	Saturday, February 08, 2014	119	323	205	647				
2014	Sunday, February 09, 2014	93	243	191	527				
2014	Monday, February 10, 2014	99	219	208	526				
2014	Tuesday, February 11, 2014	103	235	216	554				
2014	Wednesday, February 12, 2014	106	253	216	575				
2014	Thursday, February 13, 2014	260	98	226	584				
2014	Friday, February 14, 2014	127	313	211		Valentines Day			
2014	Saturday, February 15, 2014	154	510	209	873	Love & Hope	600	1,498	2,098
2014 2014	Sunday, February 16, 2014	136	305	158	599	D 11 11 5			
	Monday, February 17, 2014	105	258	195	558	President's Day			

1	Self Parked Valet Parked Employee Hotel Event Local/Social Event								
Year	Date	Totals	Totals	Parking	Total	Holidays/Event	Banquet Covers	Catering Covers	Total People
2014	Tuesday, February 18, 2014	81	199	205	485	Holidays/Everit	Buriquet oovers	outering covers	Total Leople
2014	Wednesday, February 19, 2014	85	292	203	580				
2014	Thursday, February 20, 2014	122	266	237	625				
2014	Friday, February 21, 2014	162	313	209	684				
2014	Saturday, February 22, 2014	100	259	204	563				
2014	Sunday, February 23, 2014	92 79	125	215	432 436				
2014 2014	Monday, February 24, 2014 Tuesday, February 25, 2014	86	114 141	243 236	436				
2014	Wednesday, February 26, 2014	114	227	236	577				
2014	Thursday, February 27, 2014	185	382	242	809				
2014	Friday, February 28, 2014	208	316	234	758				
2014	Saturday, March 01, 2014	212	460	219	891	No records found	460	456	916
2014	Sunday, March 02, 2014	132	335	192	659				
2014	Monday, March 03, 2014	70 70	187	214	471				
2014 2014	Tuesday, March 04, 2014 Wednesday, March 05, 2014	154	176 226	212 224	458 604				
2014	Thursday, March 06, 2014	181	268	222	671				
2014	Friday, March 07, 2014	183	367	207	757				
2014	Saturday, March 08, 2014	223	290	212	725				
2014	Sunday, March 09, 2014	182	256	183	621				
2014	Monday, March 10, 2014	142	212	225	579				
2014	Tuesday, March 11, 2014	135	202	221	558				
2014 2014	Wednesday, March 12, 2014 Thursday, March 13, 2014	149 158	236 265	210 206	595 629				
2014	Friday, March 14, 2014	175	287	200	669				
2014	Saturday, March 15, 2014	243	338	195	776				
2014	Sunday, March 16, 2014	138	279	173	590				
2014	Monday, March 17, 2014	181	210	203	594				
2014	Tuesday, March 18, 2014	204	276	218	698				
2014	Wednesday, March 19, 2014	198	275	216	689				
2014 2014	Thursday, March 20, 2014 Friday, March 21, 2014	175 195	397 395	204 211	776 801				
2014	Saturday, March 22, 2014	208	431	193	832				
2014	Sunday, March 23, 2014	252	301	173	726				
2014	Monday, March 24, 2014	150	250	191	591				
2014	Tuesday, March 25, 2014	142	260	208	610				
2014	Wednesday, March 26, 2014	191	362	220	773				
2014	Thursday, March 27, 2014	162	557	204	923	No records found	212		212
2014 2014	Friday, March 28, 2014 Saturday, March 29, 2014	153 160	381 485	196 198	730 843				
2014	Sunday, March 30, 2014	254	280	194	728				
2014	Monday, March 31, 2014	125	229	206	560				
2014	Tuesday, April 01, 2014	72	154	211	437				
2014	Wednesday, April 02, 2014	116	237	217	570				
2014	Thursday, April 03, 2014	160	292	212	664				
2014	Friday, April 04, 2014	167	486	234	887	Akerman	2,783	2,952	5,735
2014 2014	Saturday, April 05, 2014 Sunday, April 06, 2014	208 214	469 386	210 168	887 768	NOVA	486	1,439	1,925
2014	Monday, April 07, 2014	126	231	199	556				
2014	Tuesday, April 08, 2014	201	236	211	648				
2014	Wednesday, April 09, 2014	208	192	223	623				
2014	Thursday, April 10, 2014	145	223	232	600				
2014	Friday, April 11, 2014	167	275	228	670		1		
2014	Saturday, April 12, 2014	324	278	190	792		+		
2014 2014	Sunday, April 13, 2014 Monday, April 14, 2014	142 102	288 240	207 277	637 619		+		
2014	Tuesday, April 15, 2014	120	387	268	775		+		
2014	Wednesday, April 16, 2014	160	278	262	700		1		
2014	Thursday, April 17, 2014	157	355	265	777				
2014	Friday, April 18, 2014	127	318	262	707				
2014	Saturday, April 19, 2014	132	341	237	710				
2014	Sunday, April 20, 2014	234	321	228	783	Easter Sunday	1		
2014 2014	Monday, April 21, 2014 Tuesday, April 22, 2014	79 76	243 202	242 251	564 529				
2014	Wednesday, April 22, 2014	76	172	251	467				
2014	Thursday, April 24, 2014	67	132	255	454		1		
2014	Friday, April 25, 2014	70	108	261	439				
2014	Saturday, April 26, 2014	95	113	238	446				
2014	Sunday, April 27, 2014	106	137	177	420		1		
2014	Monday, April 28, 2014 Tuesday, April 29, 2014	111	166	209	486				
		92	134	209	435		1		
2014				21.4	202				
2014 2014 2014	Wednesday, April 30, 2014 Thursday, May 01, 2014	55 181	124 283	214 232	393 696				

		Solf Darkod	Valot Parkod	Employee	1		Hotal Event	Local/Social Event	ı
Year	Date	Self Parked Totals	Valet Parked Totals	Employee Parking	Total	Holidays/Event	Hotel Event Banquet Covers	Local/Social Event Catering Covers	Total People
2014	Saturday, May 03, 2014	163	284	195	642	Holidays/Everit	Buriquet oovers	outering devers	Total Leople
2014	Sunday, May 04, 2014	125	226	149	500				
2014	Monday, May 05, 2014	90	155	200	445				
2014	Tuesday, May 06, 2014	115	163	220	498				
2014	Wednesday, May 07, 2014	124	166	205	495				
2014	Thursday, May 08, 2014	156	155	185	496	0 00 0	4.044	1.110	2 224
2014 2014	Friday, May 09, 2014	266 235	377 856	211 215	854 1,306	Cooper City Prom	1,941	1,140	3,081
2014	Saturday, May 10, 2014 Sunday, May 11, 2014	256	340	158	754	Mother's Day			
2014	Monday, May 12, 2014	93	165	188	446	Wouler 3 Day			
2014	Tuesday, May 13, 2014	114	160	203	477				
2014	Wednesday, May 14, 2014	125	167	209	501				
2014	Thursday, May 15, 2014	207	211	252	670				
2014	Friday, May 16, 2014	118	199	209	526				
2014	Saturday, May 17, 2014	185	246	194	625				
2014	Sunday, May 18, 2014	261	401	192	854				
2014 2014	Monday, May 19, 2014 Tuesday, May 20, 2014	276 255	225 202	211 213	712 670				
2014	Wednesday, May 21, 2014	149	202	205	576				
2014	Thursday, May 22, 2014	102	240	185	527				
2014	Friday, May 23, 2014	184	371	190	745				
2014	Saturday, May 24, 2014	279	428	224	931				
2014	Sunday, May 25, 2014	450	445	166	1,061	No records found		-	
2014	Monday, May 26, 2014	265	399	155	819	Memorial Day			
2014	Tuesday, May 27, 2014	97	179	175	451		1		
2014	Wednesday, May 28, 2014	127	205	188	520		1		
2014 2014	Thursday, May 29, 2014 Friday, May 30, 2014	111 97	220 176	198 188	529 461				
2014	Saturday, May 31, 2014	242	593	187	1,022	Catering event			
2014	Sunday, June 01, 2014	164	813	162	1,139	GT Nexus Group	692	50	742
2014	Monday, June 02, 2014	71	153	188	412	or mondo or oup	072		712
2014	Tuesday, June 03, 2014	72	157	221	450				
2014	Wednesday, June 04, 2014	289	283	240	812				
2014	Thursday, June 05, 2014	254	272	240	766				
2014	Friday, June 06, 2014	173	269	206	648				
2014	Saturday, June 07, 2014	228	373	184	785				
2014 2014	Sunday, June 08, 2014 Monday, June 09, 2014	185 127	402 194	182 223	769 544				
2014	Tuesday, June 10, 2014	163	194	215	572				
2014	Wednesday, June 11, 2014	116	215	200	531				
2014	Thursday, June 12, 2014	132	263	218	613				
2014	Friday, June 13, 2014	150	304	228	682				
2014	Saturday, June 14, 2014	160	272	193	625				
2014	Sunday, June 15, 2014	153	201	164	518	Father's Day			
2014	Monday, June 16, 2014	111	190	184	485				
2014 2014	Tuesday, June 17, 2014 Wednesday, June 18, 2014	129 155	191 241	201 199	521 595				
2014	Thursday, June 19, 2014	165	292	211	668				
2014	Friday, June 20, 2014	297	314	204	815				
2014	Saturday, June 21, 2014	329	531	184	1,044				
2014	Sunday, June 22, 2014	205	272	170	647				
2014	Monday, June 23, 2014	119	182	191	492		1		
2014	Tuesday, June 24, 2014	159	225	205	589		1		
2014	Wednesday, June 25, 2014 Thursday, June 26, 2014	148	254	203	605				
2014 2014	Friday, June 26, 2014 Friday, June 27, 2014	148 230	251 354	189 179	588 763		+		
2014	Saturday, June 28, 2014	472	408	207	1,087	No records found	287	2,378	2,665
2014	Sunday, June 29, 2014	210	355	140	705		207	2,570	2,000
2014	Monday, June 30, 2014	103	208	146	457				
2014	Tuesday, July 01, 2014	129	256	158	543				
2014	Wednesday, July 02, 2014	132	220	161	513		1		
2014	Thursday, July 03, 2014	161	348	173	682				
2014	Friday, July 04, 2014	378	519	170	1,067	Independence Day	98		98
2014	Saturday, July 05, 2014 Sunday, July 06, 2014	288 221	558 251	167 143	1,013 615	No records found	+		
2014	Monday, July 07, 2014	112	233	143	494				
2014	Tuesday, July 08, 2014	91	151	155	397				
2014	Wednesday, July 09, 2014	109	227	165	501				
2014	Thursday, July 10, 2014	163	264	198	625				
2014	Friday, July 11, 2014	235	327	188	750				
2014	Saturday, July 12, 2014	275	420	167	862		1		
2014	Sunday, July 13, 2014	223	297	161	681		1		
2014	Monday, July 14, 2014	103	271	206	580				
2014	Tuesday, July 15, 2014	138	209	215	562				

Date	Local/Social Event S Catering Covers	
2014 Wednesday, July 16, 2014 103 247 207 557	3 Catching covers	Total People
2014		Total Feople
Priday, July 18, 2014 190 284 189 663 2014 2014 Saturday, July 19, 2014 286 355 178 819 2014 2014 Sunday, July 20, 2014 186 302 157 645 2014 Monday, July 21, 2014 129 234 179 542 2014 Tuesday, July 22, 2014 120 250 197 567 2014 Wednesday, July 23, 2014 146 248 187 581 2014 Thursday, July 24, 2014 105 240 195 540 2014 Friday, July 26, 2014 188 268 191 627 2014 Saturday, July 27, 2014 215 373 181 769 2014 Monday, July 28, 2014 122 272 183 577 2014 Tuesday, July 29, 2014 105 239 174 518 2014 Thursday, July 30, 2014 173 265 185 623 2014 2014 Thursday, July 31, 2014 307 389 206 902 2014 Friday, August 01, 2014 289 506 169 964 2014 Saturday, August 02, 2014 289 506 169 964 2014 Saturday, August 04, 2014 134 286 161 581 2014 Monday, August 05, 2014 134 286 161 581 2014 Saturday, August 05, 2014 147 269 165 581 2014 Saturday, August 06, 2014 217 314 174 705 2014 Thursday, August 06, 2014 217 314 174 705 2014 Thursday, August 07, 2014 187 480 177 844 2014 Friday, August 07, 2014 187 480 177 844 2014 Friday, August 07, 2014 187 480 177 844 2014 Friday, August 08, 2014 217 314 174 705 2014 Saturday, August 09, 2014 368 512 178 1,058 2014 Saturday, August 09, 2014 368 512 178 1,058 2014 Monday, August 09, 2014 368 512 178 1,058 2014 Monday, August 10, 2014 192 299 134 625 2014 Monday, August 10, 2014 192 299 134 625 2014 Monday, August 10, 2014 192 299 134 625 2014 Monday, August 10, 2014 192 299 134 625 2014 Monday, August 11, 2014 98 227 144 469 2014 Thursday, August 10, 2014 192 299 134 625 2014 Monday, August 11, 2014 98 227 144 469 2014 Thursday, August 113, 2014 296 186 170 652 2014 Monday, August		
2014 Saturday, July 19, 2014 286 355 178 819 2014 Sunday, July 20, 2014 186 302 157 645 2014 Monday, July 21, 2014 129 234 179 542 2014 Tuesday, July 22, 2014 120 250 197 567 2014 Wednesday, July 23, 2014 146 248 187 581 2014 Thursday, July 24, 2014 105 240 195 540 2014 Friday, July 25, 2014 132 230 200 562 2014 Saturday, July 25, 2014 132 230 200 562 2014 Saturday, July 27, 2014 215 373 181 769 2014 Monday, July 28, 2014 122 272 183 577 2014 Tuesday, July 30, 2014 173 265 185 623 2014 Thursday, July 31, 2014 307 389 206 902 2014 Friday, August 02,		
2014 Monday, July 21, 2014 129 234 179 542 2014 Tuesday, July 22, 2014 120 250 197 567 2014 Wednesday, July 23, 2014 146 248 187 581 2014 Thursday, July 24, 2014 105 240 195 540 2014 Friday, July 25, 2014 132 230 200 562 2014 Saturday, July 27, 2014 168 268 191 627 2014 Sunday, July 27, 2014 215 373 181 769 2014 Monday, July 28, 2014 122 272 183 577 2014 Tuesday, July 30, 2014 105 239 174 518 2014 Tuesday, July 30, 2014 173 265 185 623 2014 Thursday, August 01, 2014 307 389 206 902 2014 Friday, August 02, 2014 289 506 169 964 2014 Saturday, August		
2014 Tuesday, July 22, 2014 120 250 197 567 2014 Wednesday, July 23, 2014 146 248 187 581 2014 Thursday, July 24, 2014 105 240 195 540 2014 Friday, July 25, 2014 132 230 200 562 2014 Saturday, July 26, 2014 168 268 191 627 2014 Sunday, July 27, 2014 215 373 181 769 2014 Monday, July 28, 2014 122 272 183 577 2014 Tuesday, July 30, 2014 173 265 185 623 2014 Wednesday, July 31, 2014 307 389 206 902 2014 Friday, August 01, 2014 581 556 199 1,336 Dwayne Wade 2,6 2014 Saturday, August 02, 2014 289 506 169 964 964 2014 Saturday, August 05, 2014 134 286 161		
2014 Wednesday, July 23, 2014 146 248 187 581 2014 Thursday, July 24, 2014 105 240 195 540 2014 Friday, July 25, 2014 132 230 200 562 2014 Saturday, July 26, 2014 168 268 191 627 2014 Sunday, July 27, 2014 215 373 181 769 2014 Monday, July 28, 2014 122 272 183 577 2014 Tuesday, July 29, 2014 105 239 174 518 2014 Wednesday, July 30, 2014 173 265 185 623 2014 Thursday, July 31, 2014 307 389 206 902 2014 Friday, August 01, 2014 581 556 199 1,336 Dwayne Wade 2,6 2014 Saturday, August 02, 2014 289 506 169 964 2014 Saturday, August 03, 2014 200 297 151 648		.
2014 Thursday, July 24, 2014 105 240 195 540 2014 Friday, July 25, 2014 132 230 200 562 2014 Saturday, July 26, 2014 168 268 191 627 2014 Sunday, July 27, 2014 215 373 181 769 2014 Monday, July 28, 2014 122 272 183 577 2014 Tuesday, July 29, 2014 105 239 174 518 2014 Wednesday, July 30, 2014 173 265 185 623 2014 Thursday, July 31, 2014 307 389 206 902 2014 Friday, August 01, 2014 581 556 199 1,336 Dwayne Wade 2,6 2014 Saturday, August 02, 2014 289 506 169 964 2014 Sunday, August 03, 2014 200 297 151 648 2014 Monday, August 04, 2014 134 286 161 581 2014 Tuesday, August 05, 2014 147 269 165 581 2014 Tuesday, August 06, 2014 217 314 174 705 2014 Thursday, August 06, 2014 217 314 174 705 2014 Thursday, August 07, 2014 187 480 177 844 2014 Friday, August 09, 2014 368 512 178 1,058 2014 Saturday, August 09, 2014 368 512 178 1,058 2014 Sunday, August 10, 2014 192 299 134 625 2014 Monday, August 11, 2014 98 227 144 469 2014 Tuesday, August 11, 2014 98 227 144 469 2014 Tuesday, August 12, 2014 100 210 146 456 2014 Wednesday, August 12, 2014 100 210 146 456 2014 Wednesday, August 12, 2014 587 225 203 1,015 2014 Thursday, August 12, 2014 587 225 203 1,015 2014 Friday, August 13, 2014 296 186 170 652 2014 Thursday, August 14, 2014 587 225 203 1,015 2014 Friday, August 15, 2014 384 462 209 1,055 2014 Saturday, August 15, 2014 387 379 198 964 2014 Saturday, August 16, 2014 387 379 198 964 2014 Saturday, August 16, 2014 387 379 198 964 2014 Saturday, August 16, 2014 387 379 198 964 2014 Saturday, August 16, 2014 387 379 198 964 2014 Saturday, August 16, 2014 387 379 198 964 2014 Saturday, August 16, 2014		.
2014		
2014		-
2014 Sunday, July 27, 2014 215 373 181 769 2014 Monday, July 28, 2014 122 272 183 577 2014 Tuesday, July 39, 2014 105 239 174 518 2014 Wednesday, July 30, 2014 173 265 185 623 2014 Thursday, July 31, 2014 307 389 206 902 2014 Friday, August 01, 2014 581 556 199 1,336 Dwayne Wade 2,6 2014 Saturday, August 02, 2014 289 506 169 964 964 2014 Sunday, August 03, 2014 200 297 151 648 648 2014 Monday, August 04, 2014 134 286 161 581 581 2014 Tuesday, August 05, 2014 147 269 165 581 581 2014 Tuesday, August 06, 2014 217 314 174 705 2014 Thursday, August 07, 2014		
2014 Monday, July 28, 2014 122 272 183 577 2014 Tuesday, July 29, 2014 105 239 174 518 2014 Wednesday, July 30, 2014 173 265 185 623 2014 Thursday, July 31, 2014 307 389 206 902 2014 Friday, August 01, 2014 581 556 199 1,336 Dwayne Wade 2,6 2014 Saturday, August 02, 2014 289 506 169 964 2014 Sunday, August 03, 2014 200 297 151 648 2014 Monday, August 04, 2014 134 286 161 581 2014 Tuesday, August 05, 2014 147 269 165 581 2014 Tuesday, August 06, 2014 217 314 174 705 2014 Thursday, August 08, 2014 299 331 190 820 2014 Friday, August 09, 2014 368 512 178 1,058		
2014 Wednesday, July 30, 2014 173 265 185 623 2014 Thursday, July 31, 2014 307 389 206 902 2014 Friday, August 01, 2014 581 556 199 1,336 Dwayne Wade 2,6 2014 Saturday, August 02, 2014 289 506 169 964 2014 Sunday, August 03, 2014 200 297 151 648 2014 Monday, August 04, 2014 134 286 161 581 2014 Tuesday, August 05, 2014 147 269 165 581 2014 Wednesday, August 06, 2014 217 314 174 705 2014 Thursday, August 07, 2014 187 480 177 844 2014 Friday, August 08, 2014 299 331 190 820 2014 Saturday, August 10, 2014 192 299 134 625 2014 Sunday, August 11, 2014 98 227 144 469		
2014 Thursday, July 31, 2014 307 389 206 902 2014 Friday, August 01, 2014 581 556 199 1,336 Dwayne Wade 2,6 2014 Saturday, August 02, 2014 289 506 169 964 2014 Sunday, August 03, 2014 200 297 151 648 2014 Monday, August 04, 2014 134 286 161 581 2014 Tuesday, August 05, 2014 147 269 165 581 2014 Wednesday, August 06, 2014 217 314 174 705 2014 Thursday, August 07, 2014 187 480 177 844 2014 Friday, August 08, 2014 299 331 190 820 2014 Saturday, August 09, 2014 368 512 178 1,058 2014 Sunday, August 10, 2014 192 299 134 625 2014 Monday, August 11, 2014 98 227 144 469		
2014 Friday, August 01, 2014 581 556 199 1,336 Dwayne Wade 2,6 2014 Saturday, August 02, 2014 289 506 169 964 2014 Sunday, August 03, 2014 200 297 151 648 2014 Monday, August 04, 2014 134 286 161 581 2014 Tuesday, August 05, 2014 147 269 165 581 2014 Wednesday, August 06, 2014 217 314 174 705 2014 Thursday, August 07, 2014 187 480 177 844 2014 Friday, August 08, 2014 299 331 190 820 2014 Friday, August 09, 2014 368 512 178 1,058 2014 Sunday, August 10, 2014 192 299 134 625 2014 Monday, August 11, 2014 98 227 144 469 2014 Tuesday, August 13, 2014 296 186 170 652		
2014 Saturday, August 02, 2014 289 506 169 964 2014 Sunday, August 03, 2014 200 297 151 648 2014 Monday, August 04, 2014 134 286 161 581 2014 Tuesday, August 05, 2014 147 269 165 581 2014 Wednesday, August 06, 2014 217 314 174 705 2014 Thursday, August 07, 2014 187 480 177 844 2014 Friday, August 08, 2014 299 331 190 820 2014 Saturday, August 09, 2014 368 512 178 1,058 2014 Sunday, August 10, 2014 192 299 134 625 2014 Monday, August 11, 2014 98 227 144 469 2014 Tuesday, August 13, 2014 296 186 170 652 2014 Wednesday, August 13, 2014 296 186 170 652 2014		
2014 Sunday, August 03, 2014 200 297 151 648 2014 Monday, August 04, 2014 134 286 161 581 2014 Tuesday, August 05, 2014 147 269 165 581 2014 Wednesday, August 06, 2014 217 314 174 705 2014 Thursday, August 07, 2014 187 480 177 844 2014 Friday, August 08, 2014 299 331 190 820 2014 Saturday, August 09, 2014 368 512 178 1,058 2014 Sunday, August 10, 2014 192 299 134 625 2014 Monday, August 11, 2014 98 227 144 469 2014 Tuesday, August 12, 2014 100 210 146 456 2014 Wednesday, August 13, 2014 296 186 170 652 2014 Thursday, August 14, 2014 587 225 203 1,015 2014	7 20	2,677
2014 Monday, August 04, 2014 134 286 161 581 2014 Tuesday, August 05, 2014 147 269 165 581 2014 Wednesday, August 06, 2014 217 314 174 705 2014 Thursday, August 07, 2014 187 480 177 844 2014 Friday, August 08, 2014 299 331 190 820 2014 Saturday, August 09, 2014 368 512 178 1,058 2014 Sunday, August 10, 2014 192 299 134 625 2014 Monday, August 11, 2014 98 227 144 469 2014 Tuesday, August 12, 2014 100 210 146 456 2014 Wednesday, August 13, 2014 296 186 170 652 2014 Thursday, August 14, 2014 587 225 203 1,015 2014 Friday, August 15, 2014 384 462 209 1,055 2014		
2014 Tuesday, August 05, 2014 147 269 165 581 2014 Wednesday, August 06, 2014 217 314 174 705 2014 Thursday, August 07, 2014 187 480 177 844 2014 Friday, August 08, 2014 299 331 190 820 2014 Saturday, August 09, 2014 368 512 178 1,058 2014 Sunday, August 10, 2014 192 299 134 625 2014 Monday, August 11, 2014 98 227 144 469 2014 Tuesday, August 12, 2014 100 210 146 456 2014 Wednesday, August 13, 2014 296 186 170 652 2014 Thursday, August 14, 2014 587 225 203 1,015 2014 Friday, August 15, 2014 384 462 209 1,055 2014 Saturday, August 16, 2014 387 379 198 964		
2014 Wednesday, August 06, 2014 217 314 174 705 2014 Thursday, August 07, 2014 187 480 177 844 2014 Friday, August 08, 2014 299 331 190 820 2014 Saturday, August 09, 2014 368 512 178 1,058 2014 Sunday, August 10, 2014 192 299 134 625 2014 Monday, August 11, 2014 98 227 144 469 2014 Tuesday, August 12, 2014 100 210 146 456 2014 Wednesday, August 13, 2014 296 186 170 652 2014 Thursday, August 14, 2014 587 225 203 1,015 2014 Friday, August 15, 2014 384 462 209 1,055 2014 Saturday, August 16, 2014 387 379 198 964		
2014 Thursday, August 07, 2014 187 480 177 844 2014 Friday, August 08, 2014 299 331 190 820 2014 Saturday, August 09, 2014 368 512 178 1,058 2014 Sunday, August 10, 2014 192 299 134 625 2014 Monday, August 11, 2014 98 227 144 469 2014 Tuesday, August 12, 2014 100 210 146 456 2014 Wednesday, August 13, 2014 296 186 170 652 2014 Thursday, August 14, 2014 587 225 203 1,015 2014 Friday, August 15, 2014 384 462 209 1,055 2014 Saturday, August 16, 2014 387 379 198 964	1	
2014 Friday, August 08, 2014 299 331 190 820 2014 Saturday, August 09, 2014 368 512 178 1,058 2014 Sunday, August 10, 2014 192 299 134 625 2014 Monday, August 11, 2014 98 227 144 469 2014 Tuesday, August 12, 2014 100 210 146 456 2014 Wednesday, August 13, 2014 296 186 170 652 2014 Thursday, August 14, 2014 587 225 203 1,015 2014 Friday, August 15, 2014 384 462 209 1,055 2014 Saturday, August 16, 2014 387 379 198 964		
2014 Sunday, August 10, 2014 192 299 134 625 2014 Monday, August 11, 2014 98 227 144 469 2014 Tuesday, August 12, 2014 100 210 146 456 2014 Wednesday, August 13, 2014 296 186 170 652 2014 Thursday, August 14, 2014 587 225 203 1,015 2014 Friday, August 15, 2014 384 462 209 1,055 2014 Saturday, August 16, 2014 387 379 198 964		
2014 Monday, August 11, 2014 98 227 144 469 2014 Tuesday, August 12, 2014 100 210 146 456 2014 Wednesday, August 13, 2014 296 186 170 652 2014 Thursday, August 14, 2014 587 225 203 1,015 2014 Friday, August 15, 2014 384 462 209 1,055 2014 Saturday, August 16, 2014 387 379 198 964		<u> </u>
2014 Tuesday, August 12, 2014 100 210 146 456 2014 Wednesday, August 13, 2014 296 186 170 652 2014 Thursday, August 14, 2014 587 225 203 1,015 2014 Friday, August 15, 2014 384 462 209 1,055 2014 Saturday, August 16, 2014 387 379 198 964		
2014 Wednesday, August 13, 2014 296 186 170 652 2014 Thursday, August 14, 2014 587 225 203 1,015 2014 Friday, August 15, 2014 384 462 209 1,055 2014 Saturday, August 16, 2014 387 379 198 964		
2014 Thursday, August 14, 2014 587 225 203 1,015 2014 Friday, August 15, 2014 384 462 209 1,055 2014 Saturday, August 16, 2014 387 379 198 964		
2014 Friday, August 15, 2014 384 462 209 1,055 2014 Saturday, August 16, 2014 387 379 198 964		
2014 Saturday, August 16, 2014 387 379 198 964		
2014 Sunday, August 17, 2014 171 301 156 628		
2014 Monday, August 18, 2014 88 172 185 445		
2014 Tuesday, August 19, 2014 92 176 211 479		
2014 Wednesday, August 20, 2014 121 237 214 572 2014 Thursday, August 21, 2014 105 253 200 558		-
2014 Thursday, August 21, 2014 105 253 200 558 2014 Friday, August 22, 2014 96 264 200 560		
2014 Saturday, August 23, 2014 117 251 200 568		
2014 Sunday, August 24, 2014 98 169 191 458		
2014 Monday, August 25, 2014 79 163 186 428		
2014 Tuesday, August 26, 2014 78 159 201 438		
2014 Wednesday, August 27, 2014 106 151 202 459		.
2014 Thursday, August 28, 2014 135 230 189 554		.
2014 Friday, August 29, 2014 182 403 171 756 2014 Saturday, August 30, 2014 312 485 187 984		<u> </u>
2014 Sunday, August 31, 2014 293 457 157 907		
2014 Monday, September 01, 2014 193 301 147 641 Labor Day		
2014 Tuesday, September 02, 2014 106 209 160 475		1
2014 Wednesday, September 03, 2014 115 210 163 488		
2014 Thursday, September 04, 2014 202 249 157 608		<u> </u>
2014 Friday, September 05, 2014 223 233 157 613	1	
2014 Saturday, September 06, 2014 148 278 162 588 2014 Sunday, September 07, 2014 149 201 154 504	+	<u> </u>
2014 Sunday, September 07, 2014 149 201 154 504 201 2014 Monday, September 08, 2014 104 183 188 475	1	
2014 Tuesday, September 09, 2014 100 207 194 501	1	
2014 Wednesday, September 10, 2014 122 143 192 457		
2014 Thursday, September 11, 2014 139 189 192 520		
2014 Friday, September 12, 2014 109 186 163 458		<u> </u>
2014 Saturday, September 13, 2014 151 211 140 502	+	<u> </u>
2014 Sunday, September 14, 2014 103 137 116 356 2014 Monday, September 15, 2014 38 89 131 258	+	<u> </u>
2014 Norday, September 15, 2014 38 89 131 238 2014 Tuesday, September 16, 2014 43 110 158 311	1	
2014 Wednesday, September 17, 2014 100 199 192 491		
2014 Thursday, September 18, 2014 115 215 206 536		
2014 Friday, September 19, 2014 159 303 188 650	<u> </u>	
2014 Saturday, September 20, 2014 200 378 178 756		
2014 Sunday, September 21, 2014 130 269 141 540		
2014 Monday, September 22, 2014 89 188 158 435		
2014 Tuesday, September 23, 2014 76 158 165 399 2014 Wednesday, September 24, 2014 56 159 175 390	1	<u> </u>
2014 Wednesday, September 24, 2014 56 159 175 390 2014 Thursday, September 25, 2014 62 241 175 478	+	
2014 Friday, September 26, 2014 144 319 169 632		
2014 Saturday, September 27, 2014 163 303 156 622	i i	

		Solf Darkod	Valot Parkod	Employee	1		Hotal Event	Local/Social Event	
Year	Date	Self Parked Totals	Valet Parked Totals	Employee Parking	Total	Holidays/Event	Hotel Event Banquet Covers	Local/Social Event Catering Covers	Total People
2014	Sunday, September 28, 2014	171	196	132	499	riolidays/ Everit	Banquet covers	Catering Covers	Total Feople
2014	Monday, September 29, 2014	147	173	189	509				
2014	Tuesday, September 30, 2014	107	148	201	456				
2014	Wednesday, October 01, 2014	48	83	191	322				
2014	Thursday, October 02, 2014	50	61	163	274				
2014	Friday, October 03, 2014	90	124	136	350				
2014	Saturday, October 04, 2014	140	175	122	437				
2014	Sunday, October 05, 2014	94	146	121	361				
2014	Monday, October 06, 2014	222	249	156	627	N. 411 . 5			
2014	Tuesday, October 07, 2014	320 64	311	190	821	Mike Ferry Mike Ferry			
2014	Wednesday, October 08, 2014 Thursday, October 09, 2014	83	585 538	203 210	852 831	Mike Ferry			
2014	Friday, October 10, 2014	115	683	184	982	C/O Day fro Mike	2,575	120	2,695
2014	Saturday, October 11, 2014	242	383	143	768	or o buy no wince	2,070	120	2,070
2014	Sunday, October 12, 2014	202	286	146	634				
2014	Monday, October 13, 2014	103	152	175	430	Columbus Day			
2014	Tuesday, October 14, 2014	77	111	182	370				
2014	Wednesday, October 15, 2014	86	140	191	417				
2014	Thursday, October 16, 2014	79	142	199	420				
2014	Friday, October 17, 2014	134	191	195	520				
2014	Saturday, October 18, 2014 Sunday, October 19, 2014	169 142	216 160	168 176	553 478		+		
2014	Monday, October 19, 2014	56	128	200	384				
2014	Tuesday, October 21, 2014	92	144	200	443				
2014	Wednesday, October 22, 2014	108	95	202	405				
2014	Thursday, October 23, 2014	90	158	191	439				
2014	Friday, October 24, 2014	122	333	213	668				
2014	Saturday, October 25, 2014	127	517	170	814				
2014	Sunday, October 26, 2014	112	208	157	477				
2014	Monday, October 27, 2014	125	218	198	541				
2014	Tuesday, October 28, 2014	139	204	213 203	556 599				
2014	Wednesday, October 29, 2014 Thursday, October 30, 2014	153 65	243 201	203	494				
2014	Friday, October 31, 2014	29	220	200	449	Halloween			
2014	Saturday, November 01, 2014	33	232	185	450	nanoween			
2014	Sunday, November 02, 2014	23	205	138	366				
2014	Monday, November 03, 2014	37	138	183	358				
2014	Tuesday, November 04, 2014	76	175	213	464				
2014	Wednesday, November 05, 2014	102	175	207	484				
2014	Thursday, November 06, 2014	118	325	226	669				
2014	Friday, November 07, 2014	63	193	213	469				
2014	Saturday, November 08, 2014 Sunday, November 09, 2014	58 35	237 162	184 116	479 313				
2014	Monday, November 10, 2014	29	135	166	330				
2014	Tuesday, November 11, 2014	43	155	170	368	Veterans Day			
2014	Wednesday, November 12, 2014	68	241	187	496				
2014	Thursday, November 13, 2014	120	277	189	586				
2014	Friday, November 14, 2014	341	458	188	987	Yoga Journal	1,739	292	2,031
2014	Saturday, November 15, 2014	365	325	158	848				
2014	Sunday, November 16, 2014	339	317	127	783				
2014	Monday, November 17, 2014	69	186	172	427		1		
2014 2014	Tuesday, November 18, 2014 Wednesday, November 19, 2014	11 7	192 217	206 226	409 450		+		
2014	Thursday, November 19, 2014	43	217	226	486		+		
2014	Friday, November 21, 2014	70	149	201	420				
2014	Saturday, November 22, 2014	46	156	125	327				
2014	Sunday, November 23, 2014	36	131	116	283				
2014	Monday, November 24, 2014	24	27	146	197				
2014	Tuesday, November 25, 2014	16	35	150	201				
2014	Wednesday, November 26, 2014	28	202	143	373		1		
2014	Thursday, November 27, 2014	47	213	313	573	Thanksgiving Day	1		
2014	Friday, November 28, 2014 Saturday, November 29, 2014	- 6	251 323	293 132	544 461		+		
2014	Sunday, November 29, 2014 Sunday, November 30, 2014	- 6	153	103	256		+		
2014	Monday, December 01, 2014	39	157	238	434				
2014	Tuesday, December 02, 2014	26	190	283	499				
2014	Wednesday, December 03, 2014	48	196	256	500				
2014	Thursday, December 04, 2014	43	250	272	565				
2014	Friday, December 05, 2014	484	242	191	917	<u> </u>			
2014	Saturday, December 06, 2014	195	458	223	876				
2014	Sunday, December 07, 2014	77	118	103	298		1		
2014	Monday, December 08, 2014	120	143	118	381		1		
2014	Tuesday, December 09, 2014 Wednesday, December 10, 2014	104 115	110 119	162 153	376 387		+		
2014	vveuriesuay, December 10, 2014	115	119	153	38/		1		

		Calf Darkad	Valot Darkod	Employee	1		Hotal Event	Local/Social Event	1
Year	Date	Self Parked Totals	Valet Parked Totals	Employee Parking	Total	Holidays/Event	Hotel Event Banquet Covers	Local/Social Event Catering Covers	Total People
2014	Thursday, December 11, 2014	371	151	144	666	Holidays/ Everit	Banquet covers	Catching Covers	Total reopie
2014	Friday, December 12, 2014	511	286	157	954				
2014	Saturday, December 13, 2014	410	845	162	1,417	Zero to Three Group	50	5,180	5,230
2014	Sunday, December 14, 2014	156	160	79	395	,			
2014	Monday, December 15, 2014	22	154	130	306				
2014	Tuesday, December 16, 2014	105	104	142	351				
2014	Wednesday, December 17, 2014	126	133	85	344				
2014	Thursday, December 18, 2014	265	126	130	521				
2014	Friday, December 19, 2014	178	99	98	375				
2014	Saturday, December 20, 2014	409	305	145	859				
2014 2014	Sunday, December 21, 2014 Monday, December 22, 2014	128 145	161 147	90 112	379 404				
2014	Tuesday, December 23, 2014	143	151	115	414				
2014	Wednesday, December 24, 2014	116	192	119	427	Christmas Eve			
2014	Thursday, December 25, 2014	170	269	108	547	Christmas			
2014	Friday, December 26, 2014	119	297	128	544				
2014	Saturday, December 27, 2014	204	383	150	737				
2014	Sunday, December 28, 2014	209	358	134	701				
2014	Monday, December 29, 2014	394	346	179	919				
2014	Tuesday, December 30, 2014	330	333	222	885	N V 5	1		
2014	Wednesday, December 31, 2014	381	350	207	938	New Years Eve	1		
2015	Thursday, January 01, 2015	129	367	169	665	New Years	1		
2015 2015	Friday, January 02, 2015 Saturday, January 03, 2015	116 197	270 224	171 140	557 561		+		
2015	Sunday, January 04, 2015	209	188	99	496		+		
2015	Monday, January 05, 2015	172	148	158	478		+		
2015	Tuesday, January 06, 2015	150	183	189	522		+		
2015	Wednesday, January 07, 2015	296	251	193	740				
2015	Thursday, January 08, 2015	338	286	226	850				
2015	Friday, January 09, 2015	379	322	208	909				
2015	Saturday, January 10, 2015	226	179	151	556				
2015	Sunday, January 11, 2015	163	101	111	375				
2015	Monday, January 12, 2015	247	153	209	609				
2015	Tuesday, January 13, 2015	133	166	217	516				
2015	Wednesday, January 14, 2015	114	162	218	494	A	2 (00	077	4.57/
2015 2015	Thursday, January 15, 2015 Friday, January 16, 2015	345 74	515 260	233 236	1,093 570	American Icon	3,699	877	4,576
2015	Saturday, January 17, 2015	82	296	150	528				
2015	Sunday, January 18, 2015	103	255	148	506				
2015	Monday, January 19, 2015	96	298	215	609	Martin Luther King Day			
2015	Tuesday, January 20, 2015	123	216	243	582	··· ···· · · · · · · · · · · · · · ·			
2015	Wednesday, January 21, 2015	160	189	242	591				
2015	Thursday, January 22, 2015	223	212	242	677				
2015	Friday, January 23, 2015	169	213	222	604				
2015	Saturday, January 24, 2015	144	178	161	483				
2015	Sunday, January 25, 2015	145	370	180	695				0.015
2015	Monday, January 26, 2015	294	460	270	1,024	Index	8,215		8,215
2015 2015	Tuesday, January 27, 2015 Wednesday, January 28, 2015	392 456	395 372	327 210	1,114		7,969 2,644		7,969 2,644
2015	Thursday, January 29, 2015	346	474	210		ISET/Florida	2,383		2,383
2015	Friday, January 30, 2015	315	332	159		ISET/Florida	2,505		2,000
2015	Saturday, January 31, 2015	321	381	179		ISET/Florida			
2015	Sunday, February 01, 2015	276	345	120	740				
2015	Monday, February 02, 2015	258	352	207	817				
2015	Tuesday, February 03, 2015	266	366	215	847				
2015	Wednesday, February 04, 2015	275	338	233	847				
2015	Thursday, February 05, 2015	173	346	211	730		1		
2015	Friday, February 06, 2015	170	201	234	605		+		
2015 2015	Saturday, February 07, 2015 Sunday, February 08, 2015	156 127	165 164	166 143	487 434		+		
2015	Monday, February 09, 2015	234	225	209	668		+		
2015	Tuesday, February 10, 2015	243	209	237	689		+		
2015	Wednesday, February 11, 2015	179	262	198	639		1		
2015	Thursday, February 12, 2015	161	533	208	902				
2015	Friday, February 13, 2015	195	648	219	1,062				
2015	Saturday, February 14, 2015	200	667	147	1,014	Valentines Day			
2015	Sunday, February 15, 2015		386	134	761				
2015	Monday, February 16, 2015	253	369	201		President's Day			
2015	Tuesday, February 17, 2015	259	347	197	803				
2015	Wednesday, February 18, 2015	219	311	219	749				
2015	Thursday, February 19, 2015	216	320	207	743		1		
2015	Friday, February 20, 2015 Saturday, February 21, 2015	210 220	347 344	198 109	755 673		+		
2015	Sunday, February 21, 2015		220	174	558		+		
2013	ounday, rebildally 22, 2015	104	220	1/4	550				

Park Date Totals Totals Parking Total Holidays/Event Banquet Covers	Local/Social Event Catering Covers	Total People 3,463
2015 Monday, February 23, 2015 158 220 246 624	J	
2015 Tuesday, February 24, 2015 155 189 240 584	2,070	3,463
2015 Thursday, February 25, 2015 194 207 244 645 1,333 1,333 1,333 1,334 1,334 1,335	2,070	3,463
Diff	2,070	3,463
2015 Saturday, March 01, 2015 217 250 230 697 230 240 221 241		
2015 Sunday, March 01, 2015 217 250 220 697		
2015 Monday, March 02, 2015 157 201 269 622		
2015 Tuesday, March 03, 2015 196 194 254 648		
2015 Wednesday, March 04, 2015 228 243 218 689		
2015		
2015		
2015 Sunday, March 08, 2015 239 247 106 592		
2015 Monday, March 09, 2015 424 723 259 1,406 FSR & Memorial		
2015 Tuesday, March 10, 2015 335 545 205 1,085 Wizo		
2015 Wednesday, March 11, 2015 226 316 202 745		
2015		
2015		
2015 Sunday, March 15, 2015 393 318 390 1,101 Anti-Money 4,733		
2015 Monday, March 16, 2015 559 432 473 1,463 Anti-Money 4,733 2015 Tuesday, March 17, 2015 541 342 460 1,344 Anti-Money 4,432 2015 Wednesday, March 18, 2015 368 273 255 896 2015 Thursday, March 19, 2015 163 230 356 749 2015 Friday, March 20, 2015 126 216 486 828 2015 Saturday, March 21, 2015 185 234 440 859 2015 Sunday, March 22, 2015 229 217 430 876 2015 Monday, March 23, 2015 113 212 541 866 2015 Tuesday, March 24, 2015 177 353 484 1,014 No records found 2015 Tuesday, March 24, 2015 196 266 484 946 2015 Thursday, March 27, 2015 197 243 471 831 2015 Thursday, March 28, 2015 117 243 471 831 2015 Friday, March 28, 2015 285 399 357 1,041 2015 Saturday, March 28, 2015 285 399 357 1,041 2015 Sunday, March 29, 2015 257 277 356 890 2015 Sunday, March 30, 2015 177 288 450 915 2015 Tuesday, March 30, 2015 177 288 450 915 2015 Tuesday, March 30, 2015 177 288 450 915 2015 Tuesday, March 31, 2015 130 273 472 875 2015 Tuesday, April 02, 2015 275 402 417 1,094 2015 Tuesday, April 03, 2015 324 416 409 1,149 2015 Sunday, April 04, 2015 377 466 353 1,196 2015 Sunday, April 04, 2015 377 466 353 1,196 2015 Tuesday, April 06, 2015 298 377 382 1,057 2015 Tuesday, April 07, 2015 293 382 387 1,062 2015 Tuesday, April 08, 2015 376 550 435 1,361 Tuesday, April 09, 2015 288 362 444 1,094 2015 Tuesday, April 09, 2015 288 362 444 1,094 2015 Tuesday, April 09, 2015 288 362 444 1,094 2015 Tuesday, April 09, 2015 288 362 444 1,094 2015 Tuesday, April 09, 2015 288 362 444 1,094 2015 Sunday, April 10, 2015 288 362 444 1,094 2015 Sunday, April 10, 2015 288 362 444 1,094 2015 Su		
2015 Tuesday, March 17, 2015 541 342 460 1,344 Anti-Money 4,432		
2015 Wednesday, March 18, 2015 368 273 255 896 2015 Thursday, March 19, 2015 163 230 356 749 2015 Friday, March 20, 2015 126 216 486 828 2015 Saturday, March 21, 2015 185 234 440 859 2015 Sunday, March 22, 2015 229 217 430 876 2015 Monday, March 23, 2015 113 212 541 866 2015 Tuesday, March 24, 2015 177 353 484 1,014 No records found 2015 Wednesday, March 25, 2015 196 266 484 946 2015 Thursday, March 25, 2015 197 363 484 1,014 No records found 2015 Thursday, March 25, 2015 196 266 484 946 2015 Thursday, March 28, 2015 285 399 357 1,041 2015 Saturday, March 29, 2015 285 399 357	-	4,733
2015 Thursday, March 19, 2015 163 230 356 749 2015 Friday, March 20, 2015 126 216 486 828 2015 Saturday, March 21, 2015 185 234 440 859 2015 Sunday, March 22, 2015 229 217 430 876 2015 Monday, March 23, 2015 113 212 541 866 2015 Tuesday, March 24, 2015 177 353 484 1,014 No records found 2015 Wednesday, March 25, 2015 196 266 484 946 2015 Thursday, March 26, 2015 117 243 471 831 2015 Thursday, March 26, 2015 117 243 471 831 2015 Friday, March 27, 2015 347 380 456 1,183 Publix 2015 Saturday, March 29, 2015 285 399 357 1,041 39 2015 Sunday, March 30, 2015 257 277 356 <td></td> <td>4,432</td>		4,432
2015 Friday, March 20, 2015 126 216 486 828 2015 Saturday, March 21, 2015 185 234 440 859 2015 Sunday, March 22, 2015 229 217 430 876 2015 Monday, March 23, 2015 113 212 541 866 2015 Tuesday, March 24, 2015 177 353 484 1,014 No records found 2015 Wednesday, March 25, 2015 196 266 484 946 2015 Thursday, March 26, 2015 117 243 471 831 2015 Friday, March 27, 2015 347 380 456 1,183 Publix 2015 Friday, March 28, 2015 285 399 357 1,041 2015 Saturday, March 29, 2015 257 277 356 890 2015 Monday, March 31, 2015 130 273 472 875 2015 Tuesday, March 31, 2015 250 350 444 1,044 <td></td> <td></td>		
2015 Saturday, March 21, 2015 185 234 440 859 2015 Sunday, March 22, 2015 229 217 430 876 2015 Monday, March 23, 2015 113 212 541 866 2015 Tuesday, March 24, 2015 177 353 484 1,014 No records found 2015 Wednesday, March 25, 2015 196 266 484 946 2015 Thursday, March 26, 2015 117 243 471 831 2015 Friday, March 27, 2015 347 380 456 1,183 Publix 2015 Friday, March 28, 2015 285 399 357 1,041 2015 Saturday, March 29, 2015 257 277 356 890 2015 Sunday, March 30, 2015 177 288 450 915 2015 Wednesday, April 01, 2015 250 350 444 1,044 2015 Tuesday, April 02, 2015 275 402 417 1,0		
2015 Monday, March 23, 2015 113 212 541 866 2015 Tuesday, March 24, 2015 177 353 484 1,014 No records found 2015 Wednesday, March 25, 2015 196 266 484 946 2015 Thursday, March 26, 2015 117 243 471 831 2015 Friday, March 26, 2015 347 380 456 1,183 Publix 2015 Saturday, March 28, 2015 285 399 357 1,041 2015 Saturday, March 29, 2015 257 277 356 890 2015 Sunday, March 30, 2015 177 288 450 915 2015 Monday, March 31, 2015 130 273 472 875 2015 Tuesday, April 01, 2015 250 350 444 1,044 2015 Thursday, April 02, 2015 275 402 417 1,094 2015 Friday, April 04, 2015 377 466 353 1,		
2015 Tuesday, March 24, 2015 177 353 484 1,014 No records found 2015 Wednesday, March 25, 2015 196 266 484 946 2015 Thursday, March 26, 2015 117 243 471 831 2015 Friday, March 27, 2015 347 380 456 1,183 Publix 2015 Saturday, March 28, 2015 285 399 357 1,041 2015 Sunday, March 29, 2015 257 277 356 890 2015 Monday, March 30, 2015 177 288 450 915 2015 Monday, March 31, 2015 130 273 472 875 2015 Tuesday, March 31, 2015 130 273 472 875 2015 Wednesday, April 01, 2015 250 350 444 1,044 2015 Thursday, April 02, 2015 275 402 417 1,094 2015 Saturday, April 04, 2015 377 466 353 <td< td=""><td></td><td></td></td<>		
2015 Wednesday, March 25, 2015 196 266 484 946 2015 Thursday, March 26, 2015 117 243 471 831 2015 Friday, March 27, 2015 347 380 456 1,183 Publix 2015 Saturday, March 28, 2015 285 399 357 1,041 2015 Sunday, March 29, 2015 257 277 356 890 2015 Monday, March 30, 2015 177 288 450 915 2015 Tuesday, March 31, 2015 130 273 472 875 2015 Tuesday, March 31, 2015 130 273 472 875 2015 Wednesday, April 01, 2015 250 350 444 1,044 2015 Thursday, April 02, 2015 275 402 417 1,094 2015 Friday, April 03, 2015 324 416 409 1,149 2015 Saturday, April 04, 2015 377 466 353 1,196		
2015 Thursday, March 26, 2015 117 243 471 831 2015 Friday, March 27, 2015 347 380 456 1,183 Publix 2015 Saturday, March 28, 2015 285 399 357 1,041 2015 Sunday, March 29, 2015 257 277 356 890 2015 Monday, March 30, 2015 177 288 450 915 2015 Tuesday, March 31, 2015 130 273 472 875 2015 Wednesday, April 01, 2015 250 350 444 1,044 2015 Thursday, April 02, 2015 275 402 417 1,094 2015 Thursday, April 03, 2015 324 416 409 1,149 2015 Saturday, April 04, 2015 377 466 353 1,96 2015 Saturday, April 05, 2015 360 406 314 1,080 Easter Sunday 2015 Monday, April 06, 2015 298 377 382 <td< td=""><td></td><td></td></td<>		
2015 Friday, March 27, 2015 347 380 456 1,183 Publix 2015 Saturday, March 28, 2015 285 399 357 1,041 2015 Sunday, March 29, 2015 257 277 356 890 2015 Monday, March 30, 2015 177 288 450 915 2015 Tuesday, March 31, 2015 130 273 472 875 2015 Wednesday, April 01, 2015 250 350 444 1,044 2015 Thursday, April 02, 2015 275 402 417 1,094 2015 Thursday, April 03, 2015 324 416 409 1,149 2015 Friday, April 04, 2015 377 466 353 1,196 2015 Saturday, April 05, 2015 360 406 314 1,080 Easter Sunday 2015 Monday, April 06, 2015 298 377 382 1,057 2015 Tuesday, April 07, 2015 293 382 387 <td< td=""><td></td><td><u> </u></td></td<>		<u> </u>
2015 Saturday, March 28, 2015 285 399 357 1,041 2015 Sunday, March 29, 2015 257 277 356 890 2015 Monday, March 30, 2015 177 288 450 915 2015 Tuesday, March 31, 2015 130 273 472 875 2015 Wednesday, April 02, 2015 250 350 444 1,044 2015 Thursday, April 02, 2015 275 402 417 1,094 2015 Friday, April 03, 2015 324 416 409 1,149 2015 Friday, April 04, 2015 377 466 353 1,196 2015 Saturday, April 05, 2015 360 406 314 1,080 Easter Sunday 2015 Monday, April 06, 2015 298 377 382 1,057 2015 Tuesday, April 07, 2015 293 382 387 1,062 2015 Tuesday, April 08, 2015 376 550 435 1,361 F		
2015 Sunday, March 29, 2015 257 277 356 890 2015 Monday, March 30, 2015 177 288 450 915 2015 Tuesday, March 31, 2015 130 273 472 875 2015 Wednesday, April 01, 2015 250 350 444 1,044 2015 Thursday, April 02, 2015 275 402 417 1,094 2015 Friday, April 03, 2015 324 416 409 1,149 2015 Saturday, April 04, 2015 377 466 353 1,196 2015 Sunday, April 05, 2015 360 406 314 1,080 Easter Sunday 2015 Sunday, April 06, 2015 298 377 382 1,057 2015 Tuesday, April 07, 2015 293 382 387 1,062 2015 Tuesday, April 08, 2015 376 550 435 1,361 FRLA Gala 108 2015 Thursday, April 09, 2015 262 448 <		
2015 Tuesday, March 31, 2015 130 273 472 875 2015 Wednesday, April 01, 2015 250 350 444 1,044 2015 Thursday, April 02, 2015 275 402 417 1,094 2015 Friday, April 03, 2015 324 416 409 1,149 2015 Saturday, April 04, 2015 377 466 353 1,196 2015 Sunday, April 05, 2015 360 406 314 1,080 Easter Sunday 2015 Monday, April 06, 2015 298 377 382 1,057 2015 Tuesday, April 07, 2015 293 382 387 1,062 2015 Wednesday, April 08, 2015 376 550 435 1,361 FRLA Gala 108 2015 Thursday, April 09, 2015 262 448 439 1,149 2015 Friday, April 10, 2015 288 362 444 1,094 2015 Saturday, April 11, 2015 285 360		
2015 Wednesday, April 01, 2015 250 350 444 1,044 2015 Thursday, April 02, 2015 275 402 417 1,094 2015 Friday, April 03, 2015 324 416 409 1,149 2015 Saturday, April 04, 2015 377 466 353 1,196 2015 Sunday, April 05, 2015 360 406 314 1,080 Easter Sunday 2015 Monday, April 06, 2015 298 377 382 1,057 2015 Tuesday, April 07, 2015 293 382 387 1,062 2015 Wednesday, April 08, 2015 376 550 435 1,361 FRLA Gala 108 2015 Thursday, April 09, 2015 262 448 439 1,149 2015 Friday, April 10, 2015 288 362 444 1,094 2015 Friday, April 11, 2015 285 360 359 1,004 2015 Sunday, April 12, 2015 306 271		
2015 Thursday, April 02, 2015 275 402 417 1,094 2015 Friday, April 03, 2015 324 416 409 1,149 2015 Saturday, April 04, 2015 377 466 353 1,196 2015 Sunday, April 05, 2015 360 406 314 1,080 Easter Sunday 2015 Monday, April 06, 2015 298 377 382 1,057 2015 Tuesday, April 07, 2015 293 382 387 1,062 2015 Wednesday, April 08, 2015 376 550 435 1,361 FRLA Gala 108 2015 Thursday, April 09, 2015 262 448 439 1,149 2015 Friday, April 10, 2015 288 362 444 1,094 2015 Saturday, April 11, 2015 285 360 359 1,004 2015 Sunday, April 12, 2015 306 271 360 937 2015 Monday, April 13, 2015 234 177		
2015 Friday, April 03, 2015 324 416 409 1,149 2015 Saturday, April 04, 2015 377 466 353 1,196 2015 Sunday, April 05, 2015 360 406 314 1,080 Easter Sunday 2015 Monday, April 06, 2015 298 377 382 1,057 2015 Tuesday, April 07, 2015 293 382 387 1,062 2015 Wednesday, April 08, 2015 376 550 435 1,361 FRLA Gala 108 2015 Thursday, April 09, 2015 262 448 439 1,149 2015 Friday, April 10, 2015 288 362 444 1,094 2015 Saturday, April 11, 2015 285 360 359 1,004 2015 Sunday, April 12, 2015 306 271 360 937 2015 Monday, April 13, 2015 234 177 421 832		
2015 Saturday, April 04, 2015 377 466 353 1,196 2015 Sunday, April 05, 2015 360 406 314 1,080 Easter Sunday 2015 Monday, April 06, 2015 298 377 382 1,057 2015 Tuesday, April 07, 2015 293 382 387 1,062 2015 Wednesday, April 08, 2015 376 550 435 1,361 FRLA Gala 108 2015 Thursday, April 09, 2015 262 448 439 1,149 2015 Friday, April 10, 2015 288 362 444 1,094 2015 Saturday, April 11, 2015 285 360 359 1,004 2015 Sunday, April 12, 2015 306 271 360 937 2015 Monday, April 13, 2015 234 177 421 832		<u> </u>
2015 Sunday, April 05, 2015 360 406 314 1,080 Easter Sunday 2015 Monday, April 06, 2015 298 377 382 1,057 2015 Tuesday, April 07, 2015 293 382 387 1,062 2015 Wednesday, April 08, 2015 376 550 435 1,361 FRLA Gala 108 2015 Thursday, April 09, 2015 262 448 439 1,149 2015 Friday, April 10, 2015 288 362 444 1,094 2015 Saturday, April 11, 2015 285 360 359 1,004 2015 Sunday, April 12, 2015 306 271 360 937 2015 Monday, April 13, 2015 234 177 421 832		
2015 Monday, April 06, 2015 298 377 382 1,057 2015 Tuesday, April 07, 2015 293 382 387 1,062 2015 Wednesday, April 08, 2015 376 550 435 1,361 FRLA Gala 108 2015 Thursday, April 09, 2015 262 448 439 1,149 2015 Friday, April 10, 2015 288 362 444 1,094 2015 Saturday, April 11, 2015 285 360 359 1,004 2015 Sunday, April 12, 2015 306 271 360 937 2015 Monday, April 13, 2015 234 177 421 832		t
2015 Wednesday, April 08, 2015 376 550 435 1,361 FRLA Gala 108 2015 Thursday, April 09, 2015 262 448 439 1,149 2015 Friday, April 10, 2015 288 362 444 1,094 2015 Saturday, April 11, 2015 285 360 359 1,004 2015 Sunday, April 12, 2015 306 271 360 937 2015 Monday, April 13, 2015 234 177 421 832		
2015 Thursday, April 09, 2015 262 448 439 1,149 2015 Friday, April 10, 2015 288 362 444 1,094 2015 Saturday, April 11, 2015 285 360 359 1,004 2015 Sunday, April 12, 2015 306 271 360 937 2015 Monday, April 13, 2015 234 177 421 832		
2015 Friday, April 10, 2015 288 362 444 1,094 2015 Saturday, April 11, 2015 285 360 359 1,004 2015 Sunday, April 12, 2015 306 271 360 937 2015 Monday, April 13, 2015 234 177 421 832	511	619
2015 Saturday, April 11, 2015 285 360 359 1,004 2015 Sunday, April 12, 2015 306 271 360 937 2015 Monday, April 13, 2015 234 177 421 832		
2015 Sunday, April 12, 2015 306 271 360 937 2015 Monday, April 13, 2015 234 177 421 832		
2015 Monday, April 13, 2015 234 177 421 832	·	
2015 Tuesday, April 14, 2015 257 188 465 910		
2015 Wednesday, April 15, 2015 264 180 472 916		
2015 Thursday, April 16, 2015 282 188 444 914		
2015 Friday, April 17, 2015 335 182 349 866		
2015 Saturday, April 18, 2015 360 332 360 1,052 2015 Sunday, April 19, 2015 236 156 421 813		
2015 Sdriday, April 19, 2015 236 136 421 813 2015 Monday, April 20, 2015 99 124 466 689		
2015 Tuesday, April 21, 2015 62 104 472 638	·	
2015 Wednesday, April 22, 2015 86 106 444 636		
2015 Thursday, April 23, 2015 109 118 395 622		
2015 Friday, April 24, 2015 175 293 222 690		
2015 Saturday, April 25, 2015 273 395 189 857	-	<u> </u>
2015 Sunday, April 26, 2015 302 273 169 744 2015 Monday, April 27, 2015 343 334 276 953		
2015 Monday, April 27, 2015 343 334 276 953 2015 Tuesday, April 28, 2015 659 428 277 1,364 PCIAA 3,091	30	3,121
2015 Wednesday, April 29, 2015 598 434 399 1,431 PCIAA 4,199	12	4,211
2015 Thursday, April 30, 2015 207 243 453 903	<u></u> _	.,
2015 Friday, May 01, 2015 423 323 332 1,078		
2015 Saturday, May 02, 2015 591 812 335 1,738 Segadores & Legacy 2,107	1,618	3,725
2015 Sunday, May 03, 2015 374 317 425 1,116 NISH		
2015 Monday, May 04, 2015 234 187 489 910		<u> </u>
2015 Tuesday, May 05, 2015 190 161 468 819 2015 Wednesday, May 06, 2015 184 144 439 767		
2015 Wednesday, May 06, 2015 164 144 439 767 2015 Thursday, May 07, 2015 434 534 392 1,360		<u></u>

		Self Parked	Valet Parked	Employee			Hotel Event	Local/Social Event	
Year	Date	Totals	Totals	Parking	Total	Holidays/Event	Banquet Covers	Catering Covers	Total People
2015	Friday, May 08, 2015	326	499	292	1,117	-			
2015	Saturday, May 09, 2015	578	740	318	1,636	Anti-Aging Alrea	2,770		2,770
2015	Sunday, May 10, 2015	374	406	464		Mother's Day			
2015	Monday, May 11, 2015	157	136	436	729				
2015	Tuesday, May 12, 2015	167 222	147	459 457	773 967				
2015	Wednesday, May 13, 2015 Thursday, May 14, 2015	203	288 160	457	810				
2015	Friday, May 15, 2015	195	176	344	715				
2015	Saturday, May 16, 2015	202	192	321	715				
2015	Sunday, May 17, 2015	146	123	328	597				
2015	Monday, May 18, 2015	108	90	318	516				
2015	Tuesday, May 19, 2015	100	109	382	591				
2015	Wednesday, May 20, 2015	142	153	419	714				
2015	Thursday, May 21, 2015	233	155	461	849				
2015	Friday, May 22, 2015	338	295	409	1,042				
2015	Saturday, May 23, 2015	427	592	386	1,405	11-11-1 0 \\\1-11	1 100	(00	1 700
2015 2015	Sunday, May 24, 2015 Monday, May 25, 2015	538 298	541 265	470 540	1,549 1,103	Hoilday & Weddings Memorial Day	1,100	600	1,700
2015	Tuesday, May 26, 2015	175	134	509	818	iviemoriai Day			
2015	Wednesday, May 27, 2015	276	275	545	1,096				
2015	Thursday, May 28, 2015	324	331	529	1,184				
2015	Friday, May 29, 2015	354	325	459	1,138				
2015	Saturday, May 30, 2015	399	336	371	1,106				
2015	Sunday, May 31, 2015	223	210	313	746				
2015	Monday, June 01, 2015	81	95	320	496				
2015	Tuesday, June 02, 2015	91	98	398	587				
2015	Wednesday, June 03, 2015	85	103	467	655				
2015	Thursday, June 04, 2015	173	220	498	891				
2015 2015	Friday, June 05, 2015 Saturday, June 06, 2015	218 355	340 466	390 235	948 1,056				
2015	Saturday, June 06, 2015 Sunday, June 07, 2015	240	266	302	808				
2015	Monday, June 08, 2015	133	204	278	615				
2015	Tuesday, June 09, 2015	121	184	275	580				
2015	Wednesday, June 10, 2015	122	158	302	582				
2015	Thursday, June 11, 2015	122	185	298	605				
2015	Friday, June 12, 2015	263	376	220	859				
2015	Saturday, June 13, 2015	545	749	278	1,572	Florida Gov	830	1,365	2,195
2015	Sunday, June 14, 2015	668	466	396	1,530	Florida Gov	1,030	1,030	2,060
2015	Monday, June 15, 2015	366	417	298	1,081	Florida Gov	0.11/	00	0.470
2015	Tuesday, June 16, 2015	663	286	484	1,433	Florida Gov	3,146	32	3,178
2015	Wednesday, June 17, 2015 Thursday, June 18, 2015	265 123	148 161	467 434	880 718				
2015	Friday, June 19, 2015	205	355	355	915				
2015	Saturday, June 20, 2015	263	386	374	1,023				
2015	Sunday, June 21, 2015	153	200	233	586	Father's Day			
2015	Monday, June 22, 2015	281	163	440	884	,			
2015	Tuesday, June 23, 2015	347	178	480		Oracle Development	1,311		1,311
2015	Wednesday, June 24, 2015		164	343		Oracle Development	1,311		1,311
2015	Thursday, June 25, 2015	291	260	355	906				
2015	Friday, June 26, 2015	341	477	301	1,119				
2015 2015	Saturday, June 27, 2015 Sunday, June 28, 2015	272 147	551 292	286 380	1,109 819		+		
2015	Monday, June 29, 2015	226	292	449	959				
2015	Tuesday, June 30, 2015	257	337	453	1,047				
2015	Wednesday, July 01, 2015	194	212	451	857				
2015	Thursday, July 02, 2015	220	282	352	854				
2015	Friday, July 03, 2015	347	488	316	1,151	American Dance	145		145
2015	Saturday, July 04, 2015	489	465	213	1,167	Independence Day			
2015	Sunday, July 05, 2015	312	252	413	977				
2015	Monday, July 06, 2015	251	187	426	864		1		
2015	Tuesday, July 07, 2015	241	195	374	810				
2015	Wednesday, July 08, 2015	264	210	233	707		-		
2015 2015	Thursday, July 09, 2015 Friday, July 10, 2015	270 307	222 315	440 480	932	American Dance	153		153
2015	Saturday, July 10, 2015	339	444	343	1,102	American Dance	479	88	567
2015	Sunday, July 12, 2015	205	230	355	790	Iouri Dalloc	717	00	307
2015	Monday, July 13, 2015	136	150	301	587				
2015	Tuesday, July 14, 2015	116	142	286	544				
2015	Wednesday, July 15, 2015	131	126	380	637				
2015	Thursday, July 16, 2015	162	183	374	719				
2015	Friday, July 17, 2015	244	351	233	828				
2015	Saturday, July 18, 2015	285	384	440	1,109	Traci Lynn Group	2,506		2,506
2015	Sunday, July 19, 2015	242	235	480	957				